

Hotel Booking Data Visualisation

Reset

hotel

All

country

All

reservation_status_date

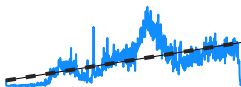
10/17/2014

9/14/2020

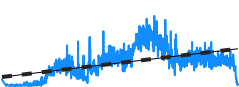
\$14.79M

Sum of Revenue

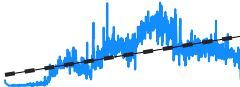
104.44
Average of adr



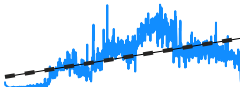
367.94K
Total Nights



25.80%
Average of Discount

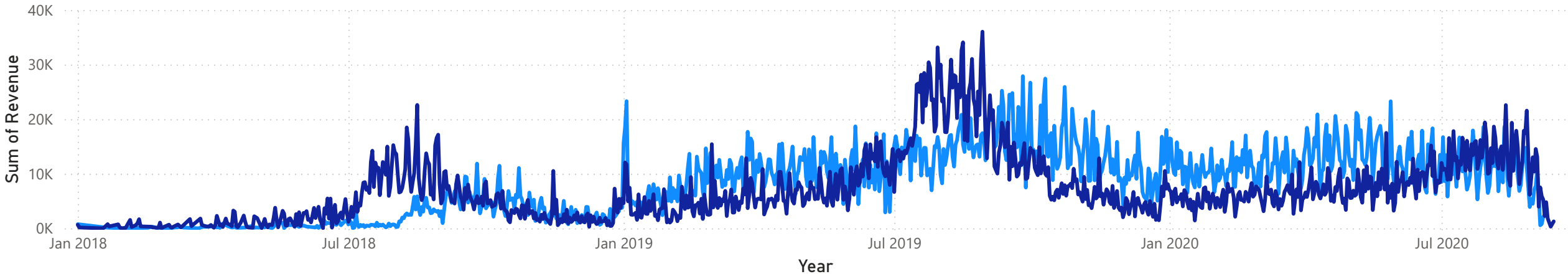


8.69K
Car Spaces



Sum of Revenue by Year, Quarter, Month, Day and hotel

hotel City Hotel Resort Hotel



Year	Sum of Revenue	Sum of required_car_parking_spaces	Park Percentage
2018	1,779,068.70	1,283.00	2.49%
2019	7,931,346.61	5,161.00	2.50%
2020	5,081,802.98	2,248.00	2.05%
Total	14,792,218.30	8,692.00	2.36%

Sum of Revenue by hotel

