


LADIES OF LUX




# PROJECT 01

All the best




# WHAT WE'LL BUILD



## MULTIPLE COMPONENTS IN REACT

### **NB:**

- You should be creative enough
- Research and learn how to add styles to your page
- Use VCS and submit your work



Edit `src/App.js` and save to reload.

[Learn React](#)

# SETUP

a)

Set up a react App using CRA

---

RENDER

---

# Render an App Component

b)

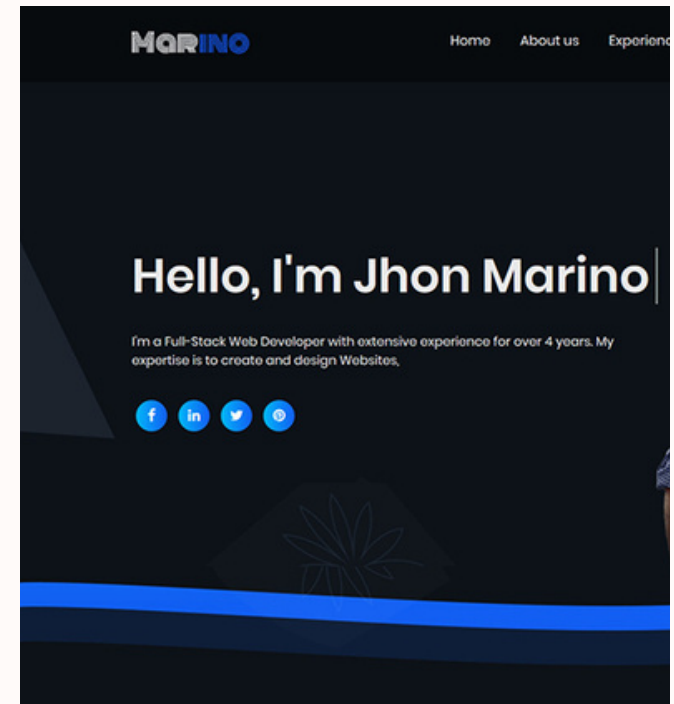
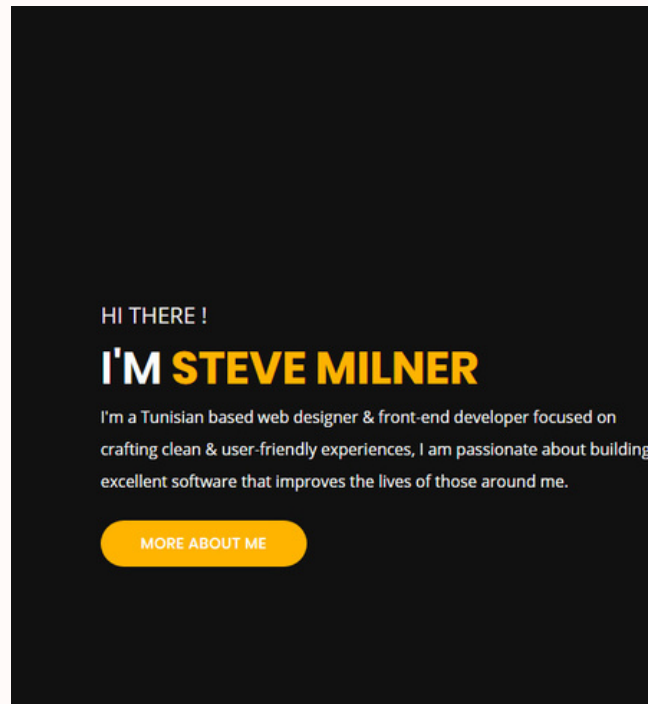
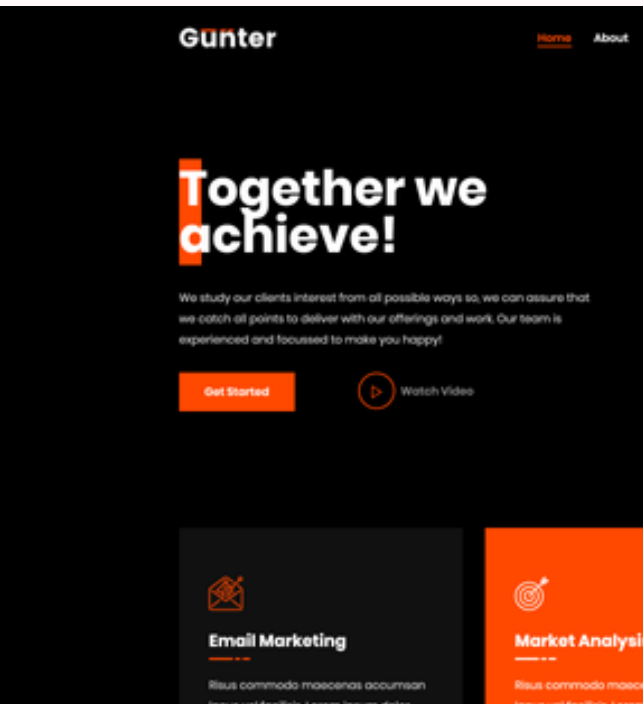


# INSIDE APP COMPONENT RENDER

## 1. PORTFOLIO COMPONENT


- Should be a functional component
- Should include an image


```
App.js
1  import React from 'react';
2  import logo from './logo.svg';
3  import './App.css';
4
5  function App() {
6    return (
7      <div className="App">
8        <header className="App-header">
9          <img src={logo} className="App-logo" alt="logo" />
10         <p>
11           Edit <code>src/App.js</code> to change this page
12         </p>
13         <a
14           className="App-link"
15           href="https://reactjs.org/"
16           target="_blank"
17           rel="noopener noreferrer"
18         >
19           Learn React
20         </a>
21       </div>
22     );
23   }
24
25   export default App;
```



- A paragraph with blurb about yourself around 20 words
- The blog component should include your goals and aspiration list
- You should be able to add to the list and delete from the list


## 2:BLOG COMPONENT





## 3. CONTACT COMPONENT

# ASSIGNMENT 2



Write a technical blog any topic




POPULARITY

---

**DEADLINE**

3RD JANUARY 2021



GRACIAS

**HAPPY HOLIDAYS**  
**ENJOY!**