

England tour of India, 2025

Next

ODI

T20

Total Matches
in series

8

Total Runs
Scored

3,284

England

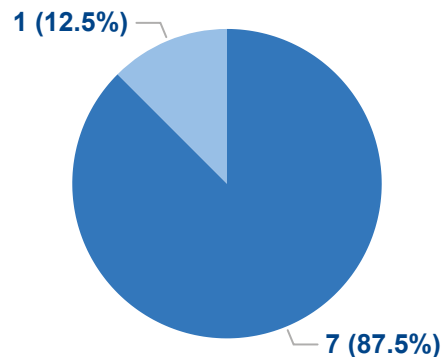
India

Total Wickets
Taken

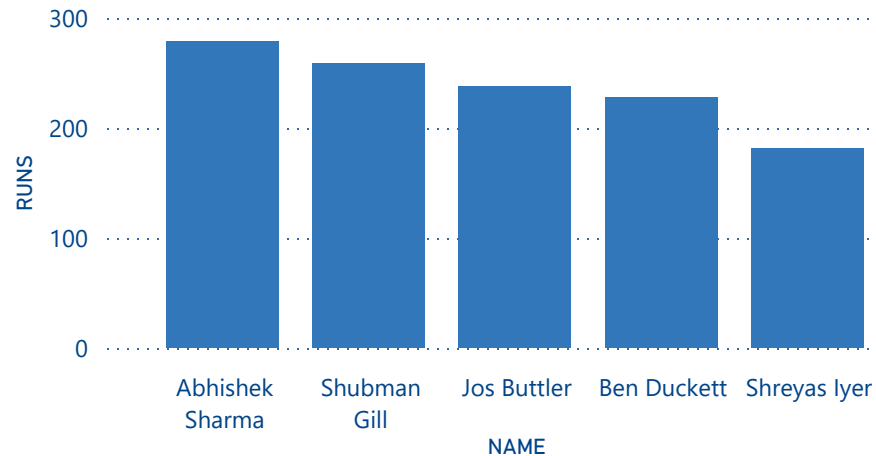
138

Win - Loss Distribution

Winning Team ● India ● England

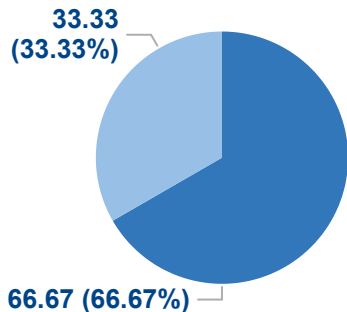


Top 5 Run Scorers

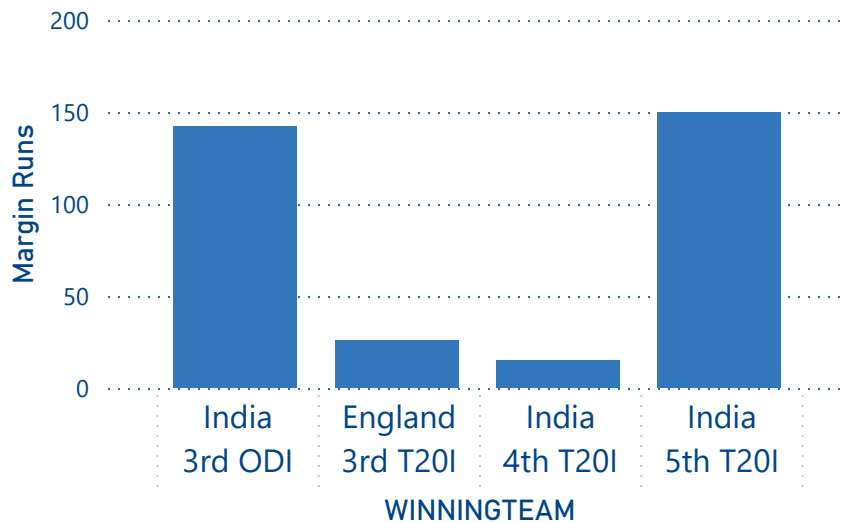


Toss Decsion Impact

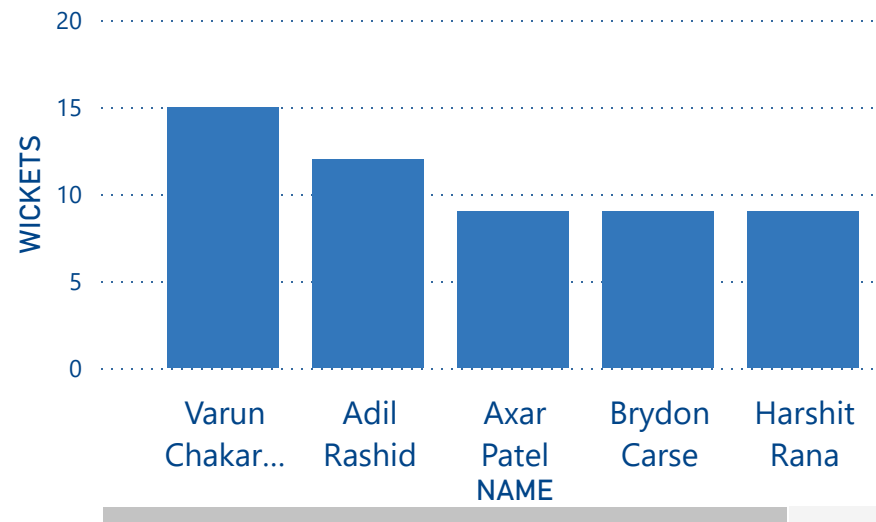
● WinPercentage ● LossPercentage



Win Margin Analysis by Runs



Top 5 Wicket Takers



Previous

England tour of India, 2025

Next

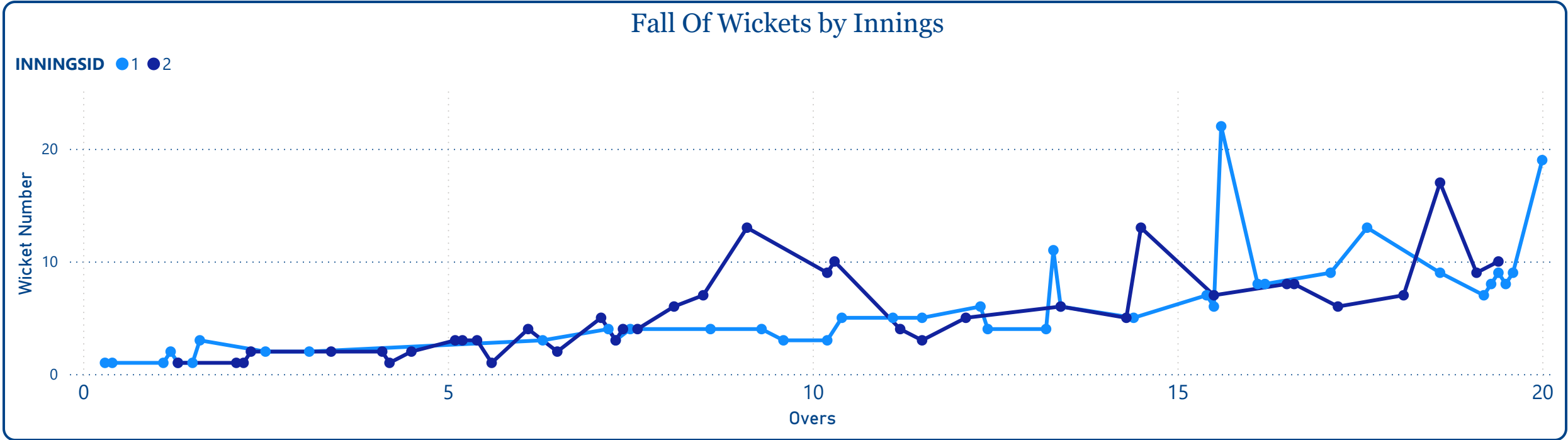
Most Runs
Abhishek Sharma - 135

Most Boundary
Abhishek Sharma - 20

T20

Most Wicket
Varun Chakravarthi - 5

Best Eco
**Hardik Pandya, Abhishek Sharma
- 3.00**



- ^

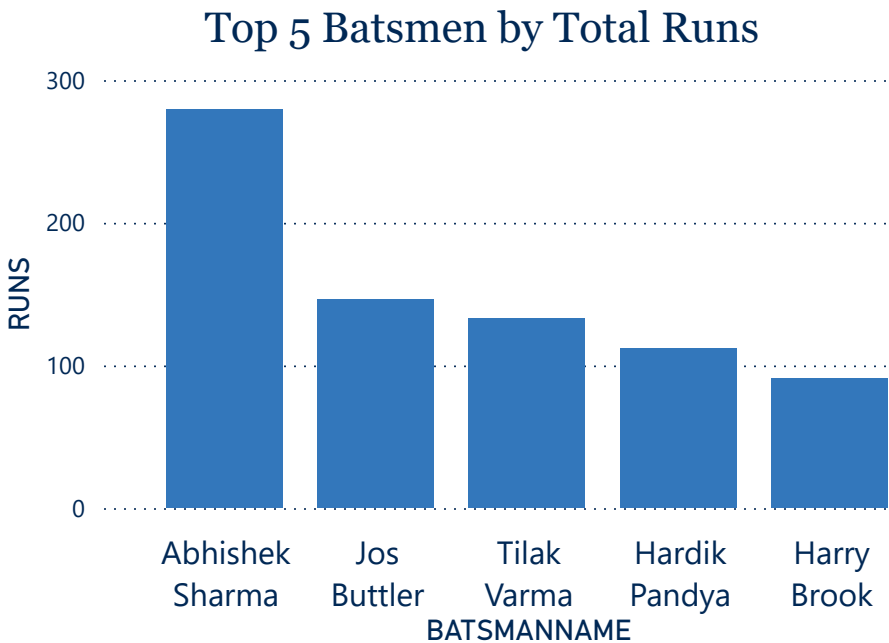
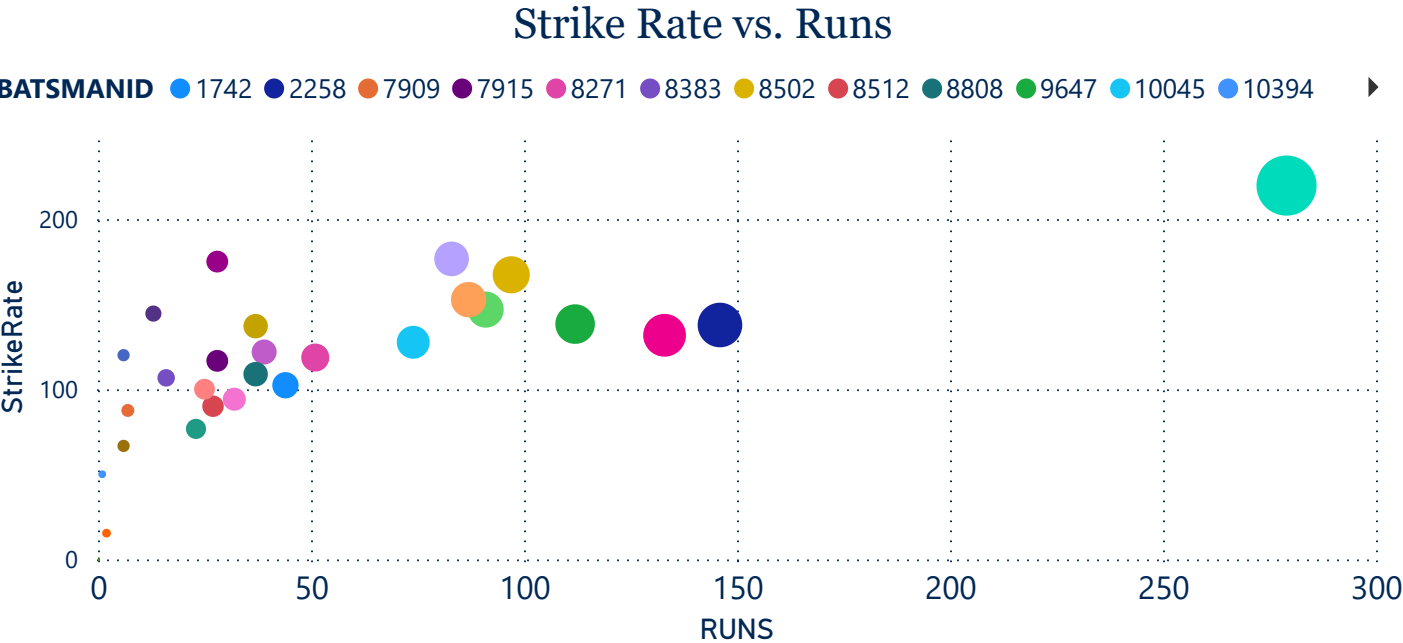
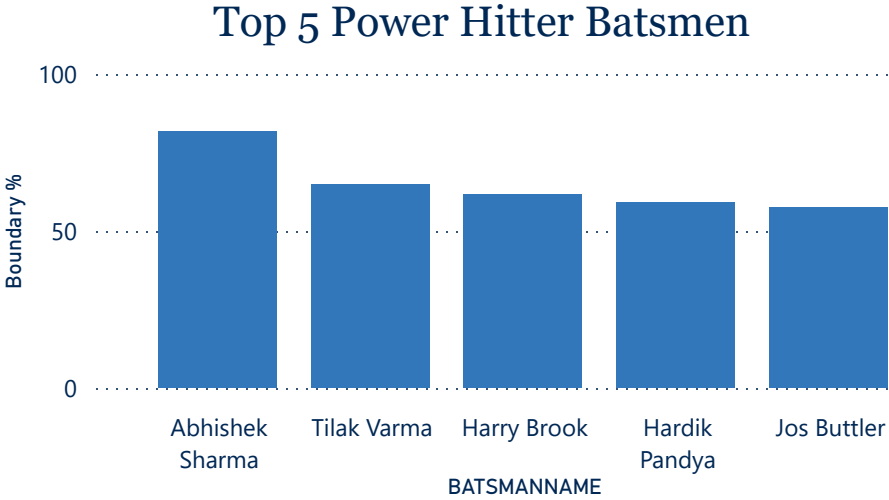
○

ODI
- 1st ODI
- 2nd ODI
- 3rd ODI
- ^

●

T20
- 1st T20I
- 2nd T20I
- 3rd T20I
- 4th T20I


Top 5 Partnership		
Partnership Name	Runs	Balls
Tilak Varma & Abhishek Sharma	199.00	86.00
Buttler & Duckett	113.00	74.00
Samson & Abhishek Sharma	105.00	67.00
Philip Salt & Duckett	98.00	65.00
Hardik Pandya & Shivam Dube	87.00	45.00



ODI


T20

Hardik Pandya



Hardik Pandya

India



Total Runs

148

145.10

AverageStrikeRate

24.67

BattingAverage

18.50

Average Runs Per Match

62.16

Boundary %

12.75

Average Balls Faced

Runs

1st ODI	1st T20I	2nd ODI	2nd T20I	3rd ODI	3rd T20I	4th T20I	5th T20I
9	3	10	7	17	40	53	9

Ball Faced

1st ODI	1st T20I	2nd ODI	2nd T20I	3rd ODI	3rd T20I	4th T20I	5th T20I
6.00	4.00	6.00	6.00	9.00	35.00	30.00	6.00

Batting Strike Rate

1st ODI	1st T20I	2nd ODI	2nd T20I	3rd ODI	3rd T20I	4th T20I	5th T20I
150.00	75.00	166.67	116.67	188.89	114.29	176.67	150.00

Boundary %

1st ODI	1st T20I	2nd ODI	2nd T20I	3rd ODI	3rd T20I	4th T20I	5th T20I
66.67	0.00	80.00	57.14	70.59	40.00	75.47	66.67

ODI

T20

Hardik Pandya

▼

Hardik Pandya

India

🏏

Total Wickets

8

32.00

Overs

1.00

Maidens

243.00

Runsconceded

7.59

EconomyRate

30.38

BowlerAvg

Overs

1st ODI

1st T20I

2nd ODI

2nd T20I

3rd ODI

3rd T20I

4th T20I

5th T20I

BowlerAvg

7.00

4.00

7.00

2.00

5.00

4.00

1.00

2.00

Wickets

1st ODI

1st T20I

2nd ODI

2nd T20I

3rd ODI

3rd T20I

4th T20I

5th T20I

0.00

2.00

1.00

1.00

2.00

2.00

0.00

0.00

Runs Conceded

1st ODI

1st T20I

2nd ODI

2nd T20I

3rd ODI

3rd T20I

4th T20I

5th T20I

37.00

42.00

53.00

6.00

38.00

33.00

11.00

23.00

Economy

1st ODI

1st T20I

2nd ODI

2nd T20I

3rd ODI

3rd T20I

4th T20I

5th T20I

5.29

10.50

7.57

3.00

7.60

8.25

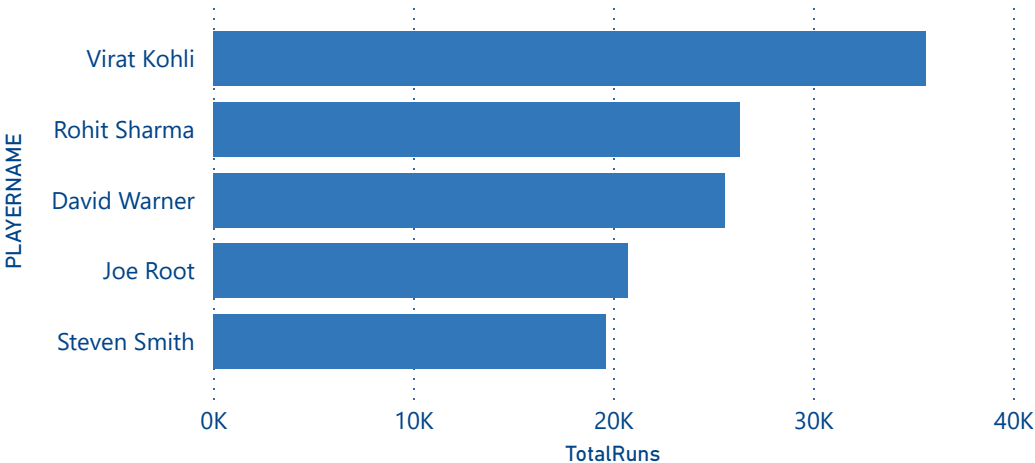
11.00

11.50

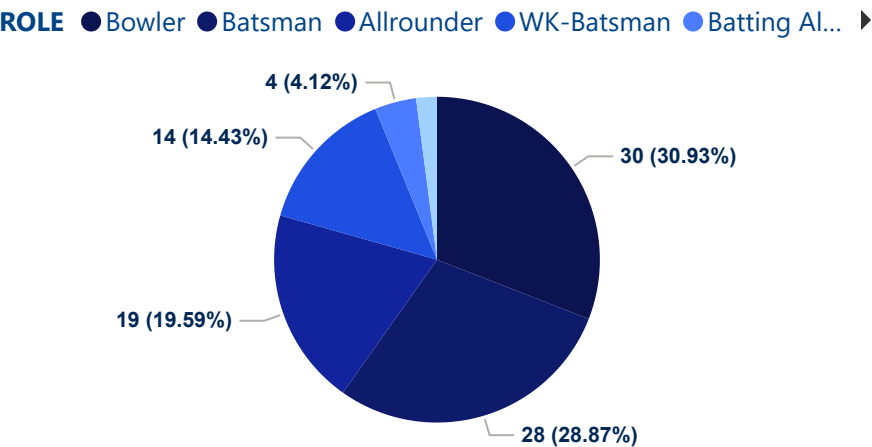
Previous

Next

Top Run Scorers



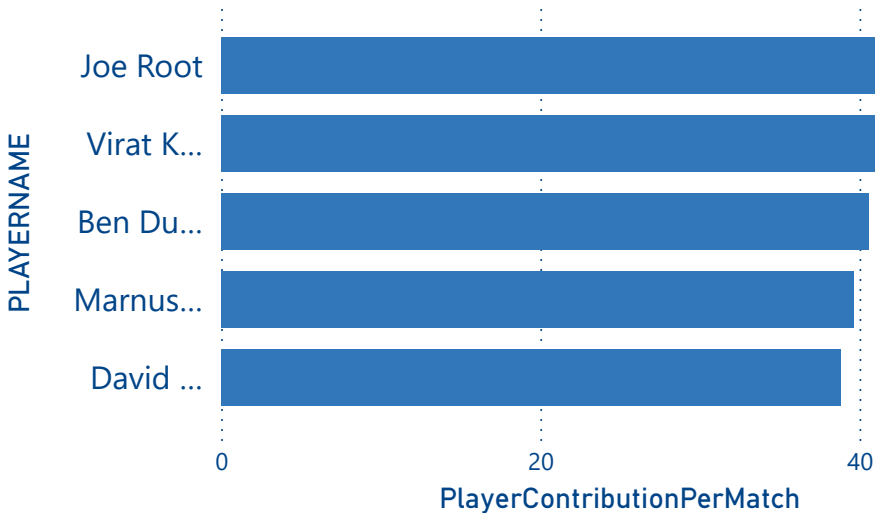
Role wise players destribution



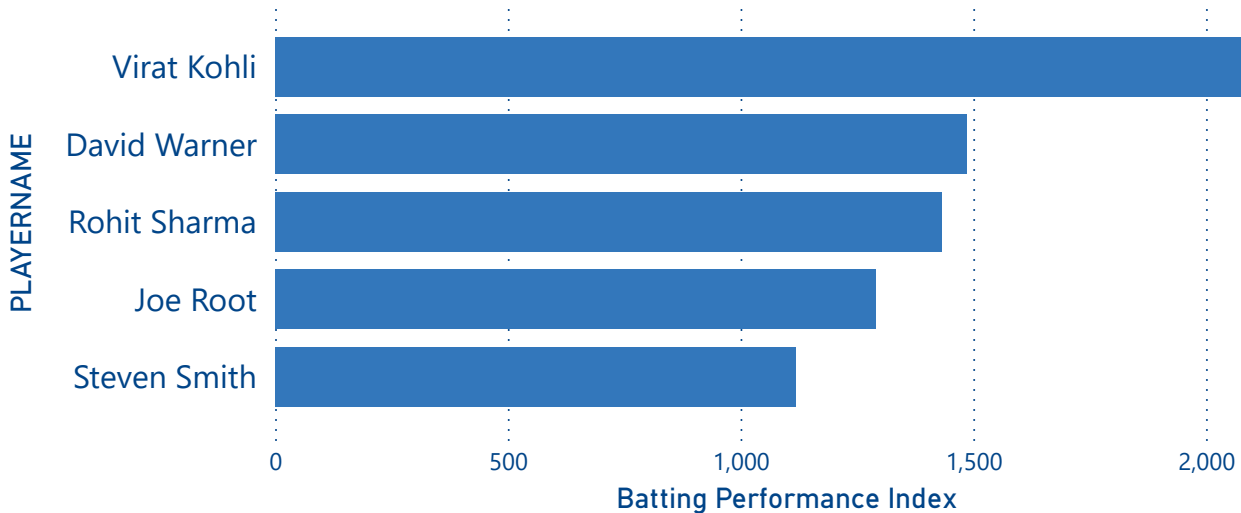
FORMAT, Player Team ...

All

Player Contribution Per Match



Batting Performance Index



Previous

Next

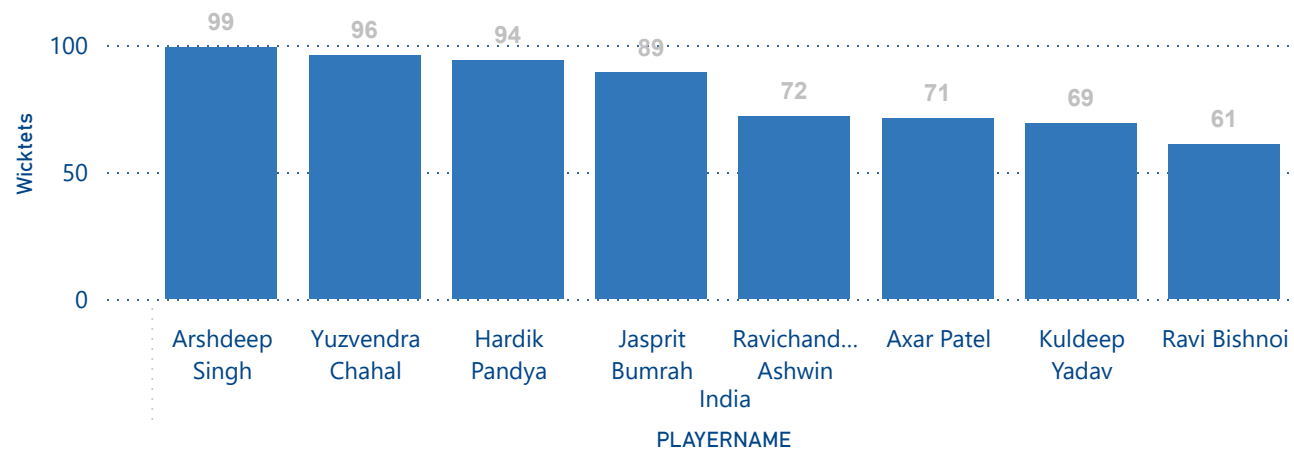
IPL

ODI

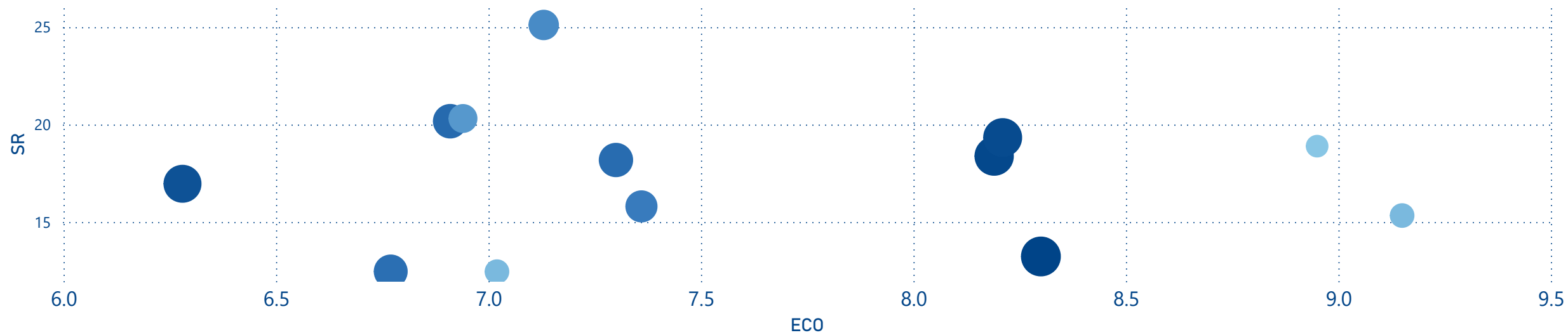
T20

Test

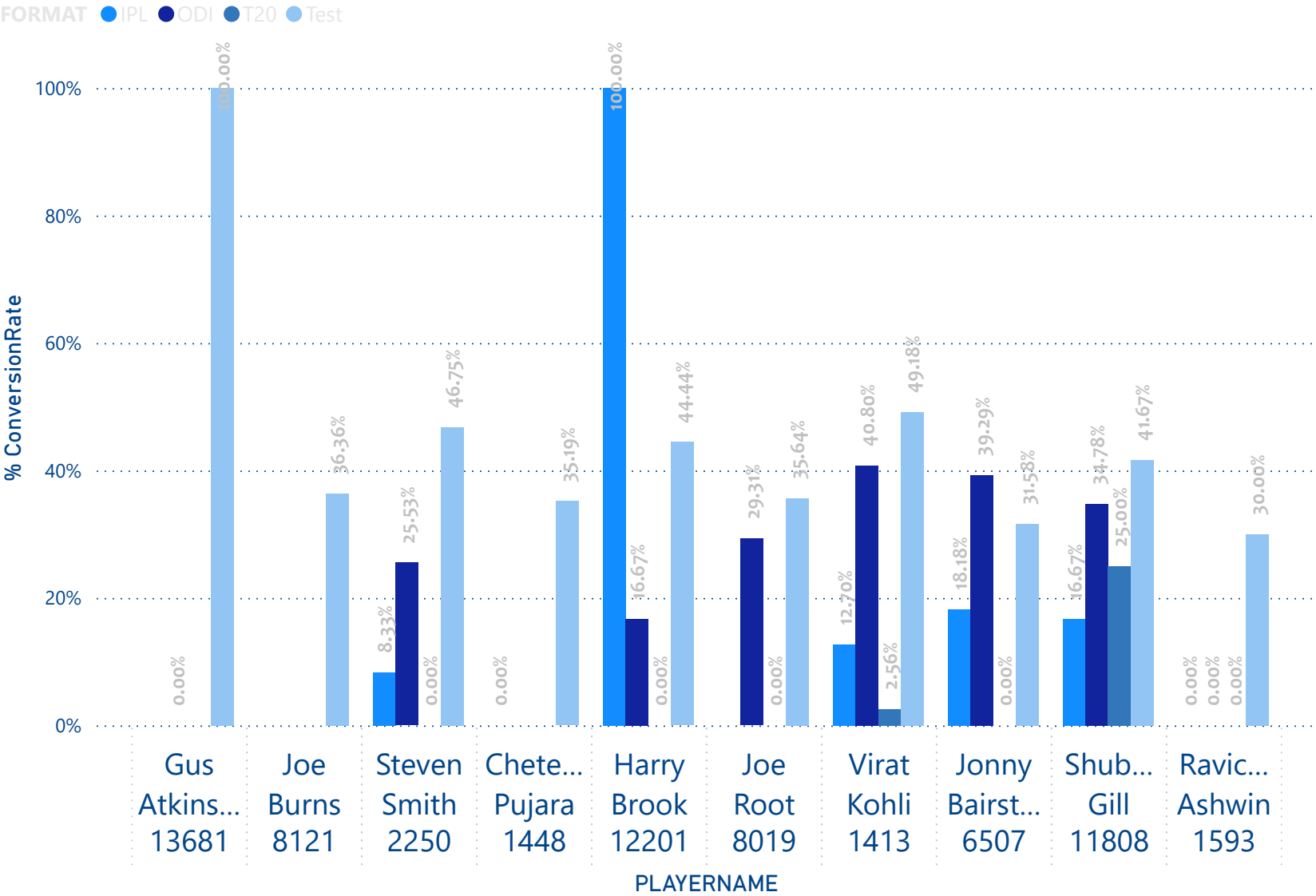
Team Wise Wicketets



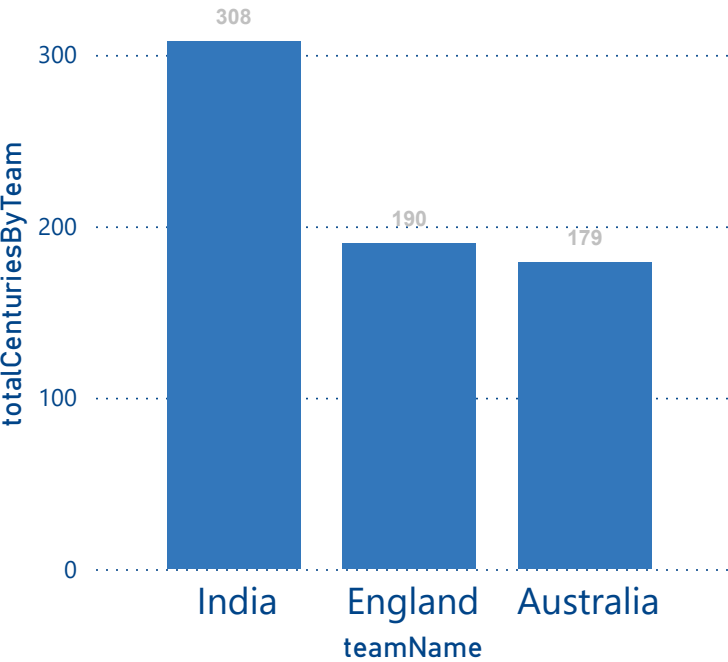
SR. Vs Eco.



ConversionRate of fifties into hundreds



Team Wise Centuries



🔍 Search

^

☐ Australia

☐ IPL

☐ ODI

☐ T20

☐ Test

^

☐ England

☐ IPL

☐ ODI

☐ T20

☐ Test

^

☐ India

☐ IPL

☐ ODI

☐ T20

☐ Test

Name	Team	Role	Matches	Inngs.	Runs	Balls	SR	Avg.	50's	100's	200's	Duck	4's	6's	Not Out
▼															
Virat Kohli	India	Batsman	802	861	35603	40921	104.49	48.03	198	90	7	48	3426	579	126
Rohit Sharma	India	Batsman	756	784	26329	27629	105.49	37.60	151	51	4	51	2499	917	91
David Warner	Australia	Batsman	567	658	25560	26640	112.43	40.89	160	53	3	34	2771	556	47
Joe Root	England	Batsman	364	475	20734	31171	84.38	36.14	111	53	6	24	2035	112	51
Steven Smith	Australia	Batsman	456	508	19650	28657	98.53	39.85	92	49	4	21	1958	205	77
Shikhar Dhawan	India	Batsman	491	509	17635	17610	102.95	36.93	106	26	0	23	2117	293	42
Jos Buttler	England	WK-Batsman	485	489	15220	14710	115.92	36.12	90	21	0	38	1430	519	71
KL Rahul	India	WK-Batsman	347	371	13248	14726	103.68	41.47	94	21	0	21	1212	379	49
Jonny Bairstow	England	WK-Batsman	337	398	13170	16301	111.00	35.94	62	25	0	35	1472	293	40
Ajinkya Rahane	India	Batsman	380	422	13056	18115	91.22	31.17	81	17	0	31	1382	177	34
Eoin Morgan	England	Batsman	462	435	12264	12676	101.19	30.19	69	16	0	31	1029	410	67
Ben Stokes	England	Allrounder	312	377	11702	16025	104.35	30.77	62	20	1	26	1184	296	39

Bowling Career

🔍 Search

- ▼ ☐ Australia
- ▼ ☐ England
- ^ ☒ India
- ☐ IPL
- ☒ ODI
- ☐ T20
- ☐ Test

Name	Team	Role	Matches	Innings	Wickets	Balls	Runs	Maidens	Eco.	Avg.	SR	BBI	BBM	4W	5W
Ravindra Jadeja	India	Allrounder	204	196	231	10116	8180	59	4.85	35.41	43.79	5/33	5/33	7	2
Mohammed Shami	India	Bowler	108	107	206	5326	4955	52	5.58	24.05	25.85	7/57	7/57	10	6
Kuldeep Yadav	India	Bowler	113	110	181	5754	4786	30	4.99	26.44	31.79	6/25	6/25	7	2
Ravichandran Ashwin	India	Allrounder	116	114	156	6303	5180	37	4.93	33.21	40.40	4/25	4/25	1	0
Jasprit Bumrah	India	Bowler	89	88	149	4580	3509	57	4.60	23.55	30.74	6/19	6/19	6	2
Yuzvendra Chahal	India	Bowler	72	69	121	3739	3283	14	5.27	27.13	30.90	6/42	6/42	5	2
Umesh Yadav	India	Bowler	75	73	106	3558	3565	23	6.01	33.63	33.57	4/31	4/31	4	0
Hardik Pandya	India	Allrounder	94	88	91	3460	3231	16	5.60	35.51	38.02	4/24	4/24	1	0
Axar Patel	India	Bowling Allrounder	68	63	72	3167	2372	23	4.49	32.94	43.99	3/24	3/24	0	0
Mohammed Siraj	India	Bowler	44	43	71	1975	1708	32	5.19	24.06	27.82	6/21	6/21	2	1
Shardul Thakur	India	Allrounder	47	46	65	1940	2014	10	6.23	30.98	29.85	4/37	4/37	3	0
Washington	India	Bowling	23	20	24	828	669	5	4.85	27.88	34.50	3/30	3/30	0	0

Gender

- ☒ Men
- ☐ Women

CATEGORY

- ☐ allrounders
- ☒ batsmen
- ☐ bowlers

Format

- ☐ odi
- ☒ t20
- ☐ test

PLAYER_RANK	NAME	COUNTRY	POINTS	CATEGORY	FORMATTYPE
1	Travis Head	Australia	856	batsmen	t20
2	Abhishek Sharma	India	829	batsmen	t20
3	Philip Salt	England	815	batsmen	t20
4	Tilak Varma	India	804	batsmen	t20
5	Suryakumar Yadav	India	739	batsmen	t20
6	Jos Buttler	England	735	batsmen	t20
7	Babar Azam	Pakistan	716	batsmen	t20
8	Pathum Nissanka	Sri Lanka	714	batsmen	t20
9	Mohammad Rizwan	Pakistan	709	batsmen	t20
10	Kusal Perera	South Africa	1352	batsmen	t20
12	Yashasvi Jaiswal	India	673	batsmen	t20
13	Josh Inglis	Australia	641	batsmen	t20
14	Kusal Mendis	Sri Lanka	628	batsmen	t20
15	Rahmanullah Gurbaz	Afghanistan	619	batsmen	t20

Name	Runs	SR	Four's	Six's
Abhishek Sharma	29.00	152.63	4.00	1.00
Abhishek Sharma	24.00	171.43	5.00	0.00
Abhishek Sharma	12.00	200.00	3.00	0.00
Abhishek Sharma	79.00	232.35	5.00	8.00
Abhishek Sharma	135.00	250.00	7.00	13.00

Name	Runs	SR	4's	6's
Abhishek Sharma	29.00	152.63	4.00	1.00
Abhishek Sharma	24.00	171.43	5.00	0.00
Abhishek Sharma	12.00	200.00	3.00	0.00
Abhishek Sharma	79.00	232.35	5.00	8.00
Abhishek Sharma	135.00	250.00	7.00	13.00

▲ Name Overs Wickets Runs Wide NB

Varun Chakravarthy	28.00	15.00	192.00	1.00	1.00
-----------------------	-------	-------	--------	------	------

Name	Overs	Eco	Wickets	Runs	Wide	NB
------	-------	-----	---------	------	------	----

Ravindra Jadeja	9.00	2.90	3.00	26.00	0.00	0.00
-----------------	------	------	------	-------	------	------

Ravindra Jadeja	10.00	3.50	3.00	35.00	1.00	0.00
-----------------	-------	------	------	-------	------	------

[Previous](#)

Batting Career

[Next](#)