

Credit Card Transaction Report

Gender

M

F

Qtr

Q4

Q3

Q2

Q1

All

✓

57M

Revenue

46M

Transaction Amount

667K

Transaction Count

8M

Interest Earned

Income Group

Low

High

Medium

Card Category

Gold

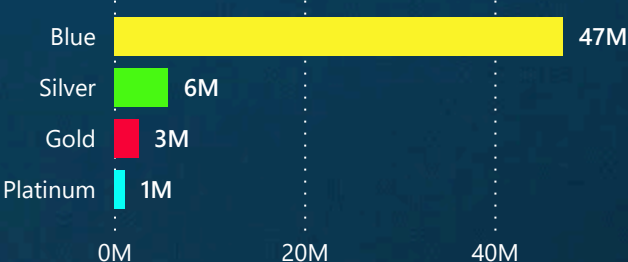
Silver

Blue

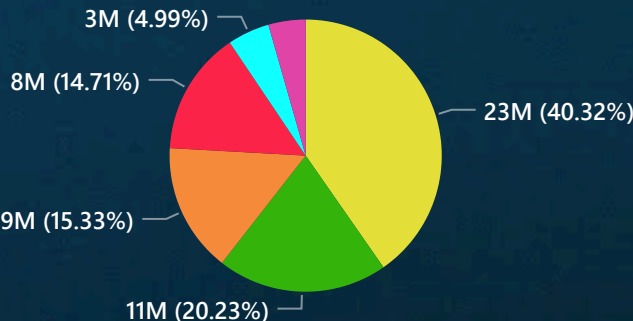
Platinum

Card_Category	Revenue	Transaction Amount	Interest Earned
Blue	47188612	37840749	6614173
Silver	5659109	4647596	821923
Gold	2533682	2091362	384755
Platinum	1135608	953314	161629
Total	56517011	45533021	7982480

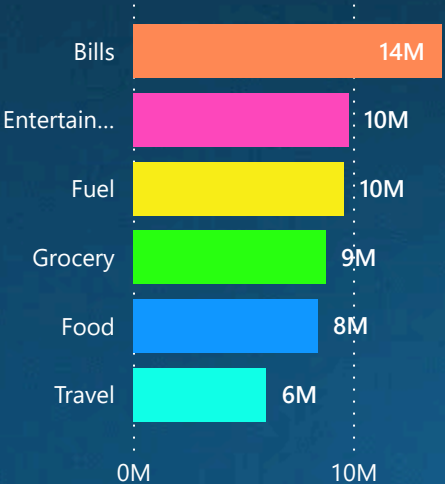
Revenue by Card Category




Revenue by Education Level



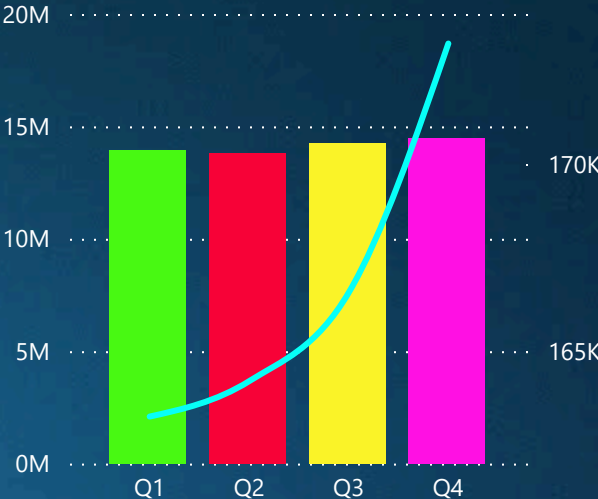
Revenue by Exp Type



Revenue by Use Chip



Revenue and Transaction Count by Qtr



Revenue by Customer Job

