

































1. **Q: How do I join a live lecture?** 
A: Just check the schedule in the Student Portal and click "Join"!
2. **Q: What if I miss a live lecture?** 
A: No worries! You can watch the recorded session anytime!
3. **Q: How do I submit my assignments?** 
A: Go to the Assignments section, upload your work, and hit "Submit"!
4. **Q: Can I ask questions during lectures?** 
A: Absolutely! Use the chat feature to ask away!
5. **Q: How can I track my progress?** 
A: Check the Tracking System in your portal for insights!
6. **Q: Are quizzes graded automatically?** 
A: Yes! You'll get instant feedback after completing them!
7. **Q: Can I access additional reading materials?** 
A: Yes! Explore the Additional Reading Materials section!
8. **Q: How do I access video lectures?** 
A: Head to the Video Lectures section to find all recorded sessions!
9. **Q: What if I have doubts about a topic?** 
A: Use the Doubt Solving section to get your questions answered!
10. **Q: Can I interact with other students?** 
A: Yes! Join the Community section to connect with peers!
11. **Q: How do I reset my password?** 
A: Click on "Forgot Password" on the login page to reset it!
12. **Q: Are there any interactive lessons?** 
A: Yes! Check out the Interactive Lessons section for fun learning!
13. **Q: Can I review my past quizzes?** 
A: Yes! You can find your quiz history in the Quizzes section!
14. **Q: How do I give feedback on a lesson?** 
A: Use the Feedback System to share your thoughts!
15. **Q: Is there a mobile app for Nav Shiksha?** 
A: Currently, we're web-based, but stay tuned for updates!
















16. **Q: Can I change my profile picture?**  ☐
A: Yes! Go to your profile settings to upload a new picture!
17. **Q: How do I prepare for exams?** 
A: Use past year questions (PYQ) and additional reading materials!
18. **Q: Are there any group study options?** ☐
A: Yes! You can form study groups in the Community section!
19. **Q: How do I manage my study schedule?** 
A: Use the planning tools available in your portal!
20. **Q: Can I access art and craft lessons?** 
A: Yes! We offer a variety of creative subjects, including art!
21. **Q: How do I report a technical issue?**  ☐
A: Use the support feature to report any issues you encounter!
22. **Q: Can I download lecture notes?** 
A: Yes! Download options are available for most lecture materials!
23. **Q: How do I participate in quizzes?** 
A: Just click on the quiz link and start answering questions!
24. **Q: Are there any rewards for completing courses?**  ☐
A: Yes! Earn badges and certificates for your achievements!
25. **Q: Can I suggest new subjects?** 
A: Absolutely! Use the suggestion box in the Feedback System!
26. **Q: How do I stay motivated?** 
A: Set goals and track your progress to keep yourself motivated!
27. **Q: Can I access lessons offline?** 
A: Currently, lessons are online only, but we're working on offline options!
28. **Q: How do I find study materials for specific subjects?** 
A: Use the search feature to find resources for any subject!
29. **Q: Can I collaborate on projects with classmates?** ☐
A: Yes! Use the Community section to connect and collaborate!
31. **Q: How do I prepare for a presentation?** 
A: Use the resources in the Lesson Plans section for tips and templates!














32. **Q: Can I access past exam papers?** 📄
A: Yes! Check the PYQ section for previous years' papers!
33. **Q: How do I improve my writing skills?** ✍️
A: Explore writing resources and practice assignments in your portal!
34. **Q: Are there any fun learning games?** 🎮
A: Yes! Check the Interactive Lessons for engaging games!
35. **Q: How do I manage my time effectively?** 📅
A: Use the planning tools to create a balanced study schedule!
36. **Q: Can I bookmark important lessons?** ⭐
A: Yes! Use the bookmark feature to save your favorite lessons!
37. **Q: How do I participate in discussions?** 💬
A: Join the Community section and engage in ongoing discussions!
38. **Q: Can I get help with my homework?** 📖
A: Yes! Use the Doubt Solving section for assistance!
39. **Q: How do I stay organized?** 📁
A: Use the tools in your portal to keep track of assignments and deadlines!
40. **Q: Can I learn about different cultures?** 🌍
A: Yes! Explore lessons that cover global cultures and traditions!
41. **Q: How do I give feedback on a teacher?** 🗣️
A: Use the Feedback System to share your thoughts on teaching methods!
42. **Q: Are there any scholarships available?** 🎓
A: Check the announcements section for any scholarship opportunities!
43. **Q: How do I connect with a mentor?** 👤
A: Use the Community section to find mentors and connect with them!
44. **Q: Can I learn coding on this platform?** 💻
A: Yes! We offer coding lessons as part of our curriculum!
45. **Q: How do I handle exam stress?** 😓
A: Practice relaxation techniques and reach out for support if needed!
46. **Q: Can I access lessons in different languages?** 🌐
A: Currently, lessons are primarily in English, but we're expanding!














47.	Q: How do I find a study buddy?  	A: Use the Community section to connect with fellow students!
48.	Q: Can I track my attendance? 	A: Yes! Your attendance is recorded in the Tracking System!
49.	Q: How do I improve my math skills? 	A: Explore math resources and practice quizzes available in your portal!
50.	Q: Can I suggest new features for the website? 	A: Yes! Use the suggestion box in the Feedback System!
51.	Q: How do I access my grades? 	A: Your grades are available in the Performance Tracking section!
52.	Q: Can I learn about financial literacy? 	A: Yes! We offer lessons on financial literacy and budgeting!
53.	Q: How do I stay updated on new courses? 	A: Check the announcements section regularly for updates!
54.	Q: Can I participate in competitions? 	A: Yes! Keep an eye on the announcements for upcoming competitions!
55.	Q: How do I improve my public speaking skills?  	A: Join workshops and practice in front of peers for feedback!
56.	Q: Can I access science experiments? 	A: Yes! Explore the science section for fun experiments and activities!
57.	Q: How do I balance studies and hobbies?  	A: Create a schedule that includes time for both studies and hobbies!
58.	Q: Can I learn about environmental issues? 	A: Yes! We have lessons dedicated to environmental awareness!
59.	Q: How do I find study tips?  	A: Check the resources section for effective study tips and strategies!

For teachers

1.	Q: How do I create a lesson plan?  	A: Use our Lesson Plan template available in the Teacher Resources section!
----	---	---

2. **Q: Can I access professional development courses?** 
A: Yes! We offer various professional development opportunities for teachers!
3. **Q: How do I track student progress?** 
A: Use the Performance Tracking tool to monitor student achievements!
4. **Q: Can I upload my own teaching materials?** 
A: Yes! You can upload resources in the Teacher Resources section!
5. **Q: How do I engage students during online classes?** 
A: Use interactive tools like polls and breakout rooms to keep them engaged!
6. **Q: Can I provide feedback on student assignments?** 
A: Yes! Use the feedback feature to give constructive comments!
7. **Q: How do I manage classroom behavior?** 
A: Establish clear rules and use positive reinforcement strategies!
8. **Q: Can I collaborate with other teachers?** 
A: Yes! Use the Community section to connect and share ideas!
9. **Q: How do I incorporate technology into my lessons?** 
A: Explore our tech integration resources for tips and tools!
10. **Q: Can I access student resources for additional support?** 
A: Yes! Check the Student Resources section for helpful materials!
11. **Q: How do I create assessments?** 
A: Use our Assessment Builder tool to create quizzes and tests!
12. **Q: Can I learn about new teaching strategies?** 
A: Yes! We offer articles and webinars on innovative teaching methods!
13. **Q: How do I handle diverse learning needs?** 
A: Differentiate your instruction and provide various resources for all learners!
14. **Q: Can I access a library of teaching resources?** 
A: Yes! Our Teacher Resources section has a wide range of materials!
15. **Q: How do I encourage student participation?** 
A: Use open-ended questions and create a safe space for sharing!
16. **Q: Can I set up virtual office hours?** 
A: Yes! Schedule office hours and communicate them to your students!

17. **Q: How do I assess student understanding?**  **A: Use formative assessments like quizzes and discussions to gauge understanding!**
18. **Q: Can I provide extra credit opportunities?**  **A: Yes! Create additional assignments for students to earn extra points!**
19. **Q: How do I stay updated on educational trends?**  **A: Follow our blog and subscribe to educational newsletters for the latest news!**
20. **Q: Can I create a classroom newsletter?**  **A: Yes! Use our templates to create and share a newsletter with parents!**
21. **Q: How do I handle conflicts between students?**  **A: Mediate the situation by listening to both sides and finding a resolution!**
22. **Q: Can I access mental health resources for students?**  **A: Yes! We provide resources to support student mental health and well-being!**
23. **Q: How do I incorporate project-based learning?**  **A: Design projects that align with your curriculum and encourage collaboration!**
24. **Q: Can I use multimedia in my lessons?**  **A: Yes! Incorporate videos, podcasts, and interactive content to enhance learning!**
25. **Q: How do I evaluate my teaching effectiveness?**  **A: Gather feedback from students and reflect on your teaching practices!**
26. **Q: Can I access a community of educators for support?**  **A: Yes! Join our Community section to connect with fellow educators!**
27. **Q: How do I create a positive classroom environment?**  **A: Foster respect, inclusivity, and open communication among students!**
28. **Q: Can I learn about classroom management techniques?**  **A: Yes! We offer resources and workshops on effective classroom management!**
29. **Q: How do I integrate social-emotional learning?**  **A: Incorporate SEL activities and discussions into your daily lessons!**

30. **Q: Can I access lesson ideas from other educators?** 
A: Yes! Check the Teacher Resources section for shared lesson plans and ideas!
31. **Q: How do I effectively use rubrics for grading?** 
A: Create clear rubrics that outline expectations and share them with students!
32. **Q: Can I organize virtual field trips?** 
A: Yes! Use online resources to plan virtual field trips that align with your curriculum!
33. **Q: How do I support students with special needs?** 
A: Collaborate with special education staff and tailor your lessons to meet diverse needs!
34. **Q: Can I implement gamification in my classroom?** 
A: Yes! Use game elements to motivate students and make learning fun!
35. **Q: How do I encourage critical thinking in my students?** 
A: Pose challenging questions and encourage discussions that require analysis!
36. **Q: Can I access data on student performance trends?** 
A: Yes! Use the Performance Tracking tool to analyze trends and adjust your teaching!
37. **Q: How do I create a classroom culture of respect?** 
A: Model respectful behavior and establish clear expectations for interactions!
38. **Q: Can I collaborate on interdisciplinary projects?** 
A: Yes! Connect with other teachers to design projects that span multiple subjects!
39. **Q: How do I incorporate student feedback into my teaching?**  
A: Regularly solicit feedback and make adjustments based on student suggestions!
40. **Q: Can I access resources for teaching STEM subjects?** 
A: Yes! We provide a variety of STEM resources and lesson plans!
41. **Q: How do I handle technology issues during online classes?** 
A: Have a backup plan and provide students with troubleshooting tips!

42. **Q: Can I create a mentorship program for students?** 🌟
A: Yes! Establish a mentorship program to support student growth and development!
43. **Q: How do I promote a growth mindset in my classroom?** 🗝️
A: Encourage resilience and celebrate effort, not just achievement!
44. **Q: Can I access resources for teaching literacy?** 📖
A: Yes! We offer a range of literacy resources and strategies for all grade levels!
45. **Q: How do I incorporate current events into my lessons?** 📰
A: Use news articles and discussions to connect lessons to real-world issues!
46. **Q: Can I access tools for creating interactive presentations?** 🖋️
A: Yes! Explore our recommended tools for creating engaging presentations!
47. **Q: How do I support students' social skills development?** 🗨️
A: Incorporate group activities and role-playing exercises into your lessons!
48. **Q: Can I learn about culturally responsive teaching?** 🌍
A: Yes! We provide resources and training on culturally responsive teaching practices!
49. **Q: How do I create a safe space for student expression?** ❤️🗨️
A: Foster an environment where students feel comfortable sharing their thoughts and feelings!
50. **Q: Can I access resources for teaching foreign languages?** 🌐
A: Yes! We offer a variety of resources and lesson plans for language instruction!
51. **Q: How do I encourage collaboration among students?** 🗨️
A: Use group projects and peer review activities to promote teamwork!
52. **Q: Can I implement mindfulness practices in my classroom?** 🧘♀️
A: Yes! Incorporate short mindfulness exercises to help students focus and relax!
53. **Q: How do I assess student engagement?** 📊
A: Use observation and student feedback to evaluate engagement levels!

54. **Q: Can I access resources for teaching environmental education?** 🌿

A: Yes! We provide materials and lesson plans focused on environmental issues!

55. **Q: How do I create a classroom library?** 📖

A: Curate a selection of books that cater to various interests and reading levels!

56. **Q: Can I learn about effective communication with parents?** 🗣️

A: Yes! We offer tips and strategies for maintaining open communication with parents!

For students

57. **Q: What should I do if I miss a class?** 📅

A: Reach out to classmates for notes, check the class website for updates, and ask your teacher about what you missed!

58. **Q: How can I enhance my critical thinking skills?** 🧠

A: Engage in discussions, analyze different viewpoints, and practice problem-solving exercises!

59. **Q: What are some tips for effective online learning?** 💻

A: Create a dedicated study space, minimize distractions, and actively participate in discussions!

60. **Q: How do I handle constructive criticism from teachers?** 🗣️📝

A: View it as an opportunity for growth, ask for clarification if needed, and apply the feedback to improve!

61. **Q: Can I find resources for learning a new language?** 🌐

A: Yes! Check the "Language Learning" section for apps, websites, and study materials!

62. **Q: How do I stay engaged during long lectures?** 😴

A: Take active notes, ask questions, and participate in discussions to keep your mind engaged!

63. **Q: What are some strategies for effective brainstorming?** 💡

A: Use mind maps, free writing, or group discussions to generate and organize ideas!












64. **Q: How can I improve my test-taking strategies?** 📝✍️

A: Practice with sample questions, manage your time during the test, and read instructions carefully!

65. **Q: What should I do if I feel unmotivated to study?** 😞
A: Set small, achievable goals, change your study environment, or reward yourself after completing tasks!
66. **Q: How do I balance schoolwork with extracurricular activities?** 📅
A: Prioritize your tasks, create a schedule, and learn to say no when necessary to avoid overcommitting!
67. **Q: Can I find resources for developing leadership skills?** 🌟
A: Yes! Look for workshops, online courses, and books focused on leadership development!
68. **Q: How do I effectively manage group dynamics in projects?** ☐
A: Establish clear communication, set group norms, and ensure everyone has a voice in the process!
69. **Q: What are some ways to practice mindfulness as a student?** ☐♀️
A: Try meditation, deep breathing exercises, or take short breaks to clear your mind during study sessions!

For parents

1. **Q: How can I help my child develop good study habits?** 📖
A: Create a consistent study schedule, provide a quiet workspace, and encourage regular breaks!
2. **Q: What should I do if my child is struggling in school?** ☐
A: Communicate with their teachers, identify specific challenges, and consider tutoring or additional resources!
3. **Q: How can I support my child's mental health?** ☐
A: Encourage open conversations about feelings, promote healthy coping strategies, and seek professional help if needed!
4. **Q: What are some effective ways to motivate my child academically?** 🌟
A: Set achievable goals, celebrate their successes, and connect learning to their interests!
5. **Q: How can I help my child with homework without doing it for them?** 📝
A: Offer guidance and resources, ask leading questions, and encourage them to think critically about the material!
6. **Q: What should I do if my child is being bullied?** 😞
A: Talk to your child about their experiences, encourage them to speak to a trusted adult, and communicate with the school for support!

7. **Q: How can I foster a love of reading in my child?** 
A: Read together regularly, provide a variety of books, and create a cozy reading environment!
8. **Q: What are some signs that my child may need extra academic support?** 
A: Look for signs of frustration with schoolwork, declining grades, or a lack of interest in learning!
9. **Q: How can I encourage my child to participate in extracurricular activities?** 
A: Discuss their interests, explore different options together, and emphasize the benefits of teamwork and skill development!
10. **Q: What role should I play in my child's education?** 
A: Be an active participant by attending school events, communicating with teachers, and supporting their learning at home!
11. **Q: How can I help my child manage their time effectively?** 
A: Teach them to prioritize tasks, use planners or apps, and set specific time limits for studying and breaks!
12. **Q: What are some strategies for discussing difficult topics with my child?** 
A: Approach the conversation with empathy, listen actively, and provide age-appropriate information!
13. **Q: How can I prepare my child for high school or college?** 
A: Encourage them to explore their interests, develop good study habits, and understand the importance of time management!
14. **Q: What should I do if my child is anxious about school?** 
A: Validate their feelings, help them identify triggers, and work with teachers or counselors for additional support!
15. **Q: How can I teach my child about financial literacy?** 
A: Introduce concepts like saving, budgeting, and responsible spending through real-life examples and discussions!
16. **Q: What are some ways to promote healthy technology use?** 
A: Set screen time limits, encourage tech-free family activities, and discuss online safety and etiquette!
17. **Q: How can I help my child develop social skills?** 
A: Encourage playdates, model positive interactions, and discuss the importance of empathy and communication!

18. **Q:** What should I do if my child expresses a lack of interest in school? 😞
A: Explore their feelings, identify any underlying issues, and connect learning to their passions and interests!
19. **Q:** How can I stay informed about my child's progress in school? 📋
A: Regularly check in with teachers, attend parent-teacher conferences, and review their assignments and grades!
20. **Q:** What resources are available for parents to support their child's education? 🌐
A: Look for local workshops, online courses, and community programs that focus on parenting and education!
21. **Q:** How can I encourage my child to set and achieve personal goals? 🎯
A: Help them identify their interests, break goals into smaller steps, and celebrate their achievements along the way!
22. **Q:** What are some signs that my child may need emotional support? 🏠
A: Look for changes in behavior, withdrawal from activities, or difficulty expressing emotions!
- 23.












24. **Q:** How can I help my child develop critical thinking skills? 🧠
A: Encourage them to ask questions, analyze information, and discuss different viewpoints on various topics!
25. **Q:** What are some effective ways to discuss academic performance with my child? 📈
A: Approach the conversation positively, focus on strengths, and collaboratively set goals for improvement!
26. **Q:** How can I support my child during exam preparation? 📅
A: Help them create a study schedule, provide a quiet study space, and encourage regular breaks to reduce stress!
27. **Q:** What should I do if my child is reluctant to go to school? 🚫
A: Talk to them about their feelings, identify any specific issues, and work with teachers or counselors for support!
28. **Q:** How can I teach my child the importance of community service? 🤝
A: Involve them in local volunteer opportunities and discuss the impact of helping others on both the community and themselves!
29. **Q:** What are some strategies for managing sibling rivalry? 👨‍👩‍👧
A: Encourage teamwork, set clear expectations for behavior, and ensure each child feels valued and heard!

30. **Q:** How can I help my child develop a growth mindset? 🧠
A: Praise their effort rather than just results, encourage them to embrace challenges, and teach them to learn from mistakes!
31. **Q:** What are some signs that my child may be overwhelmed? 😞
A: Look for changes in mood, withdrawal from activities, or physical symptoms like headaches or stomachaches!
32. **Q:** How can I encourage my child to express their emotions? 💬
A: Create a safe space for open dialogue, model emotional expression, and use books or stories to discuss feelings!
33. **Q:** What role does nutrition play in my child's academic performance? 🍏
A: A balanced diet supports cognitive function and energy levels, so encourage healthy eating habits for better focus and learning!
34. **Q:** How can I help my child develop effective communication skills? 🗣️📝
A: Encourage them to practice active listening, engage in discussions, and express their thoughts clearly and respectfully!
35. **Q:** What are some ways to teach my child about diversity and inclusion? 🌍
A: Expose them to different cultures through books, films, and community events, and discuss the importance of empathy and respect!
36. **Q:** How can I help my child manage stress during busy school periods? 😊
A: Teach them relaxation techniques, encourage physical activity, and ensure they have time for hobbies and downtime!
37. **Q:** What should I do if my child is interested in pursuing a specific career? 📁
A: Support their interests by providing resources, connecting them with mentors, and encouraging relevant extracurricular activities!
38. **Q:** How can I foster a positive relationship with my child's teachers? 👤👤
A: Communicate regularly, attend school events, and show appreciation for their efforts in supporting your child's education!
39. **Q:** What are some effective ways to teach my child about goal setting? 🎯
A: Help them identify specific, measurable goals, break them down into actionable steps, and review progress regularly!

40. **Q:** How can I encourage my child to be more independent? 🚀
A: Allow them to make age-appropriate decisions, encourage problem-solving, and gradually increase their responsibilities!
41. **Q:** What should I do if my child is showing signs of perfectionism? 🌟
A: Discuss the value of effort over perfection, encourage them to take risks, and help them set realistic expectations!
42. **Q:** How can I help my child develop a healthy relationship with technology? 📱
A: Set clear boundaries for screen time, encourage tech-free family activities, and discuss online safety and etiquette!
43. **Q:** What are some ways to teach my child about environmental responsibility? 🌱
A: Involve them in recycling, conservation projects, and discussions about sustainability and its importance for the future!
44. **Q:** How can I support my child's transition to middle or high school? 🎒
A: Discuss their concerns, help them organize their schedules, and encourage them to get involved in new activities!

About the website

46. **Q:** How can I navigate the website to find specific information? □
A: Use the search bar at the top of the page or explore the categorized sections to find resources tailored to your needs!
47. **Q:** Are there any interactive tools available for parents on the website? ✂ □
A: Yes! The website features interactive tools like quizzes, checklists, and planners to help you track your child's progress and set goals!
48. **Q:** Can I sign up for newsletters or updates from the website? ✉
A: Absolutely! You can subscribe to our newsletter to receive the latest articles, tips, and resources directly in your inbox!
49. **Q:** Is there a community or forum where I can connect with other parents? □
A: Yes! The website includes a community forum where parents can share experiences, ask questions, and support one another!
50. **Q:** How often is the content on the website updated? 🔄
A: We regularly update our content to ensure that you have access to the latest information, trends, and resources in parenting and education!

51. **Q:** Are there resources available for parents of children with special needs? 
A: Yes! The website offers dedicated sections with articles, guides, and support resources specifically for parents of children with special needs!
52. **Q:** Can I contribute my own articles or experiences to the website? 
A: We welcome contributions! If you have insights or experiences to share, please reach out through our contact page for submission guidelines!
53. **Q:** How can I provide feedback about the website? 
A: We value your input! You can submit feedback through our contact form, and we'll use it to improve the website and its resources!
54. **Q:** Are there any webinars or online workshops available for parents? 
A: Yes! The website hosts regular webinars and workshops on various parenting topics, which you can register for through our events page!
55. **Q:** How can I find age-appropriate resources for my child? 
A: Use the age filter on our resource pages to find articles, activities, and tips tailored to your child's specific age group!
56. **Q:** Is there a mobile app available for the website? 
A: Currently, we do not have a mobile app, but the website is mobile-friendly and can be easily accessed from your smartphone or tablet!
57. **Q:** Can I access the website's resources in multiple languages? 
A: Yes! We offer select resources in multiple languages to accommodate diverse families. Check the language options on our resource pages!
58. **Q:** How can I stay informed about upcoming events or new resources? 
A: Subscribe to our newsletter and follow us on social media to receive updates about new content, events, and resources!
59. **Q:** Are there any success stories or testimonials from other parents on the website? 
A: Yes! We feature a section dedicated to success stories and testimonials from parents who have benefited from our resources!
60. **Q:** How can I use the website to help my child with homework? 
A: Explore our homework help section for tips, resources, and strategies to support your child's learning and study habits!
61. **Q:** What should I do if I can't find the information I'm looking for? 
A: If you can't find what you need, feel free to reach out through our contact page, and we'll assist you in locating the information!

62. **Q: Are there any resources for parents to help with college preparation?** 

A: Yes! The website includes guides and articles on college readiness, application processes, and financial aid options for parents!

63. **Q: How can I encourage my child to use the website's resources?** 

A: Introduce them to the website, explore it together, and highlight specific resources that align with their interests and needs!

64.

--