

Store Analysis

Quarter

Qtr 1

Qtr 2

Qtr 3

Qtr 4

State

All

Sum of Amount

118K

Sum of AVG

33K

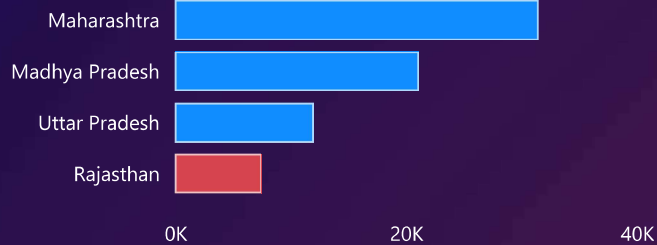
Sum of Profit

12K

Sum of Quantity

1K

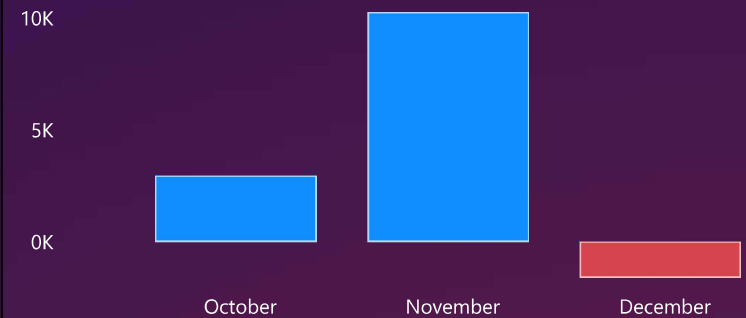
Sum of Amount by State



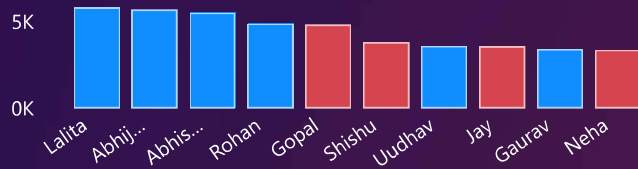
Sum of Quantity by Category



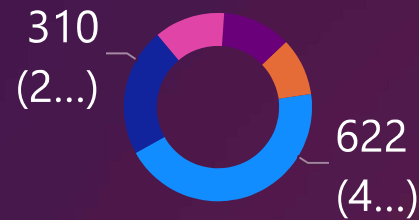
Profit by Month



Sum of Amount by CustomerName



Sum of Quantity by PaymentMode



Sum of Profit by Sub-Category

