



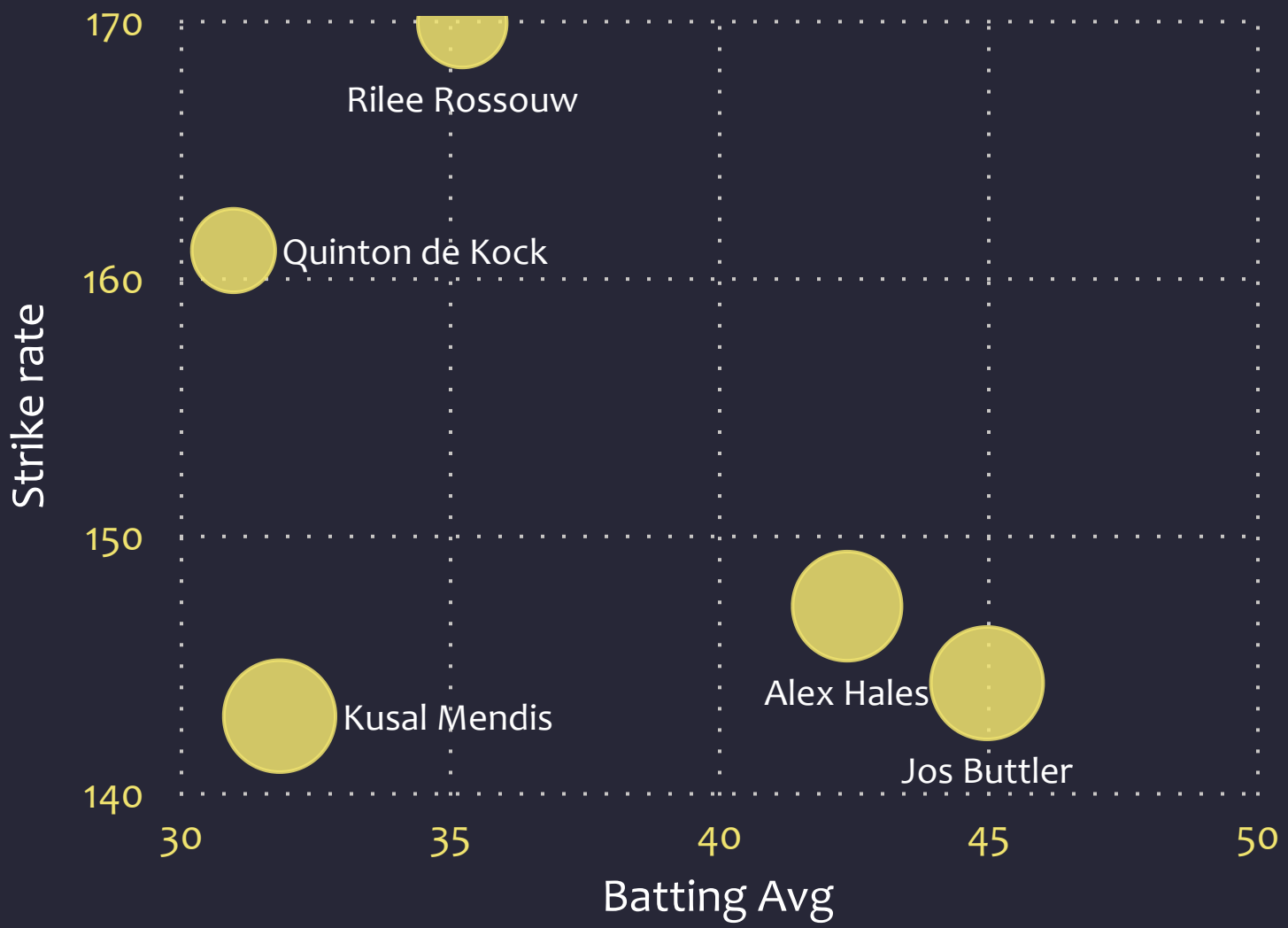
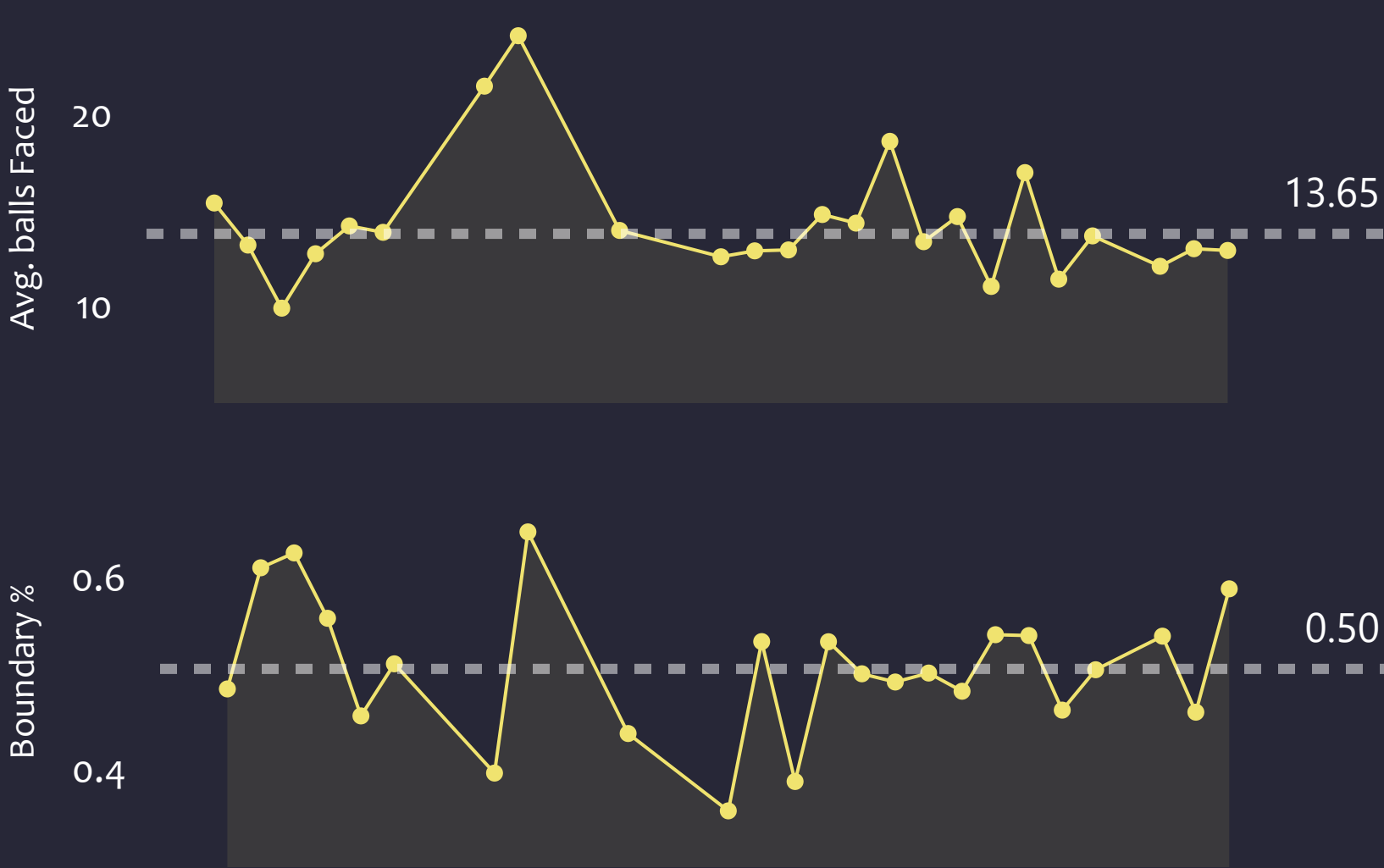
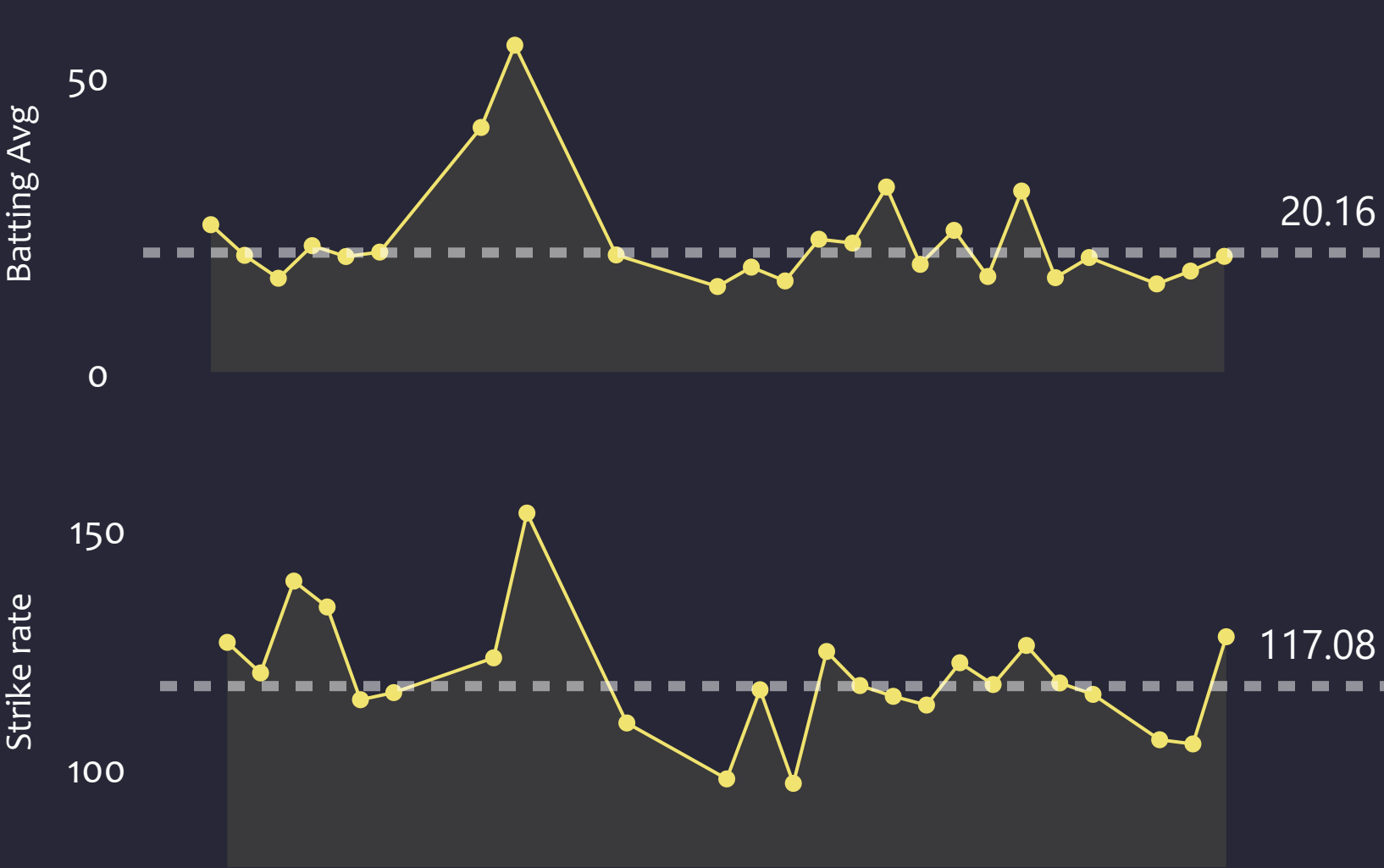
Power Hitters / Openers

Qualifier

Super 12

Select Player(s) by clicking the player's name to see their individual or combined strength.

Name	Team	Batting Style	Innings Batted	Runs	Balls Faced	Strike rate	Batting Avg	Batting Position	Boundary %
Jos Buttler	England	Right hand Bat	6	225	156	144.23	45.00	1.00	0.61
Kusal Mendis	Sri Lanka	Right hand Bat	8	223	156	142.95	31.86	2.00	0.57
Alex Hales	England	Right hand Bat	6	212	144	147.22	42.40	2.00	0.64
Rilee Rossouw	South Africa	Left hand Bat	4	141	83	169.88	35.25	3.00	0.64
Quinton de Kock	South Africa	Left hand Bat	5	124	77	161.04	31.00	2.00	0.76





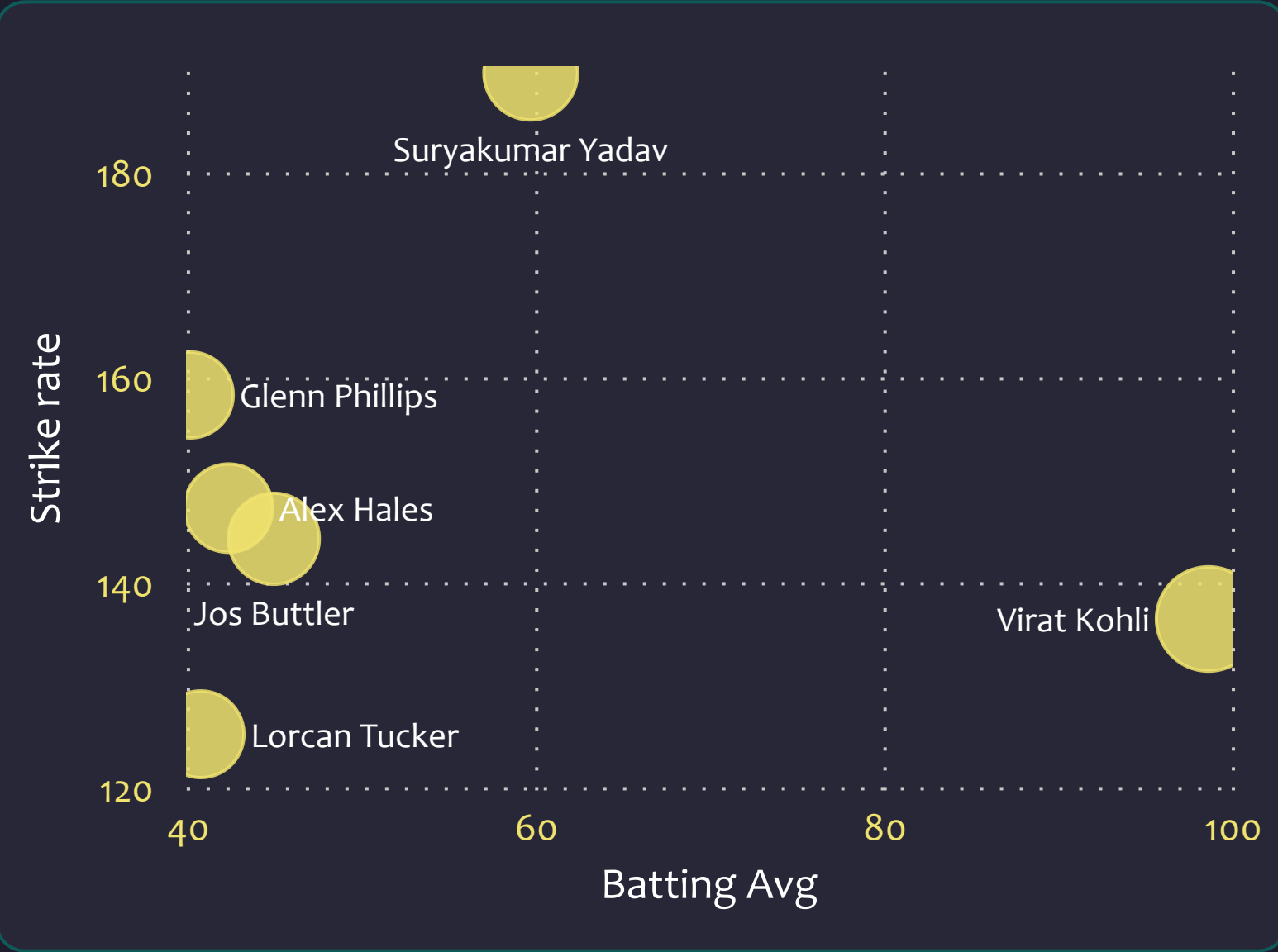
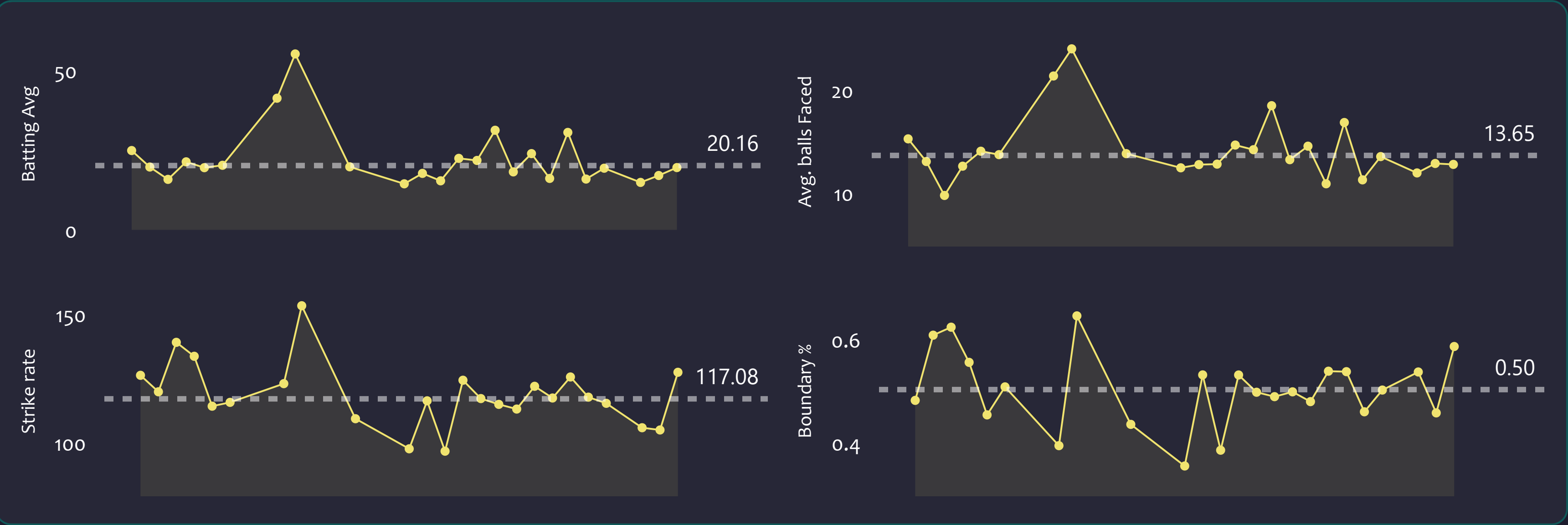
All Rounders / Middle Order

Qualifier

Super 12

Select Player(s) by clicking the player's name to see their individual or combined strength.

Name	Team	Batting Style	Innings Batted	Total Runs	Avg. balls Faced	Strike rate	Batting Avg	Batting Position	Boundary %
Virat Kohli	India	Right hand Bat	6	296	36.17	136.41	98.67	3.00	0.50
Suryakumar Yadav	India	Right hand Bat	6	239	21.00	189.68	59.75	4.00	0.66
Lorcan Tucker	Ireland	Right hand Bat	7	204	23.29	125.15	40.80	3.00	0.49
Glenn Phillips	New Zealand	Right hand Bat	5	201	25.40	158.27	40.20	4.00	0.62
Daryl Mitchell	New Zealand	Right hand Bat	4	109	21.25	128.24	54.50	6.00	0.24



Power Hitters

Middle Order

Finishers

All Rounders

Fast Bowlers

Select Player(s) by clicking the player’s name to see their individual or combined strength.

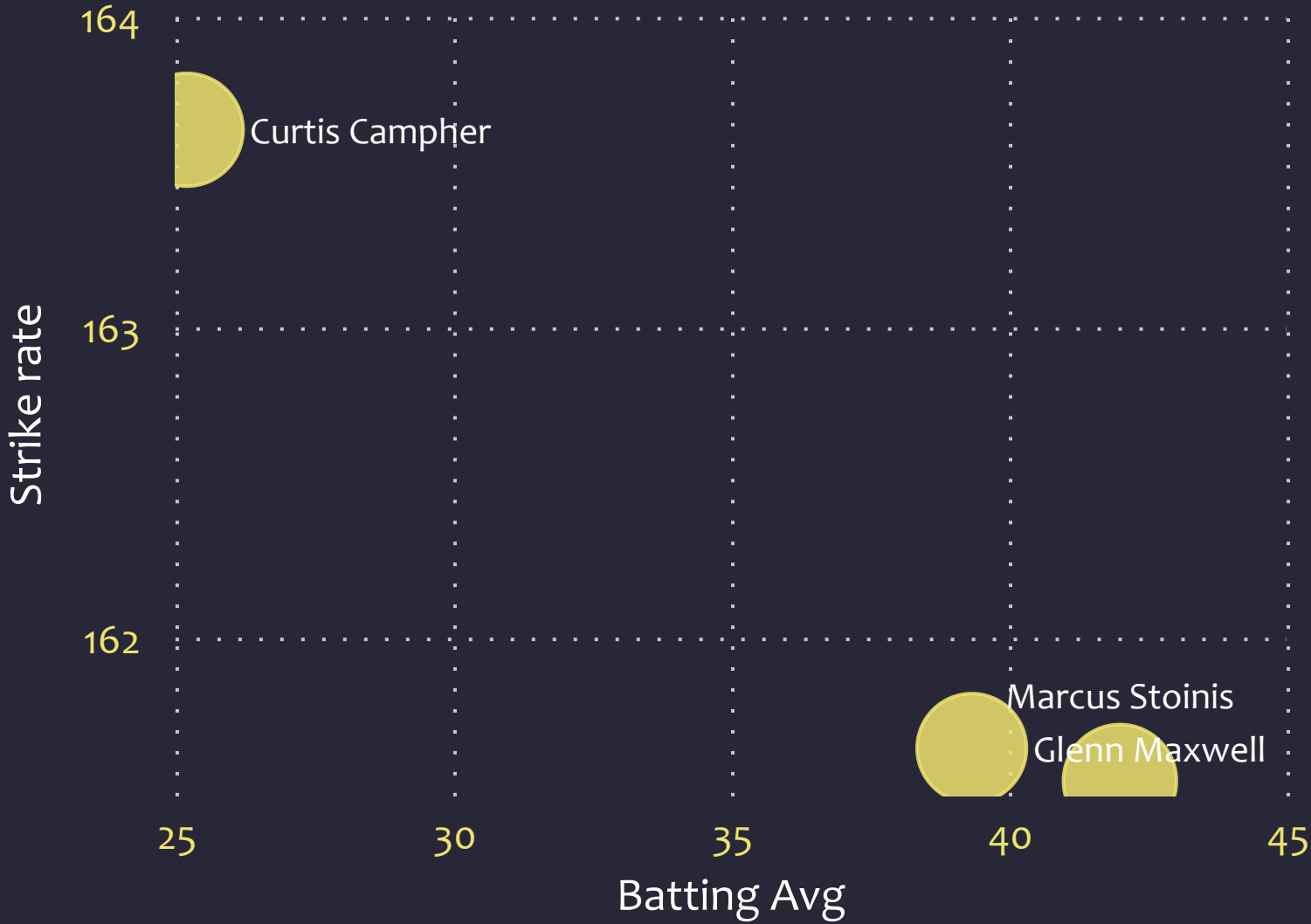
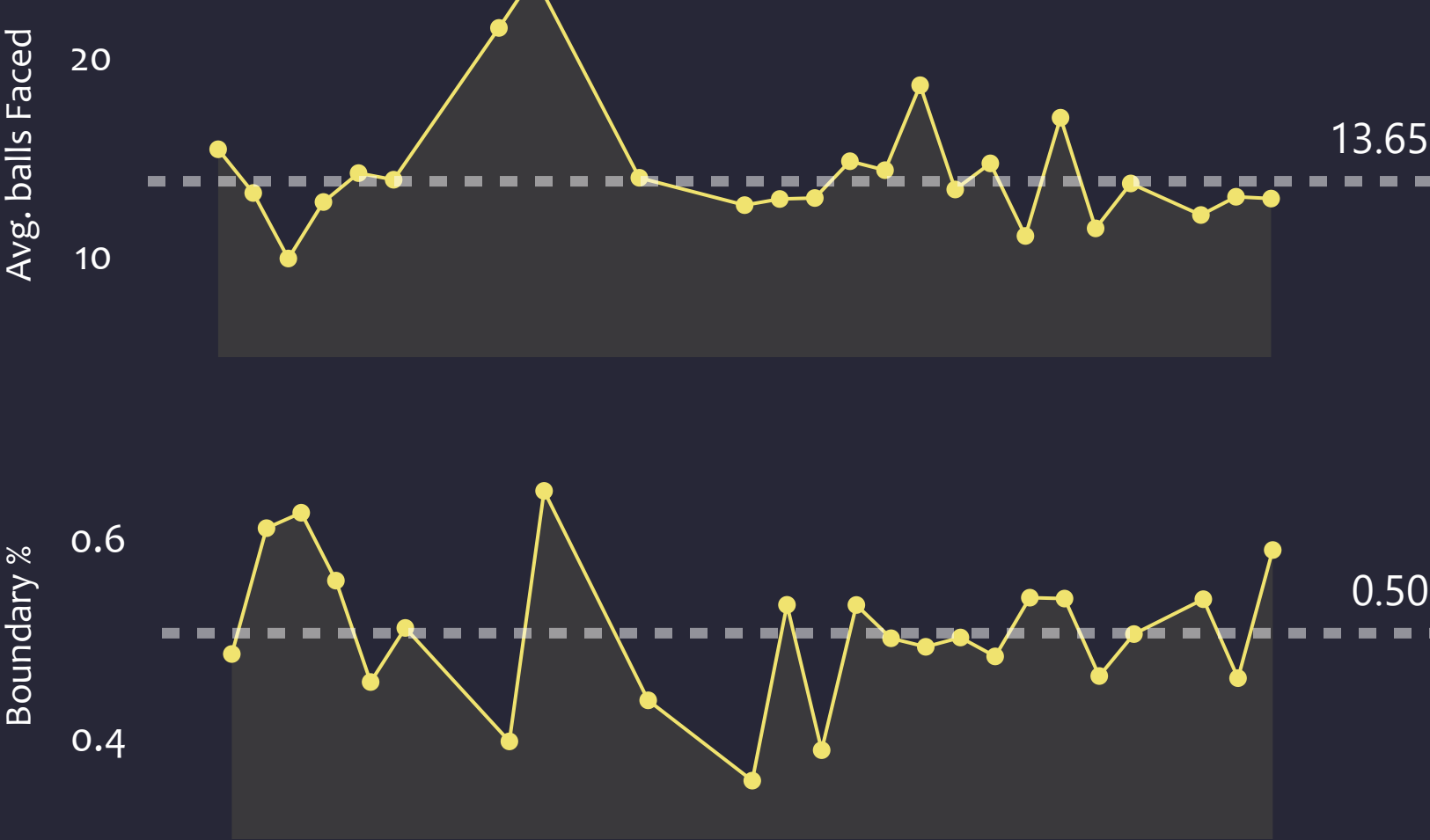
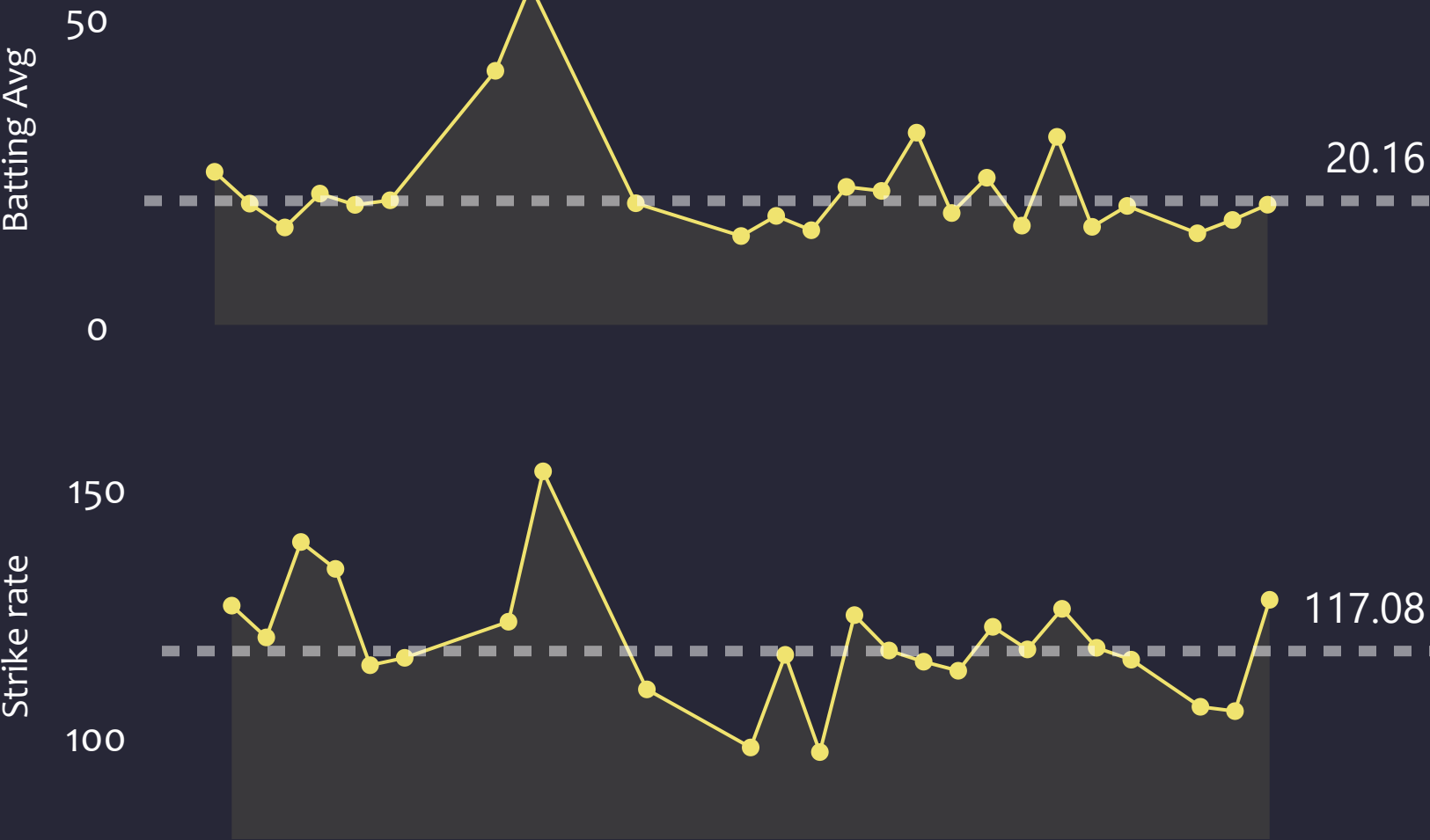


Finishers / Lower Order

Qualifier

Super 12

Name	Team	Batting Style	Total Innings Batted	Total Runs	Total Balls Faced	Strike rate	Batting Avg	Batting Position	Boundary %	Wickets	Eco	Balls Bowled	Bowling Strike Rate	Avg. balls Faced
Sikandar Raza	Zimbabwe	Right hand Bat	8	219	148	147.97	27.38	5.00	0.59	10	6.50	144	14.40	18.50
Curtis Campher	Ireland	Right hand Bat	6	126	77	163.64	25.20	6.00	0.48	2	9.25	48	24.00	12.83
Marcus Stoinis	Australia	Right hand Bat	4	126	78	161.54	42.00	5.00	0.65	1	9.67	54	54.00	19.50
Glenn Maxwell	Australia	Right hand Bat	4	118	73	161.64	39.33	5.00	0.68	3	6.00	19	6.33	18.25



Power Hitters

Middle Order

Finishers

All Rounders

Fast Bowlers



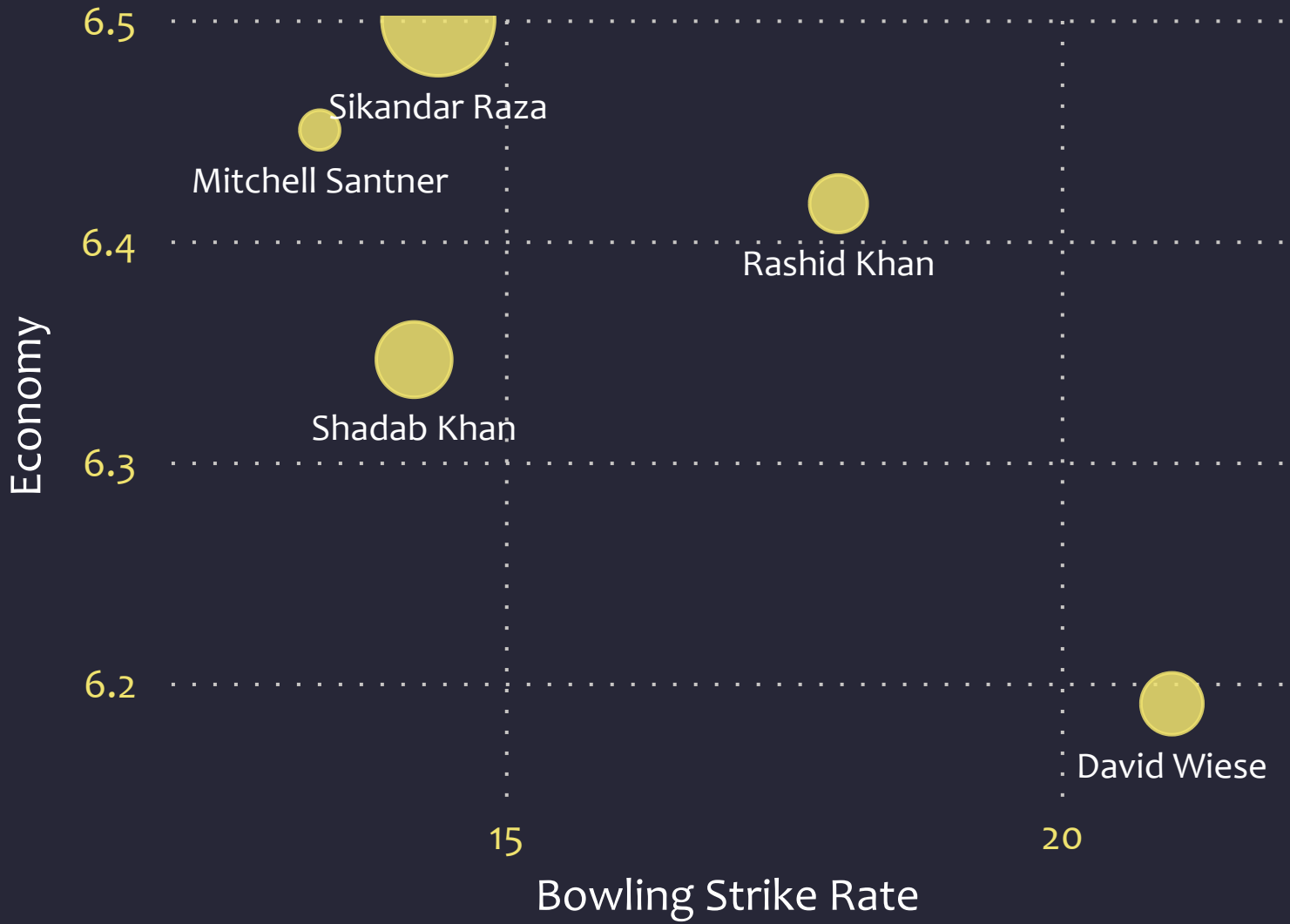
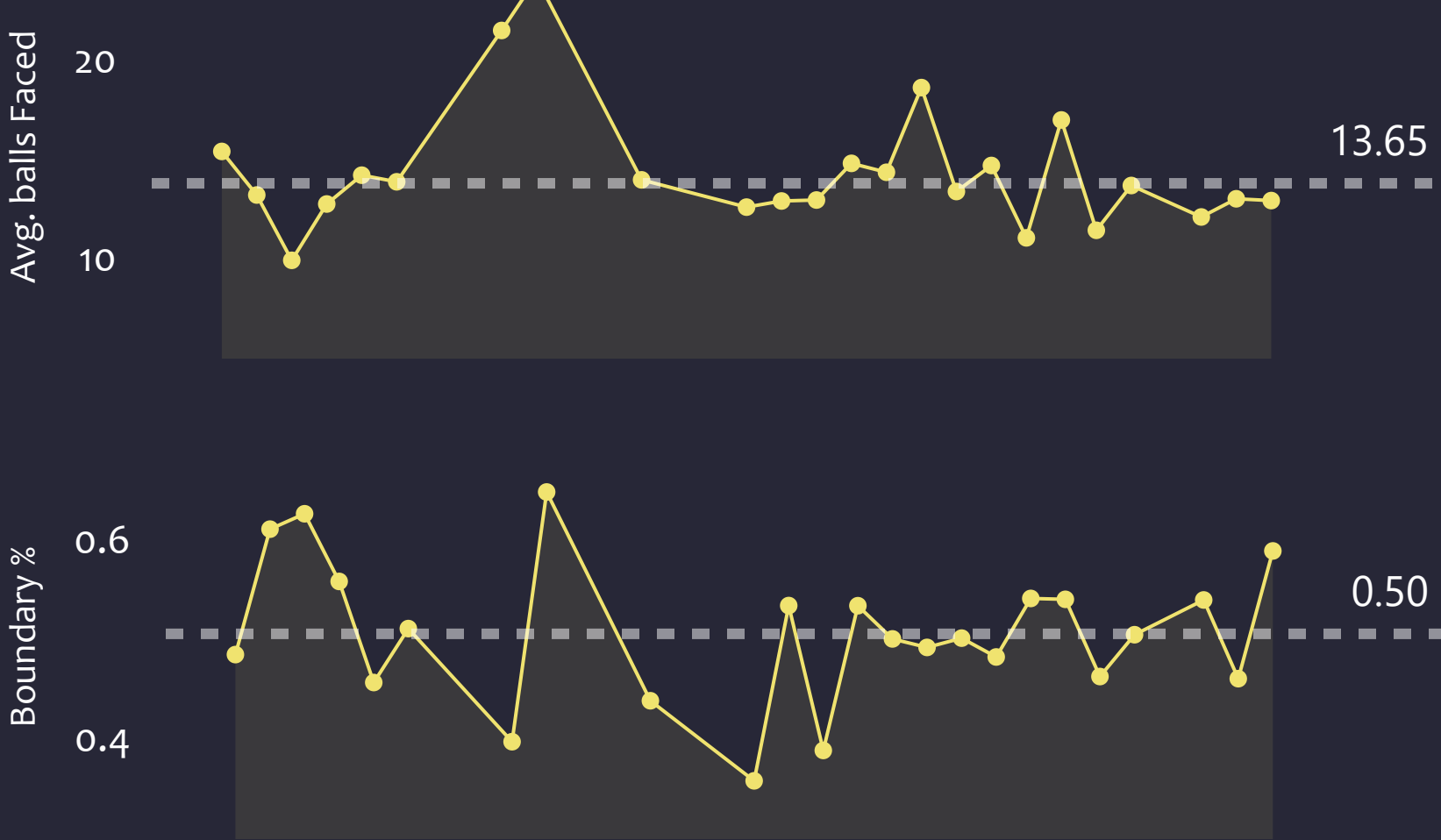
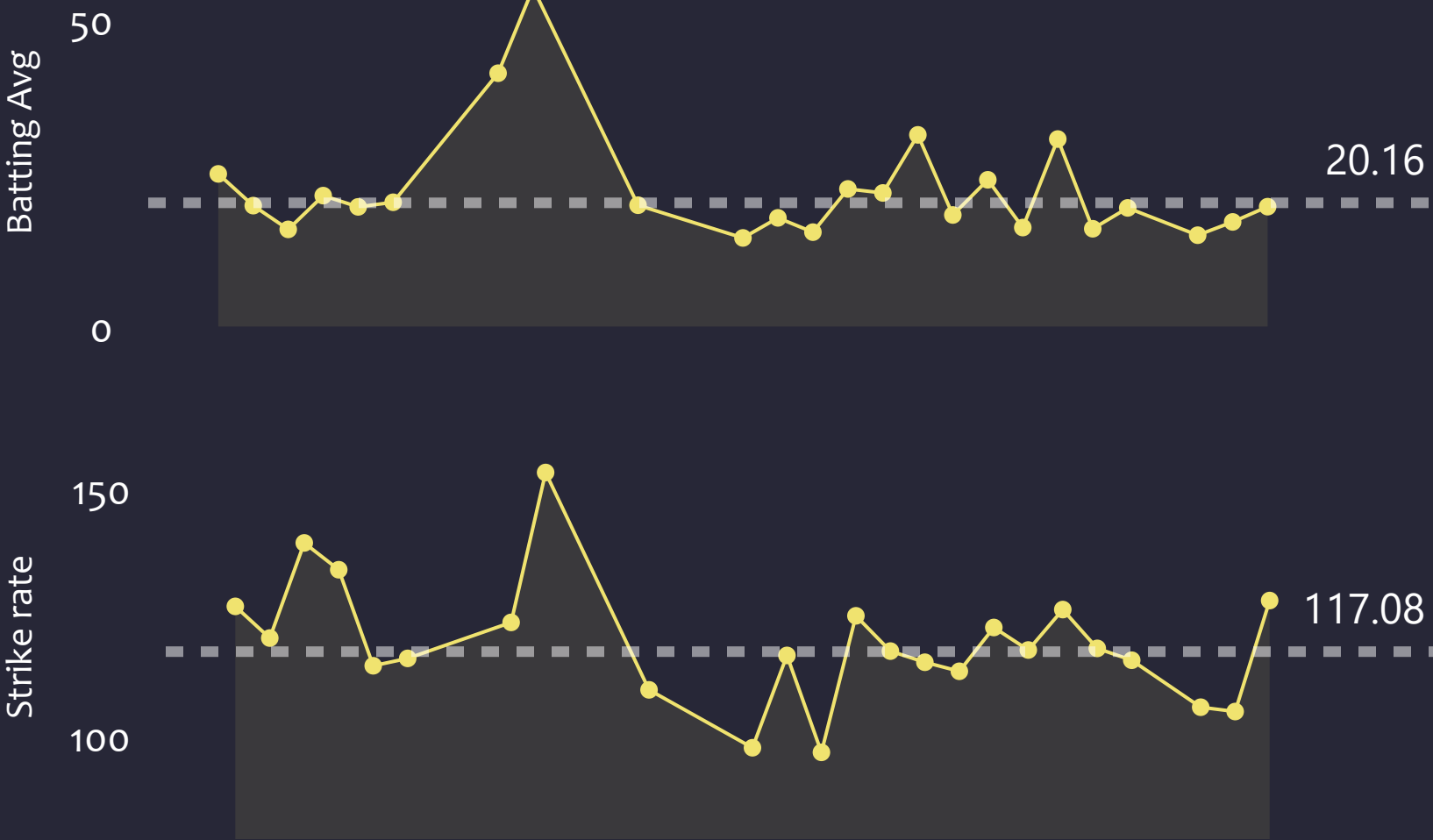
All Rounders / Lower Middle Order

Qualifier

Super 12

Select Player(s) by clicking the player's name to see their individual or combined strength.

Name	Team	Batting Style	Bowling Style	Innings Batted	Total Runs	Innings Bowled	S/R	Batting Avg	Wickets	Economy	Balls Bowled	Bowling S/R	Maiden	Batting Position
Sikandar Raza	Zimbabwe	Right hand Bat	Right arm Offbreak	8	219	8	147.97	27.38	10	6.50	144	14.40	0	5.00
Shadab Khan	Pakistan	Right hand Bat	Legbreak	6	98	7	168.97	24.50	11	6.35	156	14.18	0	6.00
Rashid Khan	Afghanistan	Right hand Bat	Legbreak Googly	3	57	3	178.13	28.50	4	6.42	72	18.00	0	8.00
Mitchell Santner	New Zealand	Left hand Bat	Slow Left arm Orthodox	3	27	5	168.75	27.00	9	6.45	120	13.33	0	7.00





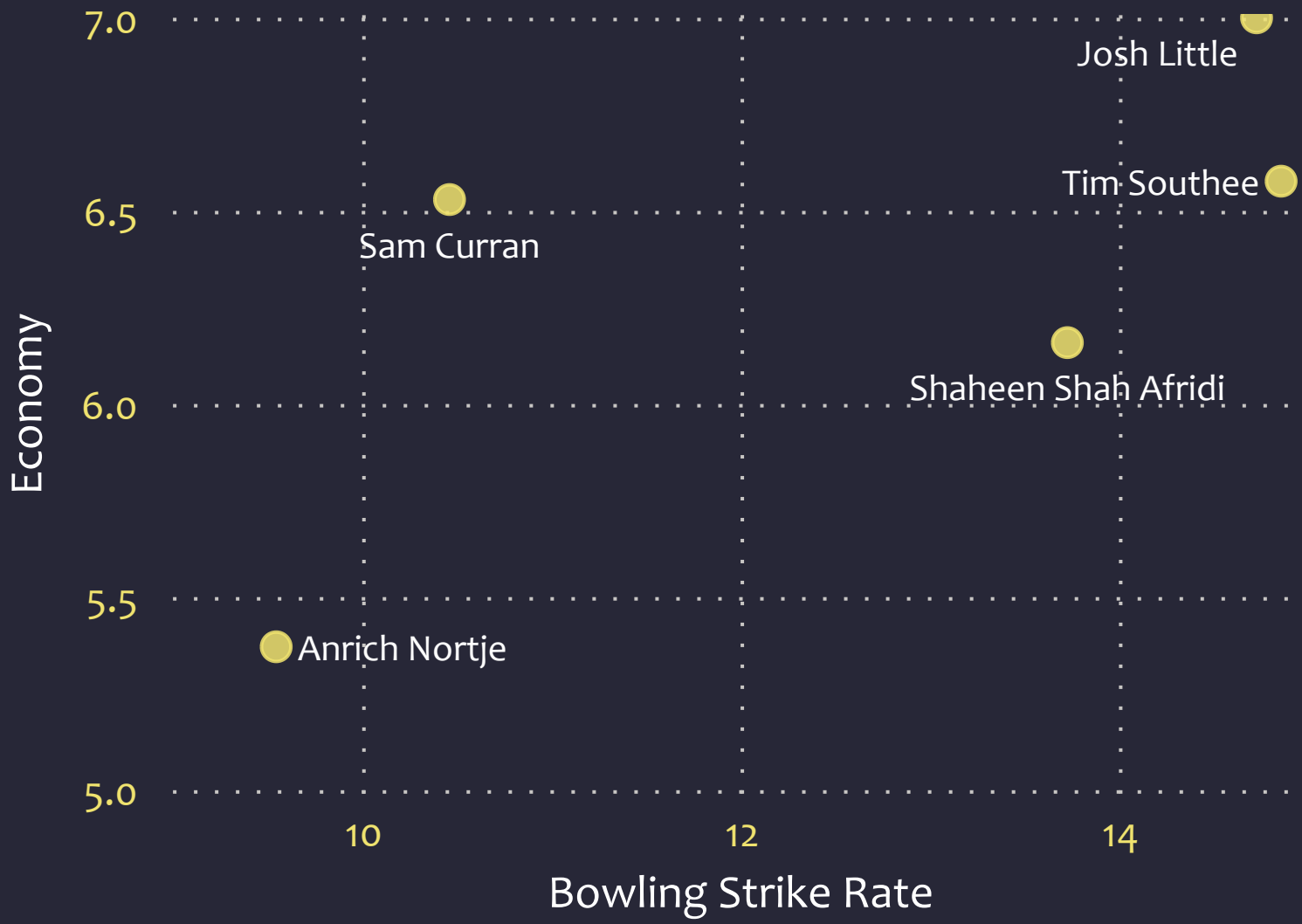
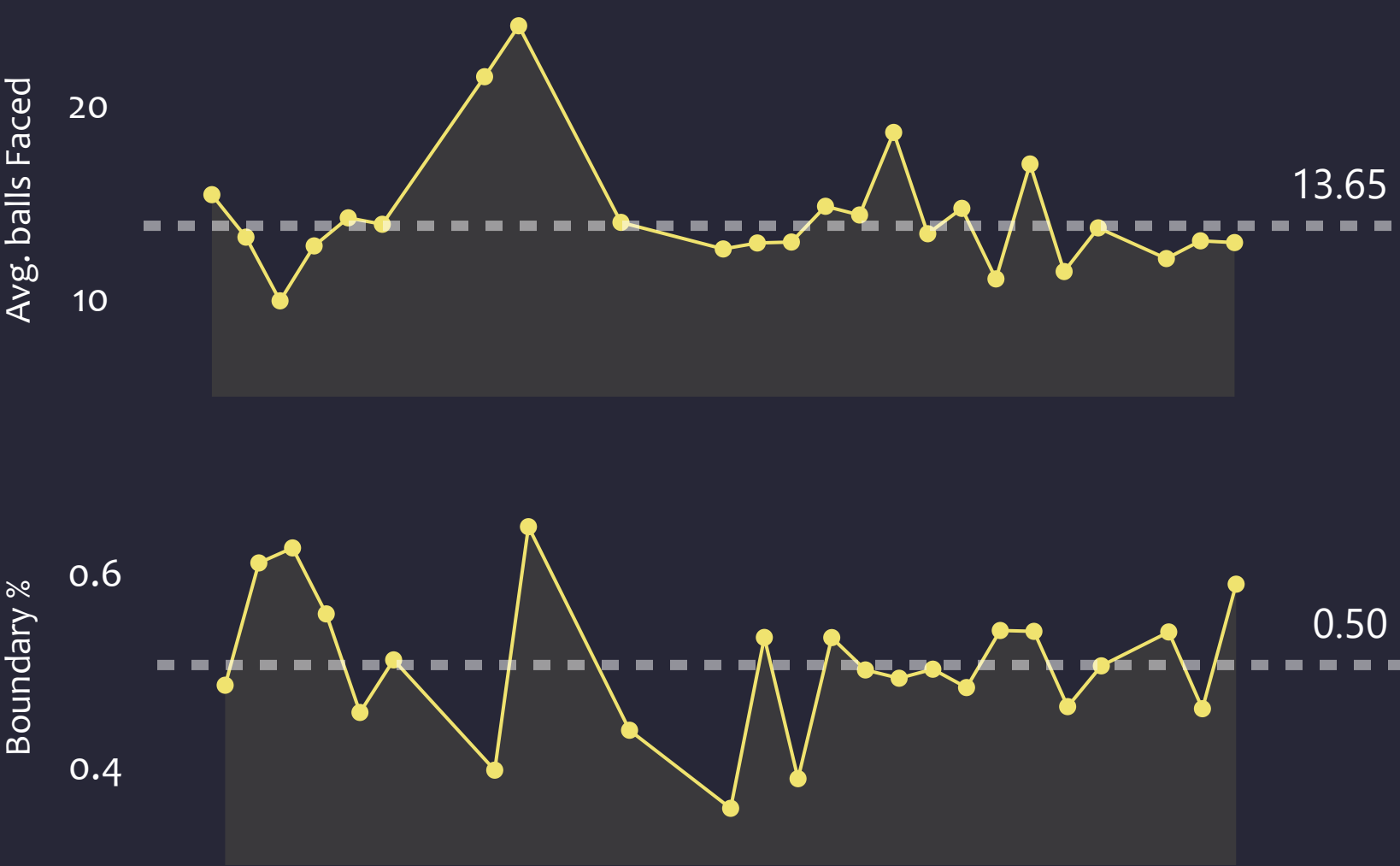
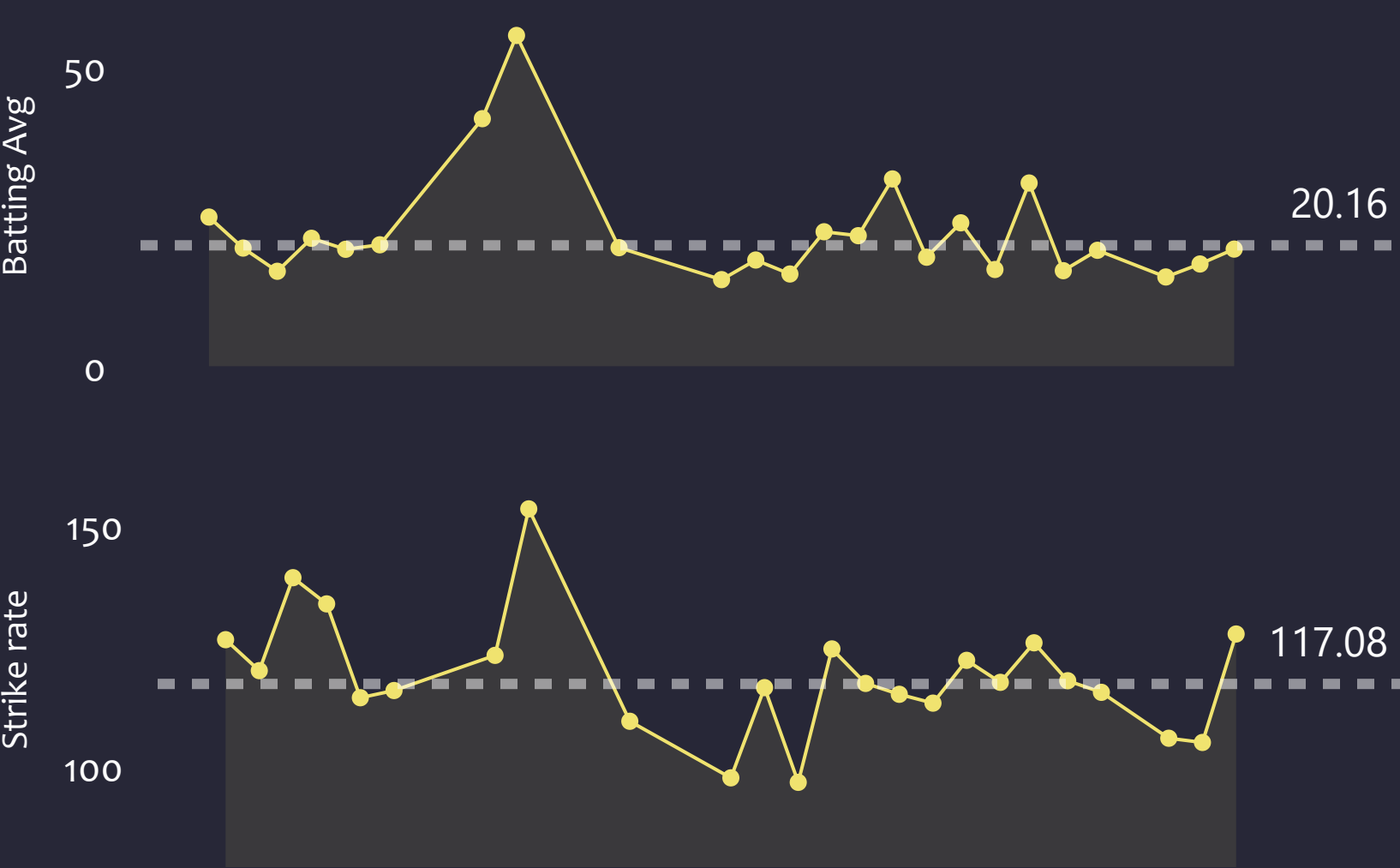
Specialist Fast Bowlers / Tail End

Qualifier

Super 12

Select Player(s) by clicking the player's name to see their individual or combined strength.

Name	Team	Bowling Style	Innings Bowled	Runs Conceded	Wickets	Bowling Average	Balls Bowled	Economy	Bowling S/R	Dot ball %
Josh Little	Ireland	Left arm Fast medium	7	189	11	17.18	162	7.00	14.73	0.42
Shaheen Shah Afridi	Pakistan	Left arm Fast	7	155	11	14.09	151	6.16	13.73	0.46
Sam Curran	England	Left arm Medium fast	6	148	13	11.38	136	6.53	10.46	0.49
Tim Southee	New Zealand	Right arm Medium fast	5	114	7	16.29	104	6.58	14.86	0.50
Anrich Nortje	South Africa	Right arm Fast	5	94	11	8.55	105	5.37	9.55	0.55





Allrounder

Aaron Finch

Afghanistan

20.16

Batting Avg

0.50

Boundary %

13.65

Avg. balls Faced

117.08

Strike rate

Batting
AVG.

T20I # 1823	T20I # 1825	T20I # 1826	T20I # 1828	T20I # 1830	T20I # 1832	T20I
15.12	13.67	17.27	18.13	21.18	11.83	

Boundary
%

T20I # 1823	T20I # 1825	T20I # 1826	T20I # 1828	T20I # 1830	T20I # 1832	T20I
0.39	0.31	0.54	0.52	0.33	0.45	

Avg. Balls
Faced

T20I # 1823	T20I # 1825	T20I # 1826	T20I # 1828	T20I # 1830	T20I # 1832	T20I
12.32	12.58	12.83	12.68	15.87	10.62	

Strike
Rate

T20I # 1823	T20I # 1825	T20I # 1826	T20I # 1828	T20I # 1830	T20I # 1832	T20I
109.83	85.77	112.12	120.33	97.90	95.52	

Select Your Final 12

- ☒ Aaron Finch
- ☒ Aayan Afzal Khan
- ☒ Adam Zampa
- ☒ Adil Rashid
- ☒ Afif Hossain
- ☒ Ahmed Raza
- ☒ Aiden Markram
- ☒ Akeal Hosein
- ☒ Alex Hales
- ☒ Alishan Sharafu
- ☒ Alzarri Joseph
- ☒ Andy Balbirnie
- ☐ Anrich Nortje
- ☐ Arshdeep Singh
- ☐ Aryan Lakra
- ☐ Ashton Agar
- ☐ Asif Ali
- ☐ Axar Patel
- ☐ Azmatullah Omarzai
- ☐ Babar Azam
- ☐ Barry McCarthy

Name	Team	Playing Role	Batting Style	Bowling Style	Batting Avg	Strike rate	Economy	Bowling Strike Rate	Bowling Average	Batting Order
▼										
Andy Balbirnie	Ireland	Batter	Right hand Bat	Right arm Offbreak	21.86	124.39				
Alzarri Joseph	West Indies	Bowler	Right hand Bat	Right arm Fast	0.00	0.00	6.92	12.00	13.83	
Alishan Sharafu	U.A.E.	Opening Batter	Right hand Bat	Right arm Medium	4.00	100.00				
Alex Hales	England	Opening Batter	Right hand Bat	Right arm Medium	42.40	147.22				2
Akeal Hosein	West Indies	Bowler	Left hand Bat	Slow Left arm Orthodox	24.00	126.32	7.83	36.00	47.00	
Aiden Markram	South Africa	Opening Batter	Right hand Bat	Right arm Offbreak	24.75	125.32	7.00	18.00	21.00	
Ahmed Raza	U.A.E.	Bowler	Right hand Bat	Slow Left arm Orthodox			9.00	0.00	0.00	
Afif Hossain	Bangladesh	Allrounder	Left hand Bat	Right arm Offbreak	23.75	125.00	11.00	6.00	11.00	
Adil Rashid	England	Bowler	Right hand Bat	Legbreak			6.13	36.00	36.75	
Adam Zampa	Australia	Bowler	Right hand Bat	Legbreak Googly	1.00	33.33	6.67	14.40	16.00	
Aayan Afzal Khan	U.A.E.	Bowling Allrounder	Right hand Bat	Slow Left arm Orthodox	12.00	85.71	4.75	24.00	19.00	
Aaron Finch	Australia	Top order Batter	Right hand Bat	Slow Left arm Orthodox	53.50	110.31				
Total	Australia	Allrounder	Left hand Bat	Legbreak	25.68	125.26	6.62	20.86	23.00	2