

# Credit Card Transaction Report

Revenue  
55.32M

Total Amount  
45M

Total Interest  
7.84M

Total Transaction  
656K

Week\_Start\_Date  
All

F M


Q2 Q3 Q1 Q4

Card\_Category  
All

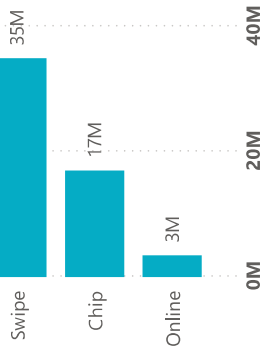
IncomeGroup  
All

Card_Category	Sum of Revenue	Sum of Total_Trans_Amt	Sum of Interest_Earned
Blue	4,61,39,397.74	36957875	64,95,887.74
Gold	24,54,072.16	2024078	3,73,784.16
Platinum	11,35,608.05	953314	1,61,629.05
Silver	55,86,332.28	4586746	8,12,081.28

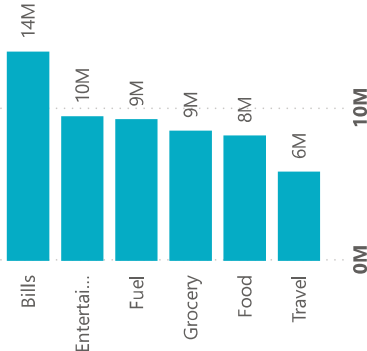
QTR Revenue and Total trans count



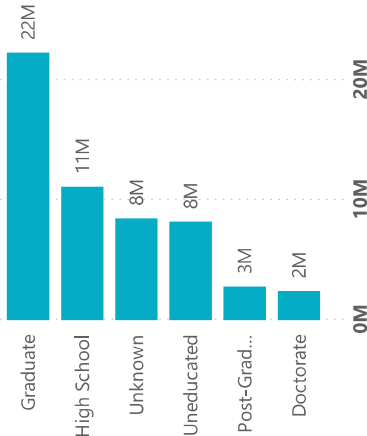
Revenue by Expenditure Type



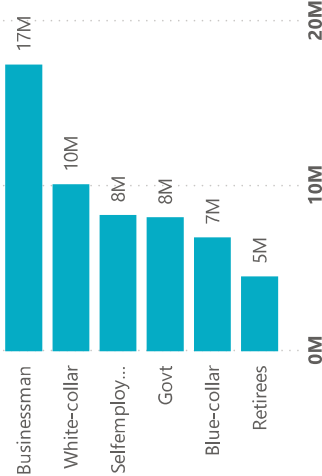
Revenue by Exp Type



Revenue by Education Level



Revenue by Job Type



Revenue by Card Type

