

Credit Card Transaction Report

Total Intrest

8M

Total Revenue

55M

Total Transaction

45M

Trans count

656K

Card_Category	Sum of Revenue	Sum of Total_Trans_Amt	Sum of Interest_Earned
---------------	----------------	------------------------	------------------------

Blue	46139398	36957875	64,95,887.74
------	----------	----------	--------------

Gold	2454072	2024078	3,73,784.16
------	---------	---------	-------------

Platinum	1135608	953314	1,61,629.05
----------	---------	--------	-------------

Silver	5586332	4586746	8,12,081.28
--------	---------	---------	-------------

Total	55315410	44522013	78,43,382.23
-------	----------	----------	--------------

Q4

Q3

Q2

Q1

Week_Start_Date

All

F

M

Silver

Blue

Gold

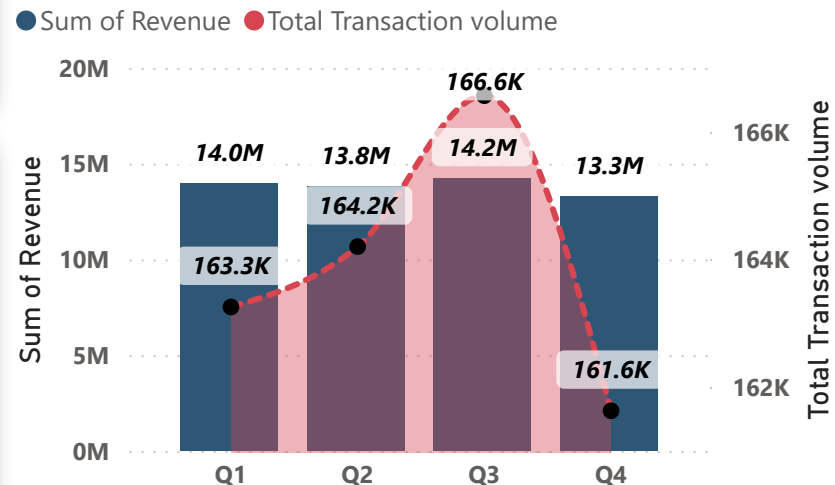
Platinum

LOW

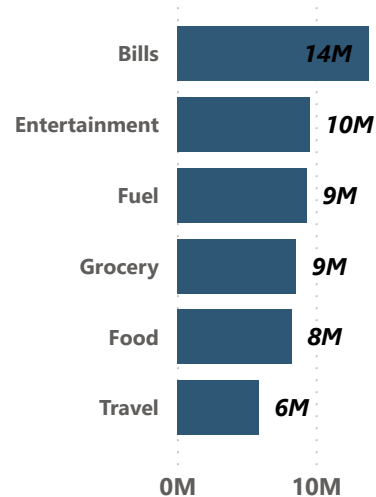
MEDIUM

HIGH

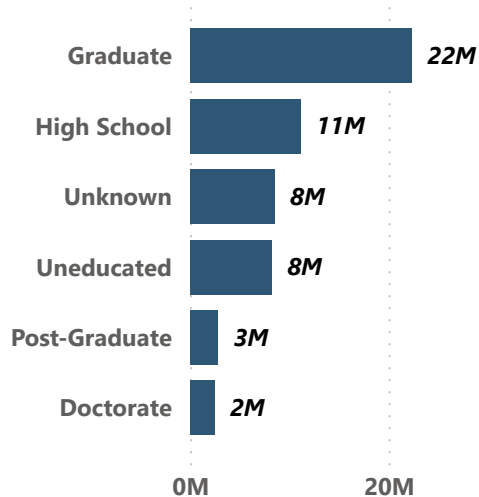
Qtr Revenue and total Transaction amount



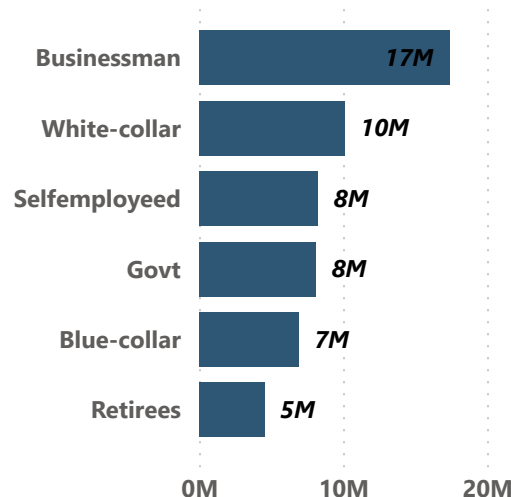
Sum of Revenue by Exp Type



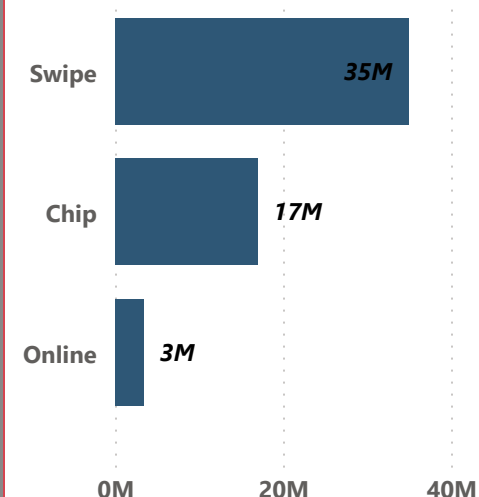
Sum of Revenue by Education_Level



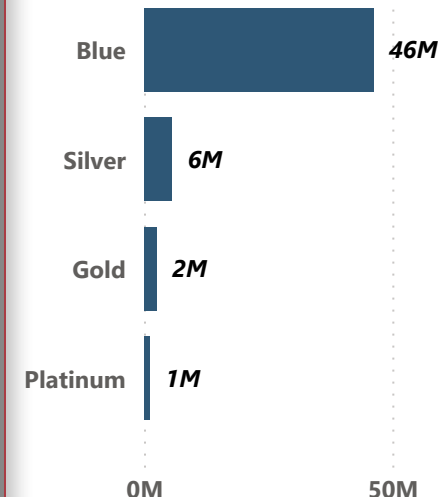
Sum of Revenue by Customer_Job



Sum of Revenue by Use Chip



Revune by Card Category



Credit Card Customer Report

Total Intrest

8M

Total Revenue

55M

Sum of Income

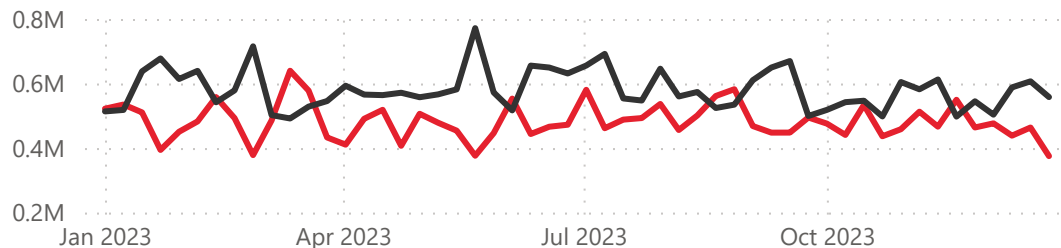
576M

CSS

3.2

Revenue by Week

Gender ● F ● M



Q4

Q3

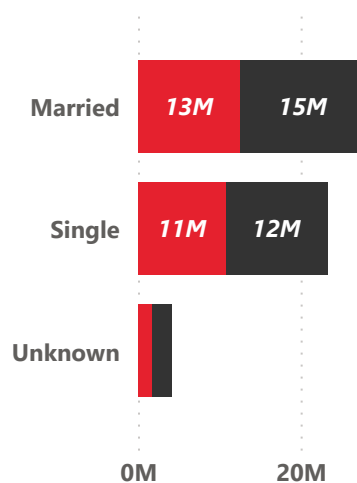
Q2

Q1

Week_Start_Date

All

Revenue by Marital status



Revenue by Gender



Silver

Blue

Gold

Platin...

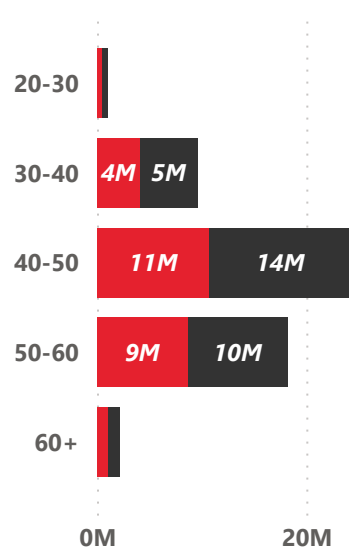
Swipe

Online

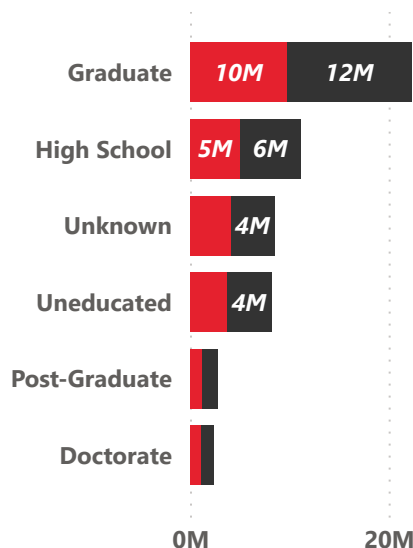
Chip

Customer_Job	Sum of Revenue	Sum of Income	Sum of Interest_Earned
Businessman	17387832	186959919	25,39,390.31
White-collar	10114656	103930055	14,41,073.93
Govt	8111701	88773989	11,60,016.37
Selfemployee	8261758	75313288	11,19,741.81
Total	55315410	575914439	78,43,382.23


Revenue by Age Group



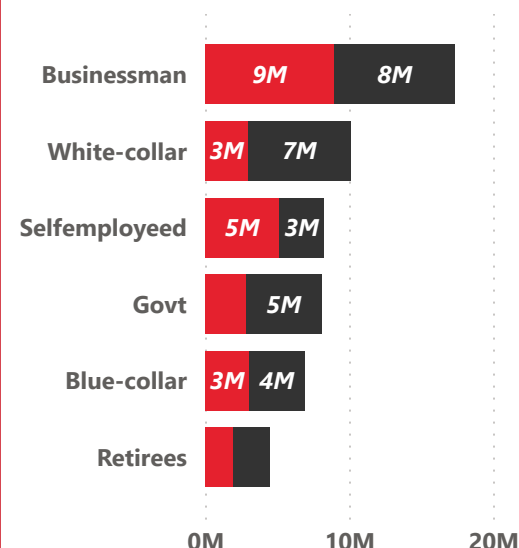
Revenue by Education Level



Revenue by Income Group



Revenue by Customer Job



Revenue by State

