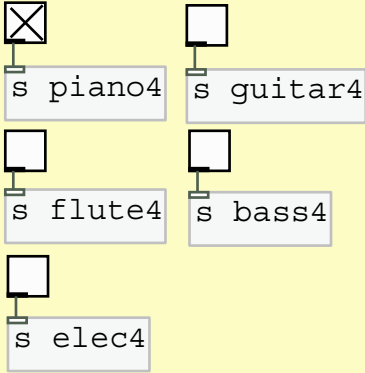


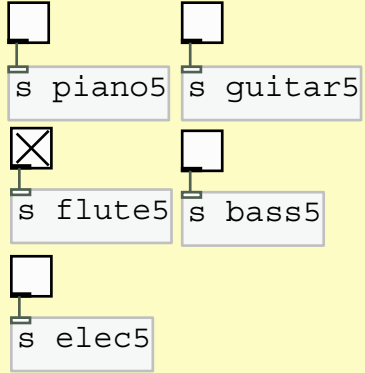
INSTRUMENT_ASSIGNMENT

Ring Finger Instrument(s)



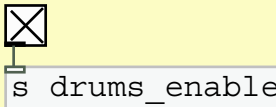
The diagram shows five instrument assignments for the Ring Finger. Each assignment consists of a square icon with a small 't' at the bottom, connected by a vertical line to a light blue box containing the instrument name. The assignments are: piano4, guitar4, flute4, bass4, and elec4.

Pinky Finger Instrument(s)




The diagram shows five instrument assignments for the Pinky Finger. Each assignment consists of a square icon with a small 't' at the bottom, connected by a vertical line to a light blue box containing the instrument name. The assignments are: piano5, guitar5, flute5, bass5, and elec5.

Drum Kit Enable



The diagram shows one assignment for the Drum Kit Enable. It consists of a square icon with an 'X' inside, connected by a vertical line to a light blue box containing the text 's drums_enable'.

Clap Bass Hit Enable



The diagram shows one assignment for the Clap Bass Hit Enable. It consists of a square icon with an 'X' inside, connected by a vertical line to a light blue box containing the text 's clap_bass_enable'.