

Country

All

\$104.44

Average of adr

367.94K

Total Nights

25.80%

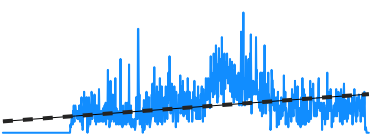
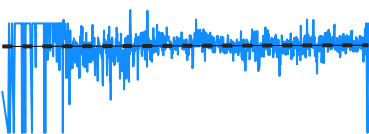
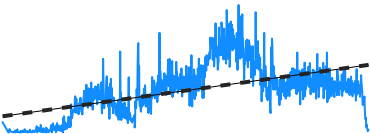
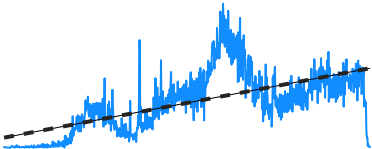
Discount

8.69K

required\_car\_parking\_spaces

\$10.23M

Revenue

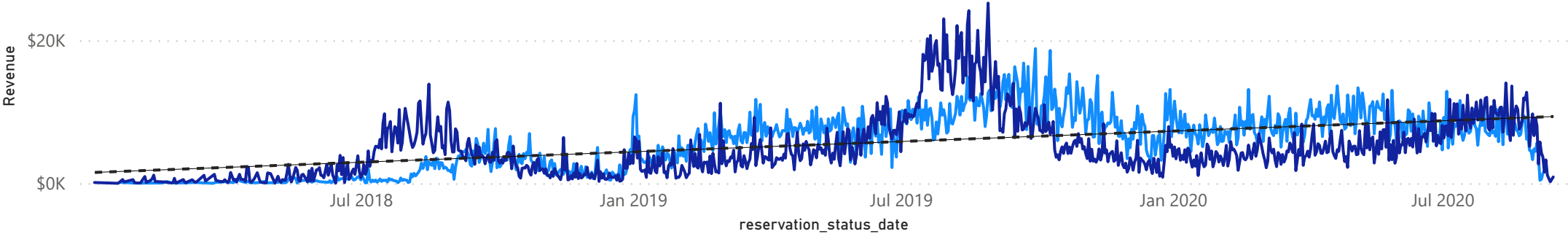


Revenue by reservation\_status\_date and Hotel

Hotel City Hotel Resort Hotel

Hotel

All



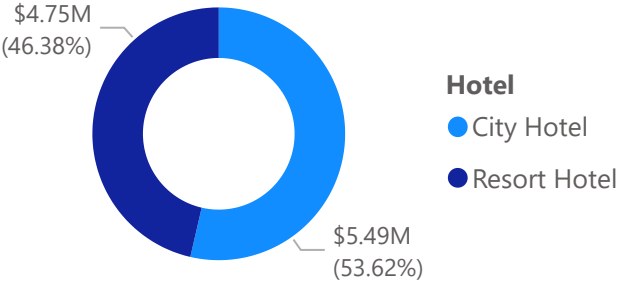
Year	Revenue	required_car_parking_spaces	Parking Percentage
+ 2019	\$5,490,161.455500021	5,161.00	2.50%
+ 2018	\$1,228,662.336500015	1,283.00	2.49%
+ 2020	\$3,512,222.125499912	2,248.00	2.05%
Total	\$10,231,045.91749995	8,692.00	2.36%

reservation\_status\_date

02/01/2018

14/09/2020

Revenue by Hotel



Country

All

\$108.67

187.50K

26.70%

2.10K

Average of adr

Total Nights

Discount

required\_car\_parking\_spaces

\$5.49M

Revenue

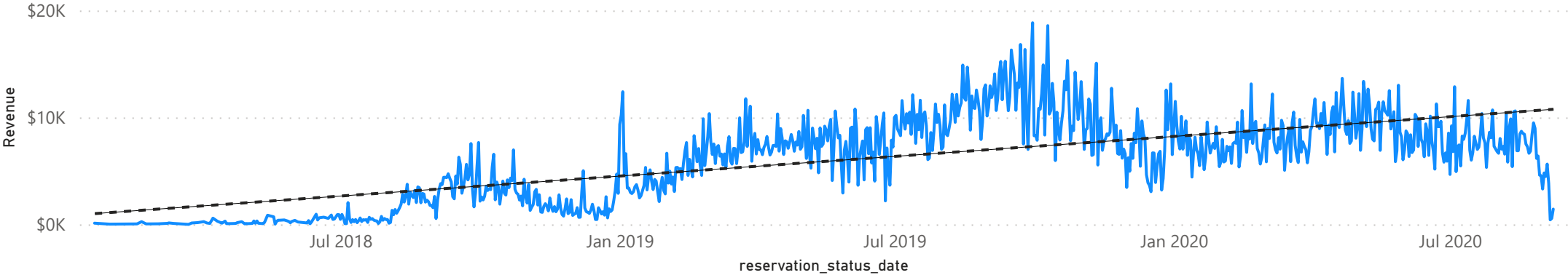
Revenue by reservation\_status\_date and Hotel

Hotel

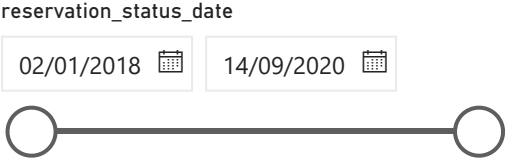
City Hotel

Hotel

All



Year	Revenue	required_car_parking_spaces	Parking Percentage
2019	\$3,035,949.013499984	1,384.00	1.29%
City Hotel	\$3,035,949.013499984	1,384.00	1.29%
2018	\$425,842.4950000025	185.00	0.95%
City Hotel	\$425,842.4950000025	185.00	0.95%
2020	\$2,023,758.283499975	532.00	0.88%
City Hotel	\$2,023,758.283499975	532.00	0.88%
Total	\$5,485,549.791999961	2,101.00	1.12%



Revenue by Hotel

