

BANK LOAN REPORT | SUMMARY



Total Loan Applications

38.6K

MTD

4.3K

MoM

6.9%

Total Funded Amount

\$435.8M

MTD

\$54M

MoM

13%

Total Amount Received

\$473.1M

MTD

\$58.1M

MoM

15.8%

Average Interest Rate

12.0%

MTD

12.4%

MoM

3.5%

Average DTI

13.3%

MTD

13.7%

MoM

2.7%

Menu

Summary

Overview

Details

State

All

Grade

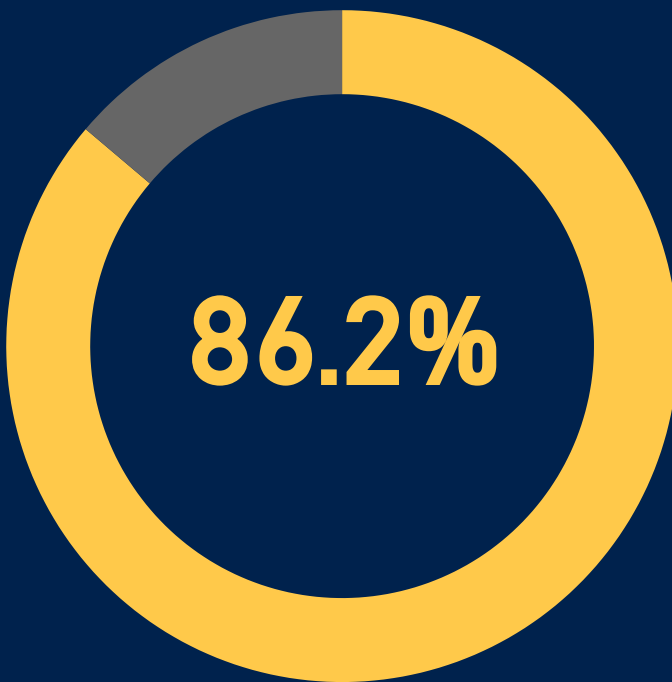
All

Purpose

All

Clear all slicers

Good Loan Issued



Good Loan Applications

33.2K

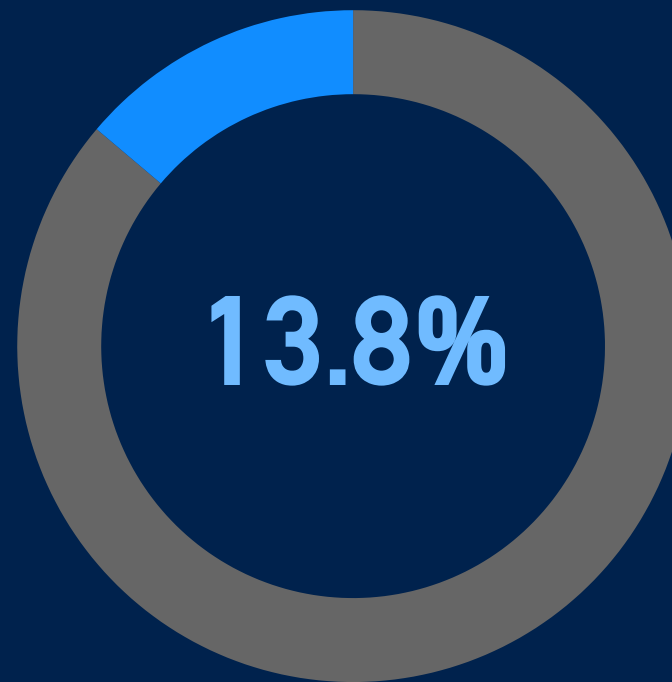
Good Loan Funded Amount

\$370.2M

Good Loan Amount Received

\$435.8M

Bad Loan Issued



Bad Loan Applications

5.3K

Bad Loan Funded Amount

\$65.5M

Bad Loan Amount Received

\$37.3M

Loan Status

Loan Status	Total Loan Applications	Total Funded Amount	Total Amount Received	MTD Funded Amount	MTD Amount Received	Average Interest Rate	Average DTI
Charged Off	5333.0	\$65,532,225.0	\$37,284,763.0	\$8,732,775	\$5,324,211	13.9%	14.0%
Current	1098.0	\$18,866,500.0	\$24,199,914.0	\$3,946,625	\$4,934,318	15.1%	14.7%
Fully Paid	32145.0	\$351,358,350.0	\$411,586,256.0	\$41,302,025	\$47,815,851	11.6%	13.2%
Grand Total	38576.0	\$435,757,075.0	\$473,070,933.0	\$53,981,425	\$58,074,380	12.0%	13.3%



BANK LOAN REPORT | OVERVIEW



Total Loan Applications

38.6K

MTD

MoM

4.3K

6.9%

Total Funded Amount

\$435.8M

MTD

MoM

\$54M

13%

Total Amount Received

\$473.1M

MTD

MoM

\$58.1M

15.8%

Average Interest Rate

12.0%

MTD

MoM

12.4%

3.5%

Average DTI

13.3%

MTD

MoM

13.7%

2.7%

Menu

Summary

Overview

Details

Select Measure

Total Funded Amo... ▾

Grade

All ▾

Purpose

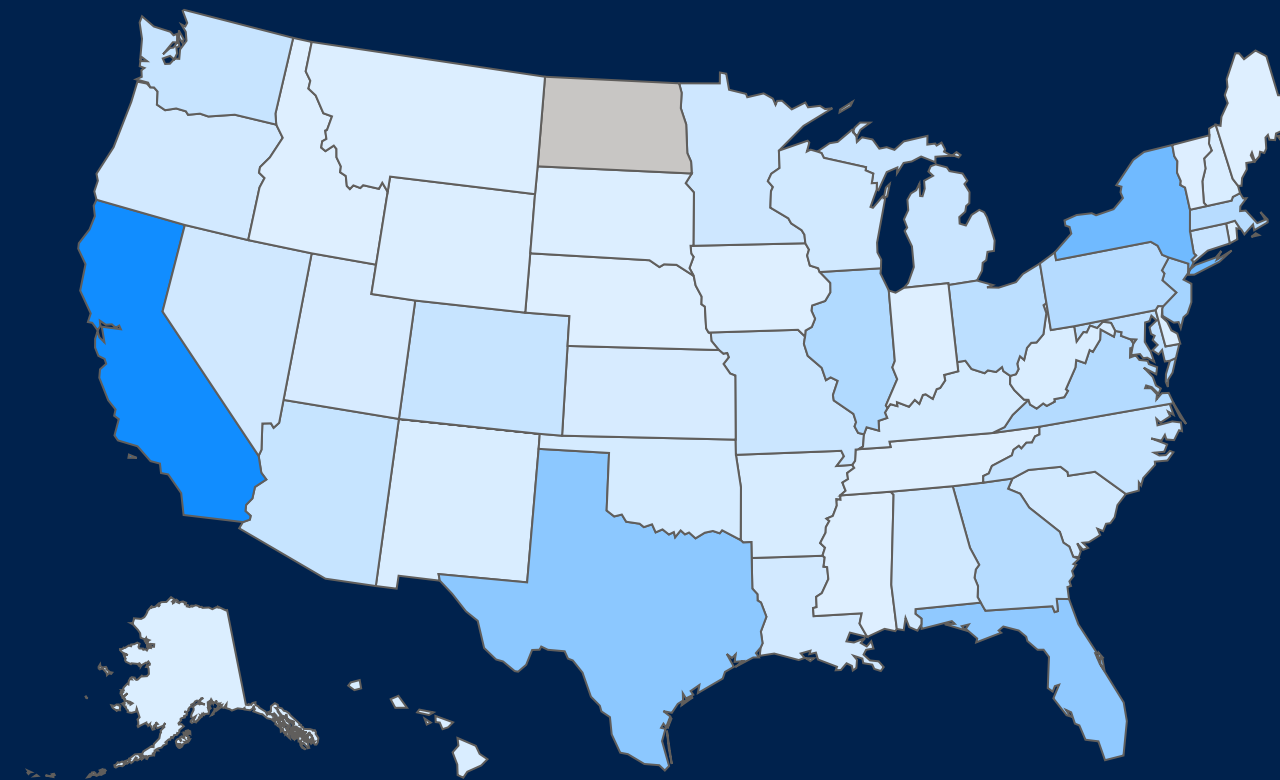
All ▾

Clear all slicers

Total Funded Amount by Month

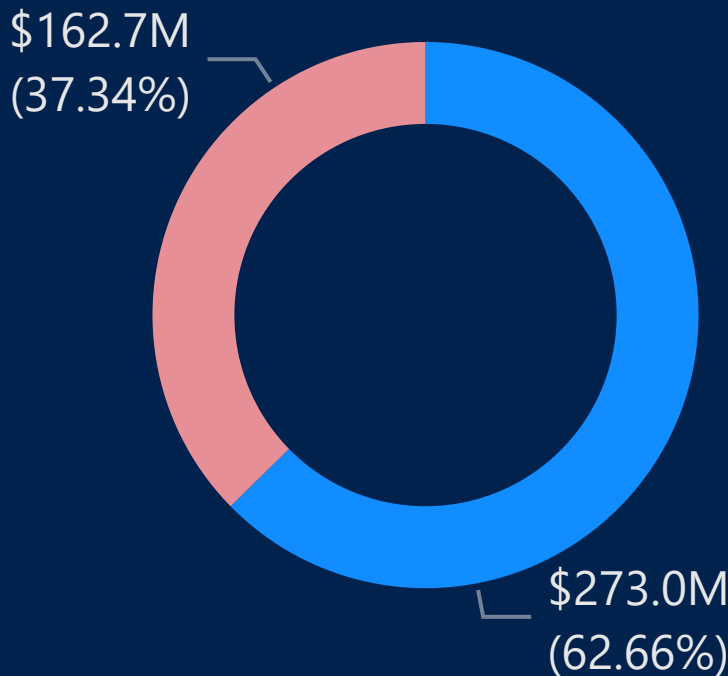


Total Funded Amount by State




Total Funded Amount by Term

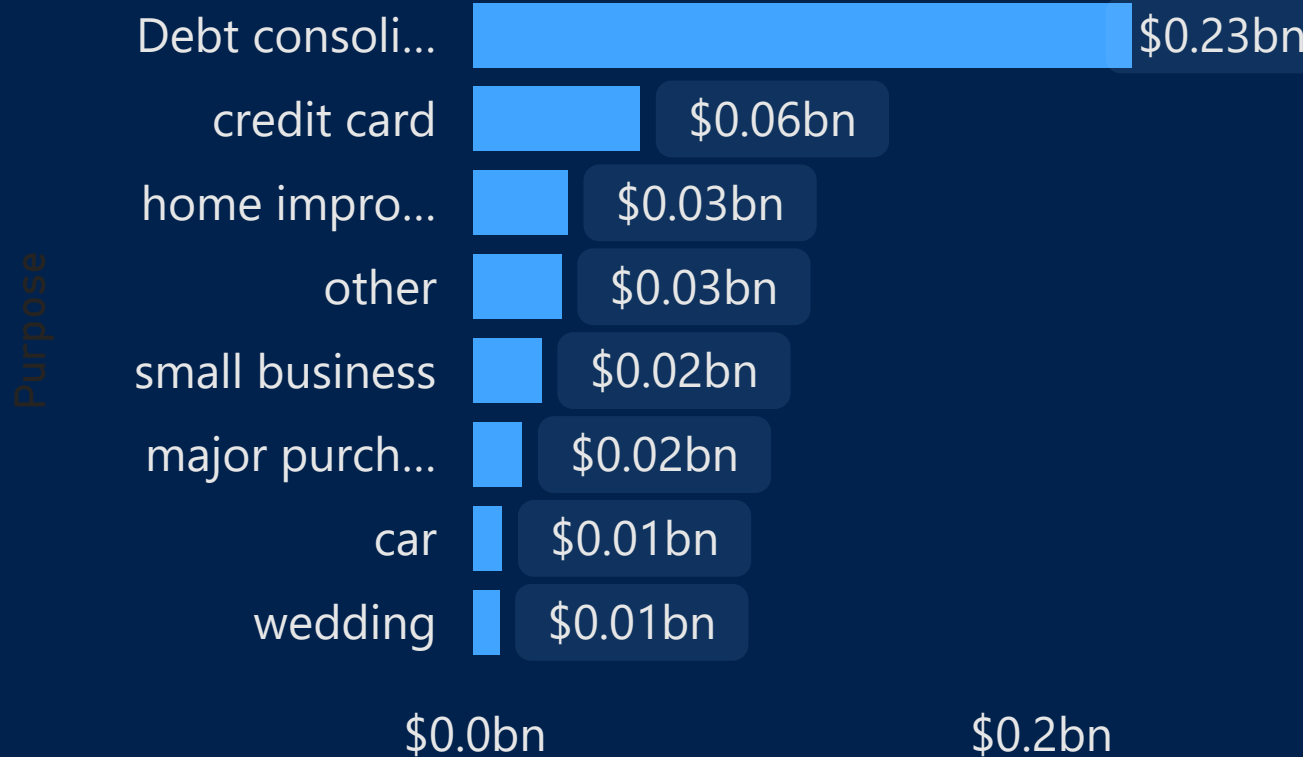
● 36 months ● 60 months



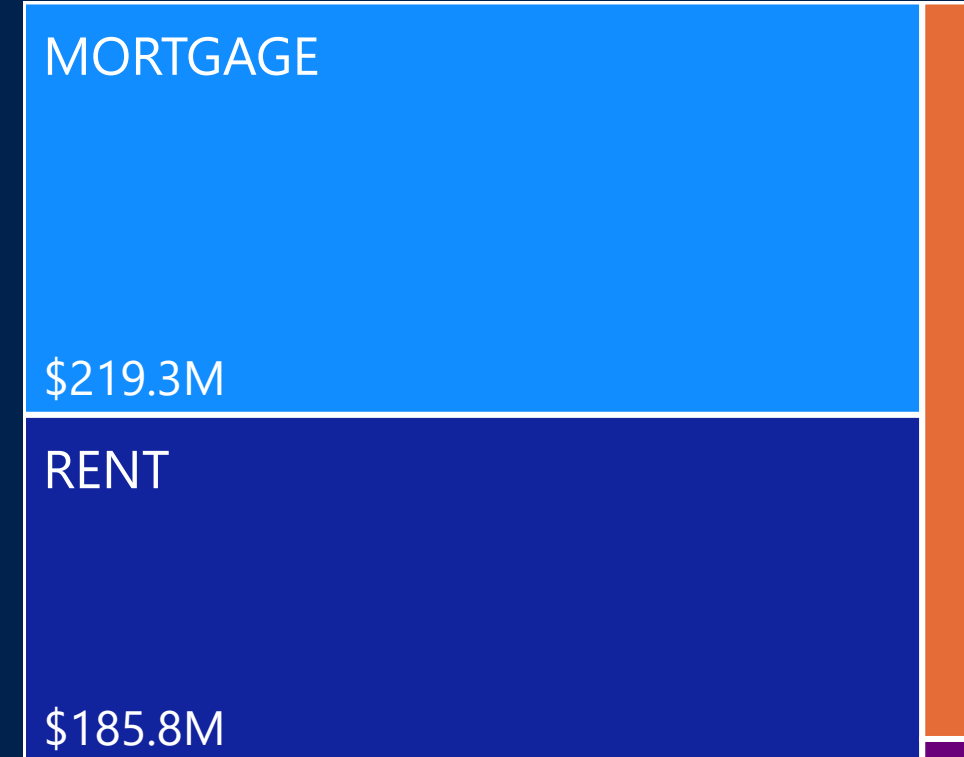
Total Funded Amount by Employee Duration



Total Funded Amount by Purpose



Total Funded Amount by Home Ownership





BANK LOAN REPORT | DETAILS



Total Loan Applications

38.6K

MTD

4.3K

MoM

6.9%

Total Funded Amount

\$435.8M

MTD

\$54M

MoM

13%

Total Amount Received

\$473.1M

MTD

\$58.1M

MoM

15.8%

Average Interest Rate

12.0%

MTD

12.4%

MoM

3.5%

Average DTI

13.3%

MTD

13.7%

MoM

2.7%

Menu

Summary

Overview

Details

State

All

Grade

All

Good v Bad Loan

All

Clear all slicers

ID	Purpose	Home Ownership	Grade	Sub_Grade	Issue_Date	Total Funded Amount	Int_rate	Installment	Amount Received
989285	Debt consolidation	RENT	G	G1	11 October 2021	\$35,000.0	0.23	981.45	\$58,564.0
812976	Debt consolidation	MORTGAGE	G	G2	11 August 2021	\$35,000.0	0.22	976.24	\$58,480.0
972576	credit card	MORTGAGE	F	F5	11 October 2021	\$35,000.0	0.22	973.64	\$57,835.0
874599	Debt consolidation	MORTGAGE	G	G3	11 September 2021	\$35,000.0	0.23	983.66	\$56,849.0
768930	small business	MORTGAGE	F	F3	11 June 2021	\$35,000.0	0.21	946.68	\$56,663.0
674448	Debt consolidation	MORTGAGE	G	G2	11 February 2021	\$35,000.0	0.20	936.66	\$56,199.0
914211	Debt consolidation	MORTGAGE	F	F1	11 October 2021	\$35,000.0	0.21	944.71	\$55,907.0
772157	small business	RENT	G	G1	11 June 2021	\$35,000.0	0.22	968.86	\$55,769.0
1057770	Debt consolidation	MORTGAGE	E	E5	11 December 2021	\$35,000.0	0.20	933.14	\$55,139.0
833224	Debt consolidation	MORTGAGE	F	F2	11 August 2021	\$35,000.0	0.21	939.41	\$55,106.0
698163	home improvement	MORTGAGE	G	G2	11 March 2021	\$35,000.0	0.20	936.66	\$54,774.0
762870	Debt consolidation	OWN	E	E4	11 May 2021	\$35,000.0	0.19	913.52	\$54,746.0
768153	home improvement	MORTGAGE	F	F2	11 June 2021	\$35,000.0	0.21	939.41	\$54,715.0
1057239	Debt consolidation	RENT	E	E3	11 December 2021	\$35,000.0	0.19	916.03	\$54,427.0
1034299	credit card	MORTGAGE	E	E3	11 December 2021	\$35,000.0	0.19	916.03	\$54,287.0
1008529	Debt consolidation	MORTGAGE	E	E5	11 November 2021	\$35,000.0	0.20	933.14	\$54,182.0
733401	credit card	RENT	G	G4	11 April 2021	\$35,000.0	0.21	951.21	\$54,132.0
821705	Debt consolidation	MORTGAGE	E	E4	11 July 2021	\$35,000.0	0.19	913.52	\$54,112.0
878881	Debt consolidation	RENT	F	F1	11 October 2021	\$35,000.0	0.22	985.51	\$54,085.0