

Patients Waiting List Summary



709K

Current Waiting List

640K

Prev Year Waiting List

Date

31/01/2018

31/03/2021

Specialty_Name

All

Case_Type

All

Average

Median

Clear all slicers

Top 10 Wait List by Speciality

Paediatric Dermatology

168

Paediatric ENT

148

Paed Orthopaedic

115

Accident & Emergency

111

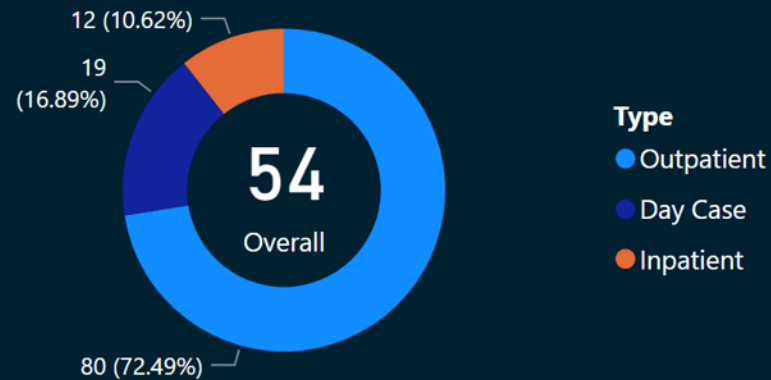
Paed Cardiology

102

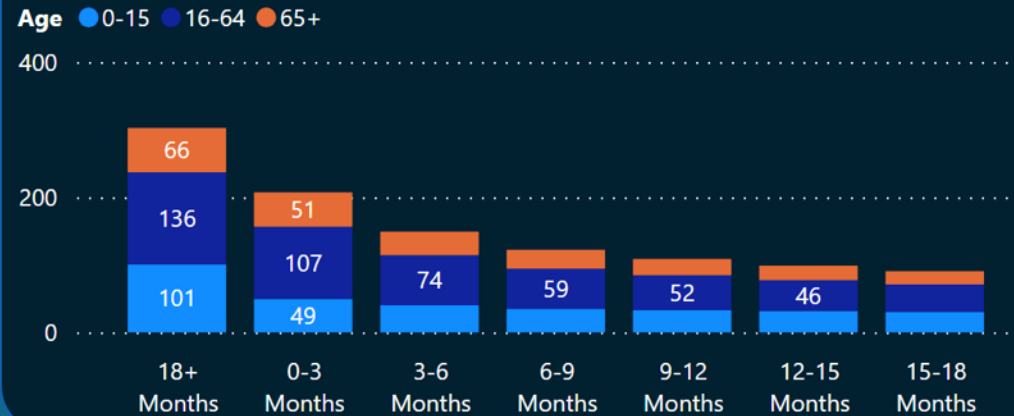
Dermatology

99

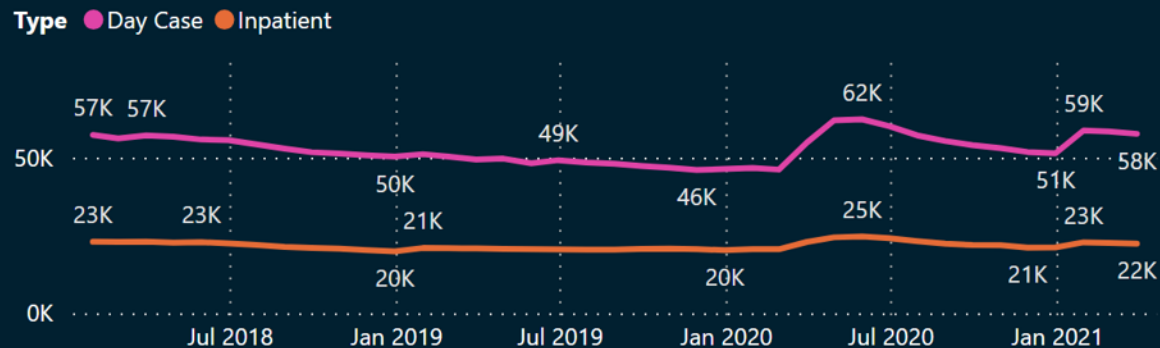
Wait List Distribution by Case Type



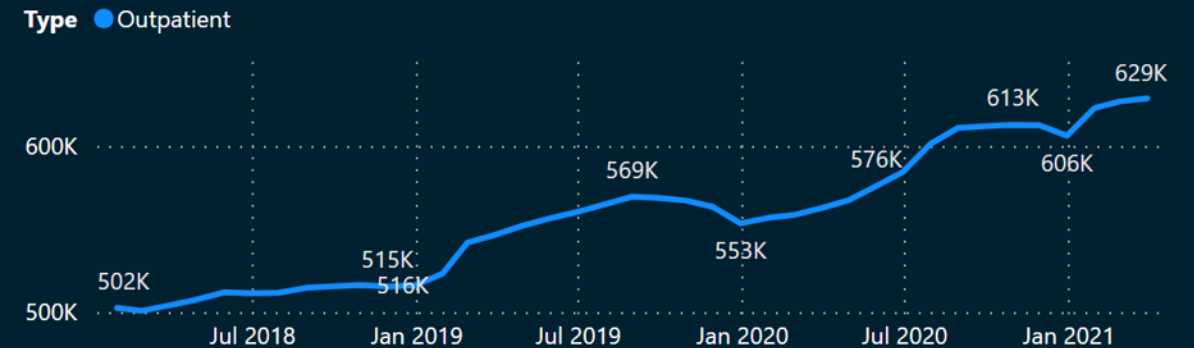
Time Band vs Age Profile



Monthly Trend Analysis - Day Case & Inpatient



Monthly Trend Analysis - Outpatient





Patients Waiting List Details


Clear all slicers

Archive_Date

31/01/2018



31/03/2021



Specialty

All



Case_Type

All



Age_Profile

All



Time_Bands

All



Detailed Grid View

Archive_Date	Day Case	Inpatient	Outpatient	Total
31 January 2018	57267	22937	502482	582686
Anaesthetics	204		1949	2153
0-15			18	18
0-3 Months			5	5
12-15 Months			1	1
15-18 Months			1	1
3-6 Months			3	3
6-9 Months			3	3
9-12 Months			5	5
16-64	157		1458	1615
0-3 Months	57		442	499
12-15 Months			74	74
15-18 Months			73	73
18+ Months			419	419
3-6 Months	51		195	246
6-9 Months	43		150	193
9-12 Months	6		105	111
65+	47		473	520
0-3 Months	14		144	158
12-15 Months			16	16
15-18 Months			23	23
Total	2059882	845348	21735739	24640969