

MY_FINANCE_DASHBOARD

₹ 1M

80%

22.1...

₹ 242K

total_income

Expense %

Savings %

Total_Savings

Year

2024

2023

2022

Date

May 24

Apr 24

Mar 24

Feb 24

Jan 24

Dec 23

Nov 23

Oct 23

Sep 23

ALL TIME

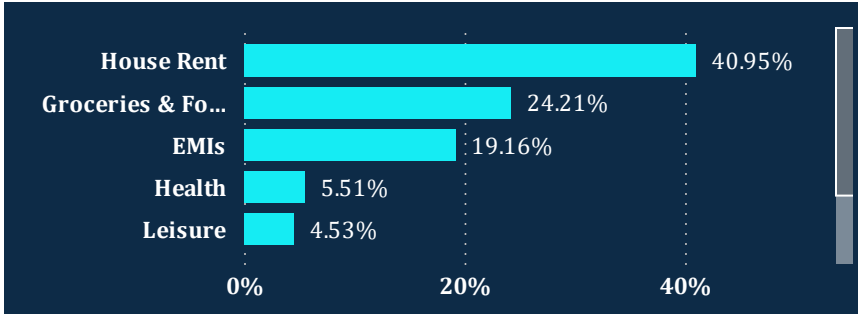
₹ 1M

80%

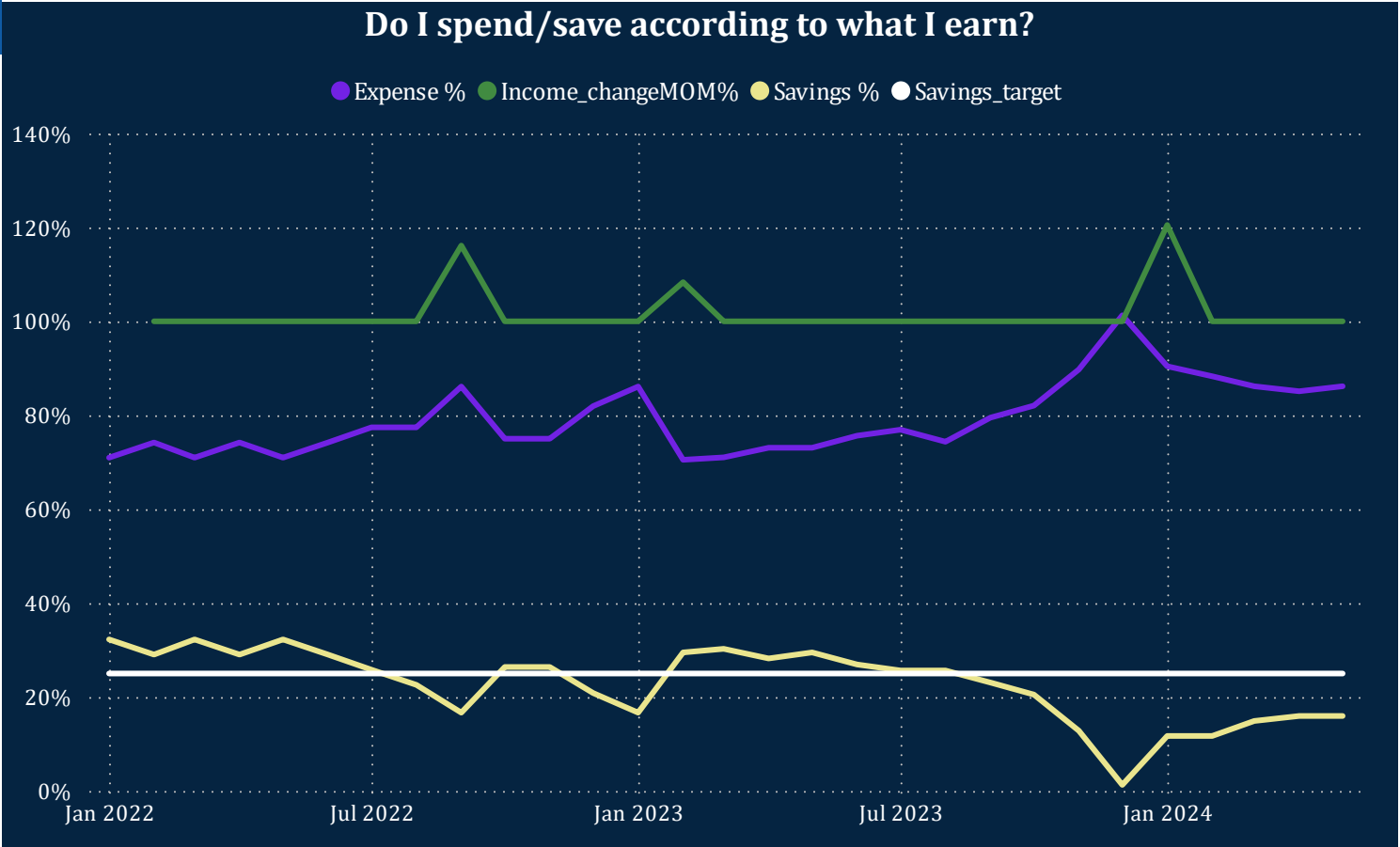
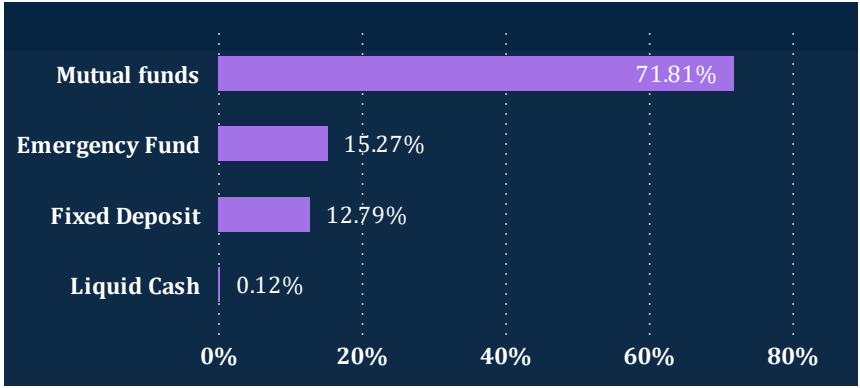
22.19%

₹ 242K

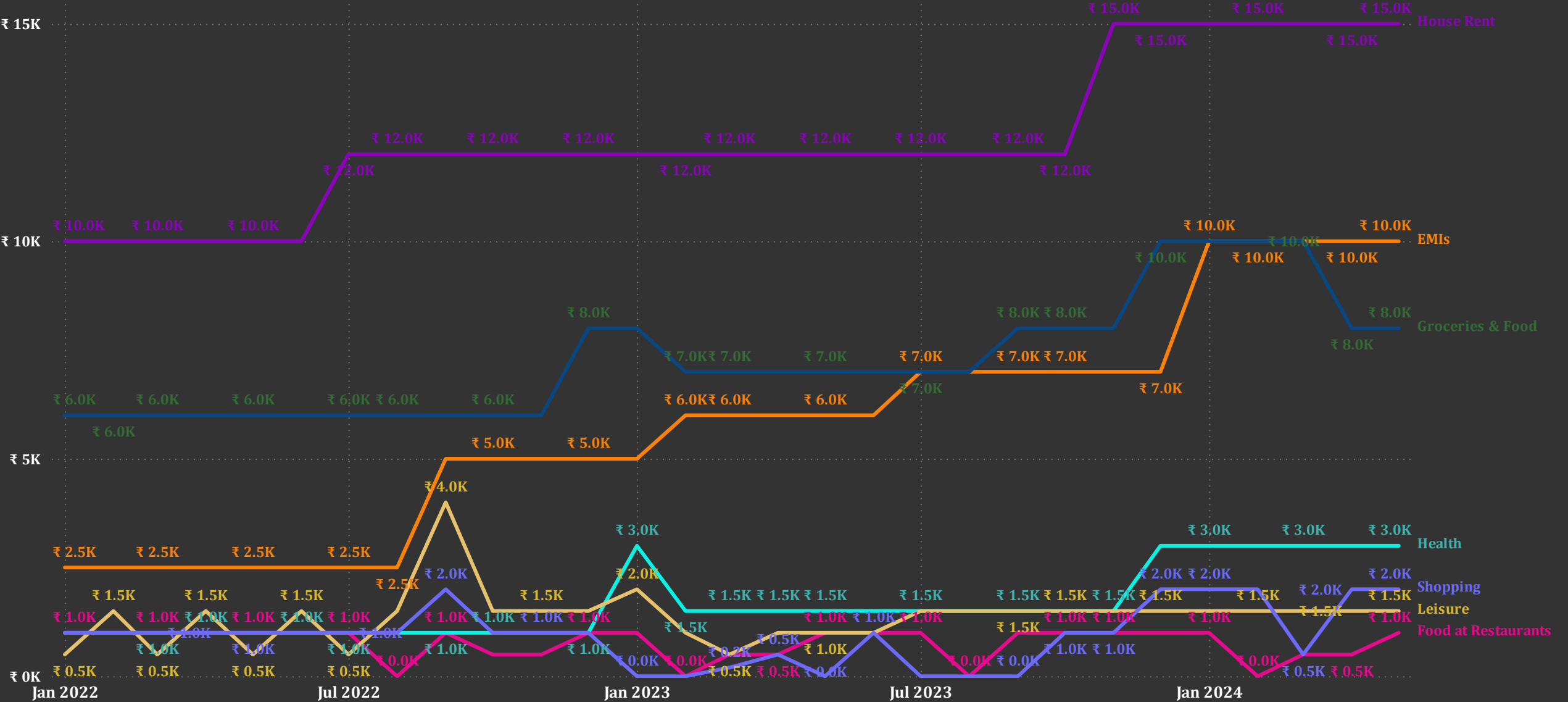
AREAS OF EXPENDITURE



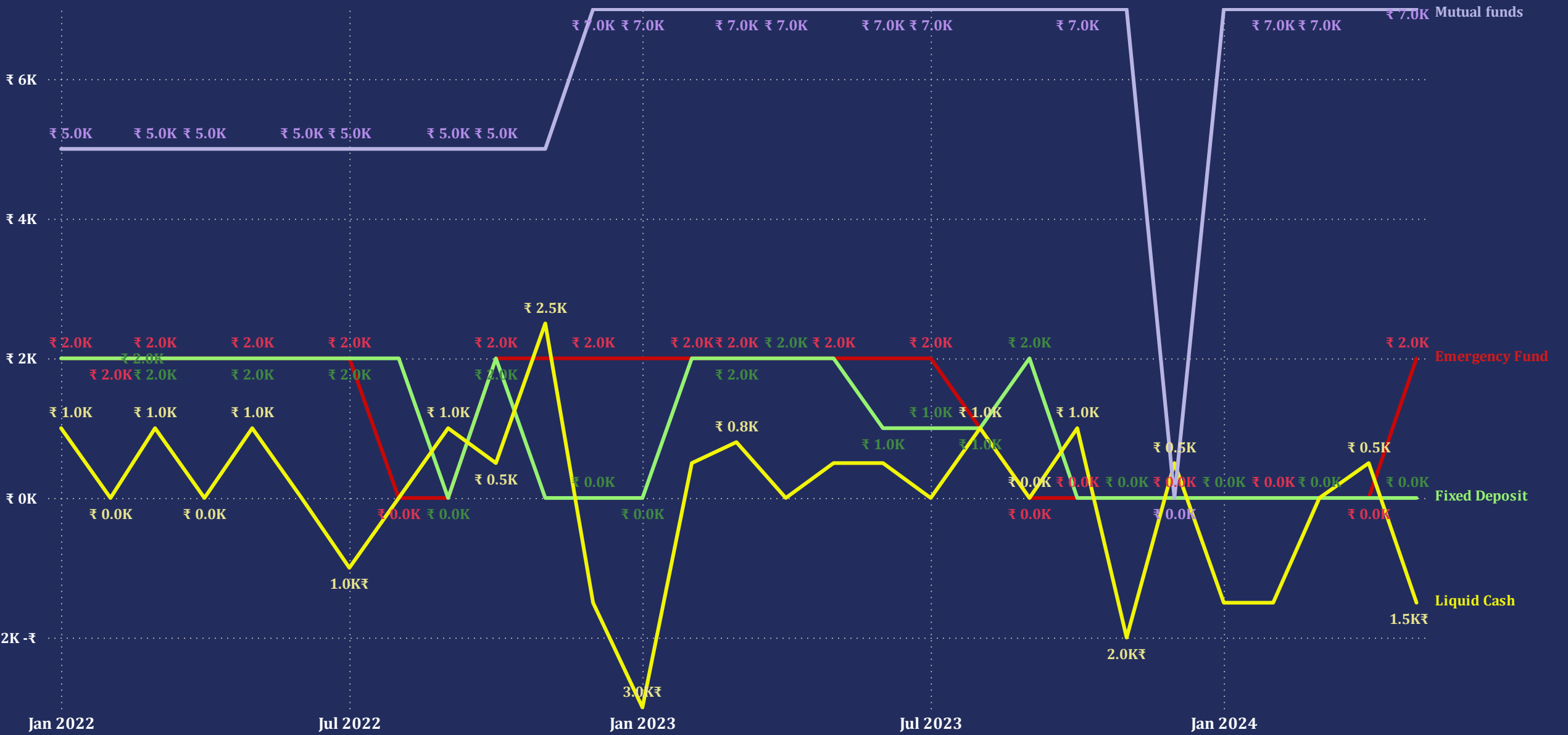
SAVINGS AREA



Component EMI's Food at Restaurants Groceries & Food Health House Rent Leisure Shopping



Component ● Emergency Fund ● Fixed Deposit ● Liquid Cash ● Mutual funds



DETAILED STATEMENT

Year																
Type	2022													2023		
	Jan 22	Feb 22	Mar 22	Apr 22	May 22	Jun 22	Jul 22	Aug 22	Sep 22	Oct 22	Nov 22	Dec 22	Total	Jan 23	Feb 23	Mar
Income	₹ 31,000	₹ 31,000	₹ 31,000	₹ 31,000	₹ 31,000	₹ 31,000	₹ 31,000	₹ 31,000	₹ 36,000	₹ 36,000	₹ 36,000	₹ 36,000	₹ 3,92,000	₹ 36,000	₹ 39,000	₹ 39,000
Savings	₹ 10,000	₹ 9,000	₹ 10,000	₹ 9,000	₹ 10,000	₹ 9,000	₹ 8,000	₹ 7,000	₹ 6,000	₹ 9,500	₹ 9,500	₹ 7,500	₹ 1,04,500	₹ 6,000	₹ 11,500	₹ 11,500
Emergency Fund	₹ 2,000	₹ 2,000	₹ 2,000	₹ 2,000	₹ 2,000	₹ 2,000	₹ 2,000	₹ 0	₹ 0	₹ 2,000	₹ 2,000	₹ 2,000	₹ 20,000	₹ 2,000	₹ 2,000	₹ 2,000
Fixed Deposit	₹ 2,000	₹ 2,000	₹ 2,000	₹ 2,000	₹ 2,000	₹ 2,000	₹ 2,000	₹ 2,000	₹ 0	₹ 2,000	₹ 0	₹ 0	₹ 18,000	₹ 0	₹ 2,000	₹ 2,000
Liquid Cash	₹ 1,000	₹ 0	₹ 1,000	₹ 0	₹ 1,000	₹ 0	1,000 -₹	₹ 0	₹ 1,000	₹ 500	₹ 2,500	1,500 -₹	₹ 4,500	3,000 -₹	₹ 500	₹ 500
Mutual funds	₹ 5,000	₹ 5,000	₹ 5,000	₹ 5,000	₹ 5,000	₹ 5,000	₹ 5,000	₹ 5,000	₹ 5,000	₹ 5,000	₹ 5,000	₹ 7,000	₹ 62,000	₹ 7,000	₹ 7,000	₹ 7,000
Expense	₹ 22,000	₹ 23,000	₹ 22,000	₹ 23,000	₹ 22,000	₹ 23,000	₹ 24,000	₹ 24,000	₹ 31,000	₹ 27,000	₹ 27,000	₹ 29,500	₹ 2,97,500	₹ 31,000	₹ 27,500	₹ 27,500
EMIs	₹ 2,500	₹ 2,500	₹ 2,500	₹ 2,500	₹ 2,500	₹ 2,500	₹ 2,500	₹ 2,500	₹ 5,000	₹ 5,000	₹ 5,000	₹ 5,000	₹ 40,000	₹ 5,000	₹ 6,000	₹ 6,000
Food at Restaurants	₹ 1,000	₹ 1,000	₹ 1,000	₹ 1,000	₹ 1,000	₹ 1,000	₹ 1,000	₹ 0	₹ 1,000	₹ 500	₹ 500	₹ 1,000	₹ 10,000	₹ 1,000	₹ 0	₹ 0
Groceries & Food	₹ 6,000	₹ 6,000	₹ 6,000	₹ 6,000	₹ 6,000	₹ 6,000	₹ 6,000	₹ 6,000	₹ 6,000	₹ 6,000	₹ 6,000	₹ 8,000	₹ 74,000	₹ 8,000	₹ 7,000	₹ 7,000
Health	₹ 1,000	₹ 1,000	₹ 1,000	₹ 1,000	₹ 1,000	₹ 1,000	₹ 1,000	₹ 1,000	₹ 1,000	₹ 1,000	₹ 1,000	₹ 1,000	₹ 12,000	₹ 3,000	₹ 1,500	₹ 1,500
House Rent	₹ 10,000	₹ 10,000	₹ 10,000	₹ 10,000	₹ 10,000	₹ 10,000	₹ 12,000	₹ 12,000	₹ 12,000	₹ 12,000	₹ 12,000	₹ 12,000	₹ 1,32,000	₹ 12,000	₹ 12,000	₹ 12,000
Leisure	₹ 500	₹ 1,500	₹ 500	₹ 1,500	₹ 500	₹ 1,500	₹ 500	₹ 1,500	₹ 4,000	₹ 1,500	₹ 1,500	₹ 1,500	₹ 16,500	₹ 2,000	₹ 1,000	₹ 1,000
Shopping	₹ 1,000	₹ 1,000	₹ 1,000	₹ 1,000	₹ 1,000	₹ 1,000	₹ 1,000	₹ 1,000	₹ 2,000	₹ 1,000	₹ 1,000	₹ 1,000	₹ 13,000	₹ 0	₹ 0	₹ 0
Total	₹ 63,000	₹ 63,000	₹ 63,000	₹ 63,000	₹ 63,000	₹ 63,000	₹ 63,000	₹ 62,000	₹ 73,000	₹ 72,500	₹ 72,500	₹ 73,000	₹ 7,94,000	₹ 73,000	₹ 78,000	₹ 78,000

My_Cum_Net_Worth

