

Road Accidents Analysis

196K

Current Year casualties

222K

Previous Year casualties

- 11.9%

Year On Year casualties

144K

Current Year accidents

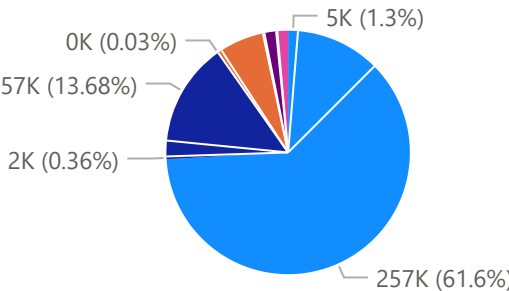
164K

Previous Year accidents

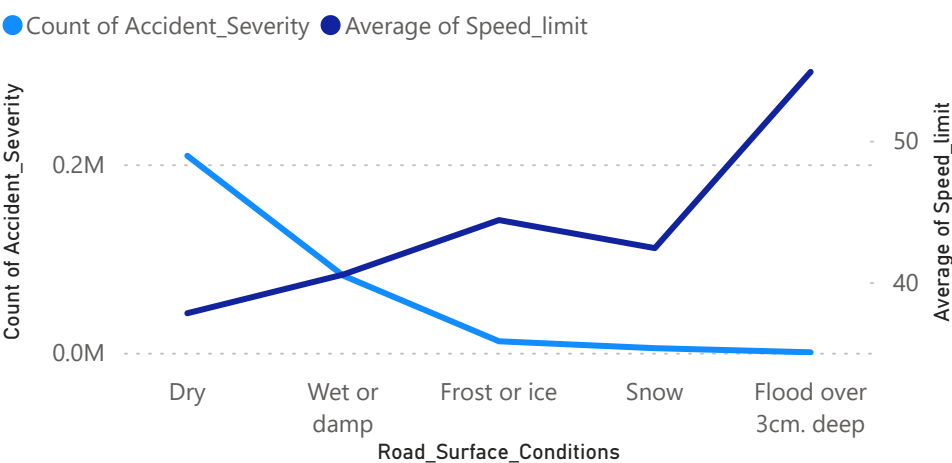
- 11.7%

Year On Year accidents

Sum of Number_of_Casualties by Road_Type and Accident_Severity

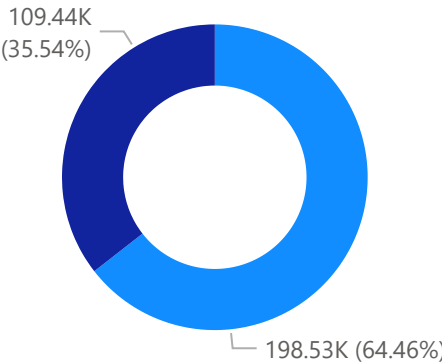


Count of Accident_Severity and Average of Speed_limit by Road_Surface_Conditions

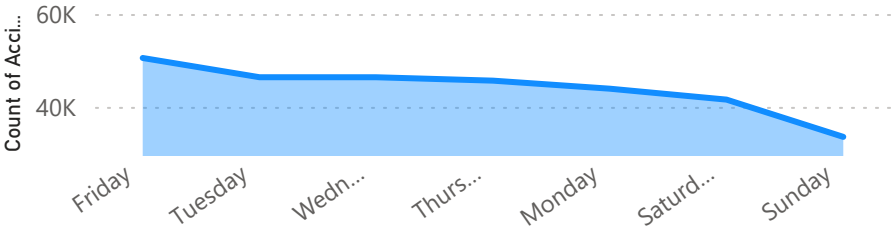


Count of Accident_Severity by Area

Area ● Urban ● Rural



Count of Accident_Index by Day_of_Week



Casualties due to Road type in urban and rural area

Road_Type	Fatal	Serious	Slight	Total
Dual carriageway	1522	8697	57149	67368
One way street	63	883	6443	7389
Roundabout	107	2227	24494	26828
Single carriageway	5413	46849	257436	309698
Slip road	30	656	5914	6600
Total	7135	59312	351436	417883

Casualties due to Light condition in urban and rural area

Light_Conditions	Rural	Urban	Total
Darkness - lighting unknown	1620	2209	3829
Darkness - lights lit	16724	65443	
Darkness - lights unlit	658	880	1538
Darkness - no lighting	24215	1171	
Daylight	118802	186161	304963
Total	162019	255864	417883

Count of Weather_Conditions by Accident_Severity and Urban_or_Rural_Area

Urban_or_Rural_Area ● Rural ● Urban

