

Sales Data Analysis

3535

Total cost of Goods

4.25K

Turnover

Sep

High sales month

718.98

Profit

PAYMENT MODE Sum of QUANTITY

Cash 2053

Online 2227

Date

01-01-2021

31-12-2022

year

2021

2022

month

Apr

Feb

Jun

Nov

Aug

Jan

Mar

Oct

Dec

Jul

May

Sep

CATEGORY

Category01

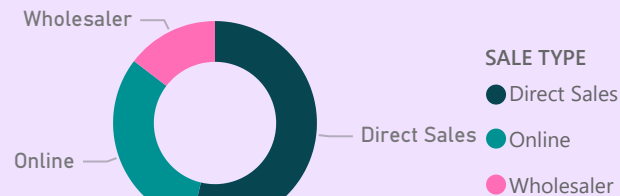
Category03

Category05


Category02

Category04

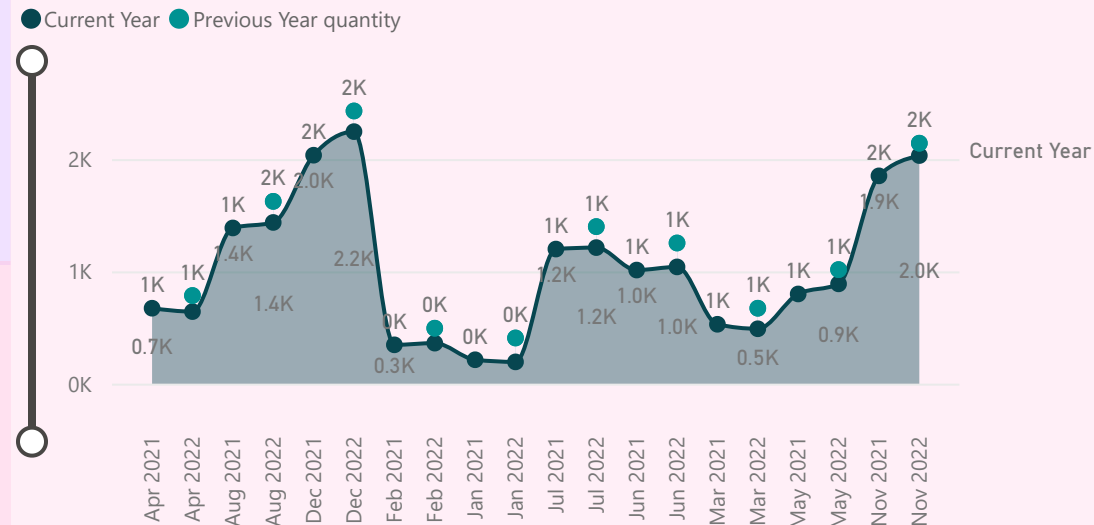
SALE TYPE



PAYMENT MODE



Current Year and Previous Year quantity by month and year



PAYMENT MODE month	Cash			Online			Total		
	Sum of QUANTITY	CY quantity	PY quantity	Sum of QUANTITY	CY quantity	PY quantity	Sum of QUANTITY	CY quantity	PY quantity
Apr	112	319	57	184	323	86	296	642	143
Aug	177	737	61	235	699	127	412	1436	188
Dec	177	1091	89	220	1154	95	397	2245	184
Feb	188	208	72	112	153	61	300	361	133
Jan	201	92	109	206	102	104	407	194	213
Jul	209	621	105	150	591	82	359	1212	187
Jun	191	517	110	173	523	103	364	1040	213
Mar	177	264	121	134	225	62	311	489	183
May	155	436	38	219	453	89	374	889	127
Nov	195	1003	35	183	1029	75	378	2032	110
Oct	162	843	130	174	921	72	336	1764	202
Sep	109	811	35	237	819	117	346	1630	152
Total	2053	1091	962	2227	1154	1073	4280	2245	2035