

Super Market Sales

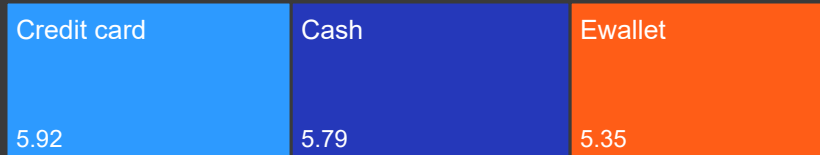
01-01-2019



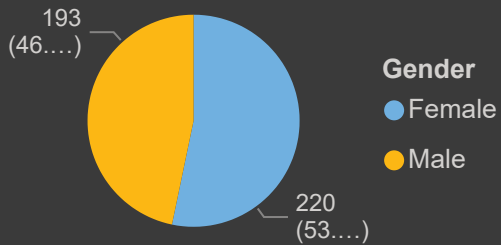
03-12-2019



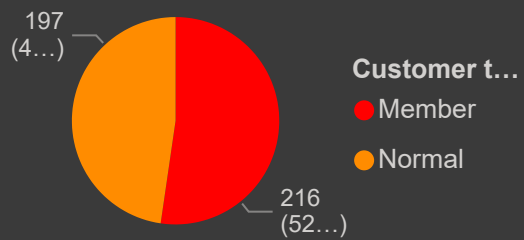
Average of Quantity by Payment



Gender of customers



Member/Non-Member



Product line Sum of Quantity

Product line	Sum of Quantity
Electronic accessories	349
Fashion accessories	389
Food and beverages	427
Health and beauty	346
Home and lifestyle	463
Sports and travel	371
Total	2345

Product line Average of Rating

Product line	Average of Rating
Electronic accessories	7.17
Fashion accessories	7.08
Food and beverages	7.04
Health and beauty	7.11
Home and lifestyle	6.99
Sports and travel	6.76


Sports and travel

Highest sold product line

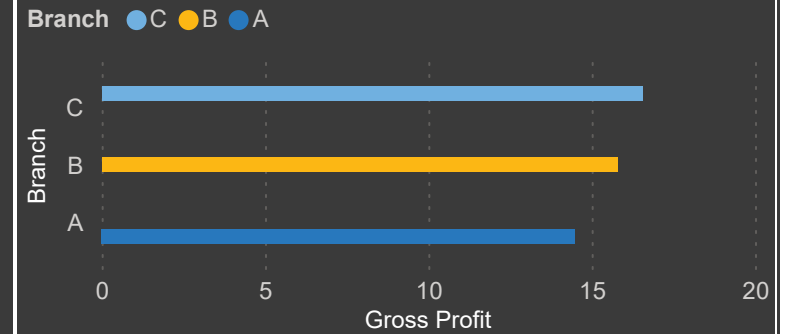
2345

Sum of Quantity

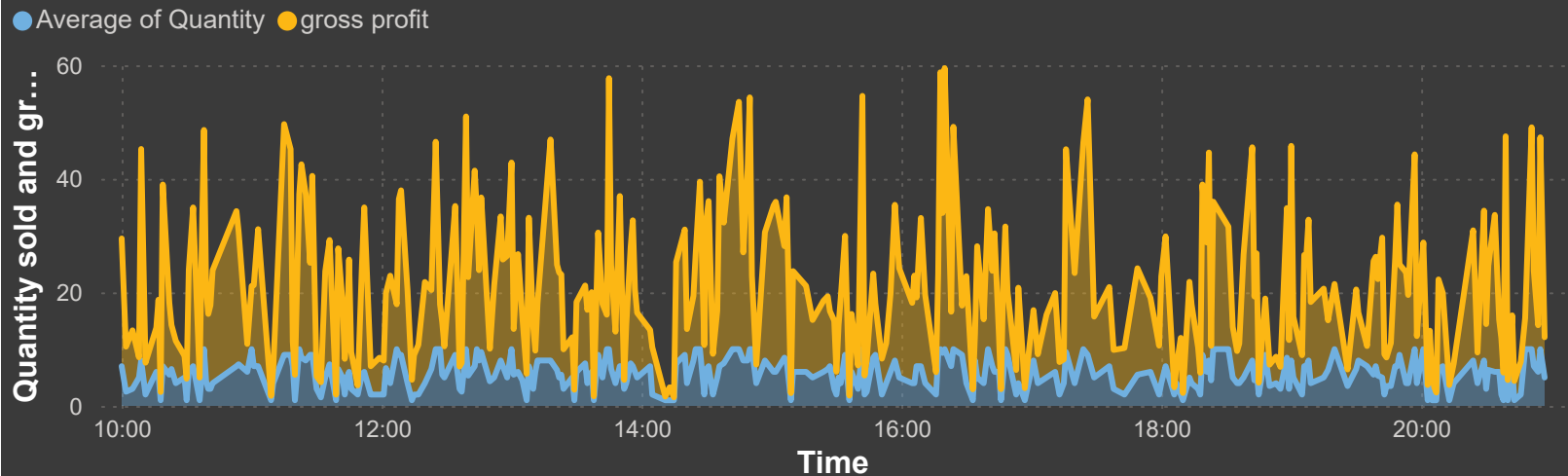
Sales by City



Profit by Branch



Average Sales and Profit



cost of goods by Product line

