

SALES ANALYSIS | AMAZON PRODUCTS

Navigator

Amazon Product

Amazon Prime

Filters

Product Cate... ▾

All ▾

Quarter ▾

All ▾

\$2.18M

YTD Sales

\$811.09K

QTD Sales

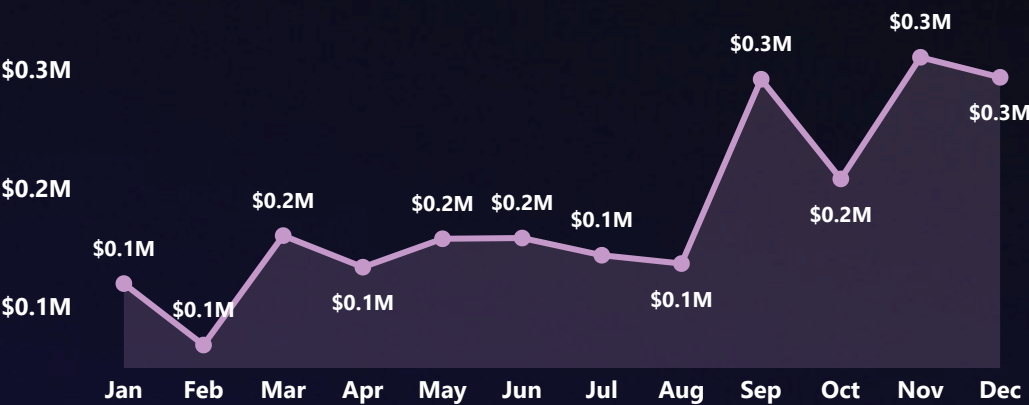
27.75K

YTD Products Sold

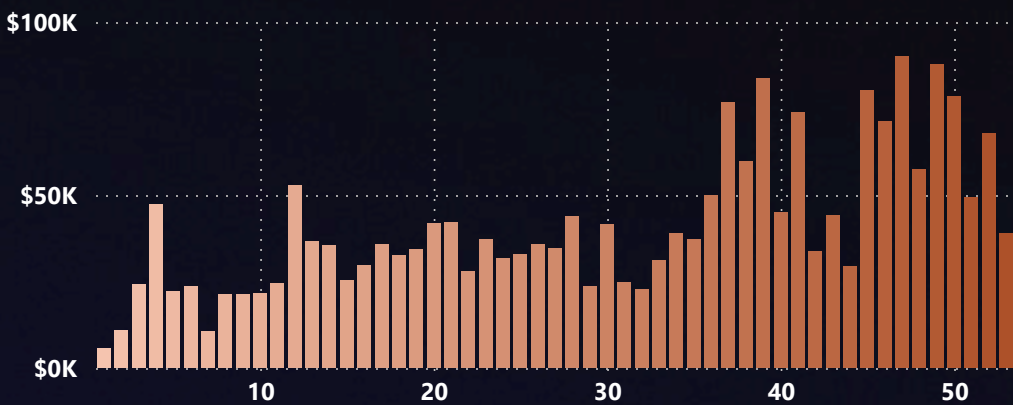
19.42M

YTD Reviews

YTD Sales by Month



YTD Sales by Week



Sales by Product Category

Product Category	YTD Sales	QTD Sales	%YTD Sales
Men Shoes	\$9,40,266	\$3,25,090	43.18%
Camera	\$4,92,521	\$1,88,381	22.62%
Men Clothes	\$3,57,644	\$1,36,700	16.42%
Car Accessories	\$2,37,290	\$91,359	10.90%
Toys	\$1,10,839	\$30,382	5.09%
Mobile & Accessories	\$39,178	\$39,178	1.80%
Total	\$21,77,738	\$8,11,090	100.00%

Top 5 Products by YTD Sales

Nikon Wi...	\$34K
Atomos N...	\$28K
Solid Gea...	\$27K
Canal Toy...	\$22K
Vince Ca...	\$19K

Top 5 Products by YTD Reviews

SanDisk 1...	0.40M
SanDisk 1...	0.34M
SanDisk 4...	0.23M
JETech Sc...	0.16M
WOLVERI...	0.14M

SALES ANALYSIS | AMAZON PRIME

Navigator

Amazon Product

Amazon Prime

Filters

Quality

All

Director

All

Movie type

All

\$86.55K

Total Sales

4.99K

Total No of Movies


29.81M

Total No of Reviews

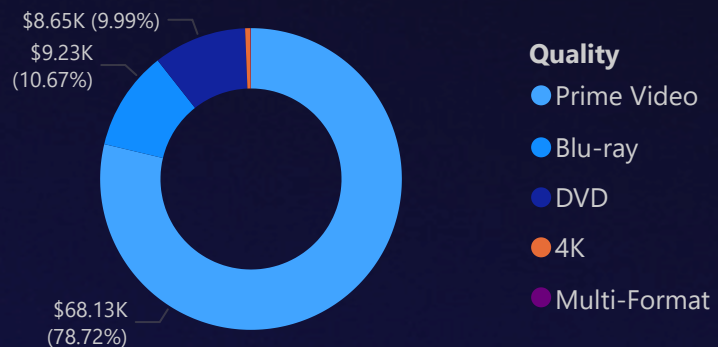
Total Movie Counts by Release Year (2010 - 2023)




Total Sales by Movie type



Total Sales by Quality



Top 5 Movies by Total Sales



Top 5 Movies by Total Reviews

