

Ecommerce Sales Dashboard

Segment

Consumer

Corporate

Home Office

YTD Sales

\$11.53M ▼ -0.83%



YTD Profit

\$1.34M ▲ 4.50%



YTD Quantity

#107.2 K ▼ -7.29%



YTD Profit Margin


11.58% ▲ 5.37%



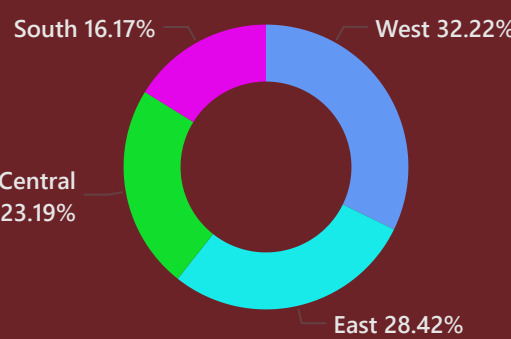
Sales by Category

Category	YTD Sales	PYTD Sales	YoY %	Trend
Technology	\$2.10M	\$2.13M	-1.37%	▼
Furniture	\$2.52M	\$2.50M	0.73%	▲
Office Supplies	\$6.92M	\$7.00M	-1.22%	▼

Top 5 Products YTD Sales

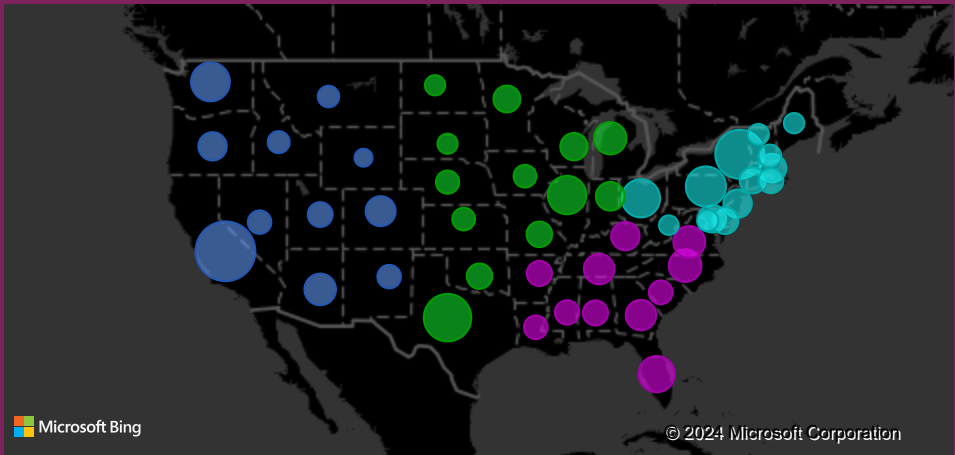


YTD Sales by Region




Sales by State

Region ● Central ● East ● South ● West



Bottom 5 Products YTD Sales



YTD Sales by Shipping Type

