



# PIZZA SALES REPORT

Jan/15 - Dec/15

01-01-2015



31-12-2015



Home



## BUSIEST DAYS & TIMES

### DAYS

Orders are **highest** on weekends, **Friday/Saturday** evenings.

### TIMES

There are **maximum** orders from **12 to 01pm** & after **5 to 8pm**.

## BUSIEST DAYS & TIMES

### CATEGORY

**Classic Category** contributes to **maximum** sales & total orders.

### SIZE

**Large size** pizza contributes to **maximum** sales



\$817.9K

Total Revenue



38.31

Avg Order Value



50K

Total Pizzas Sold



21K

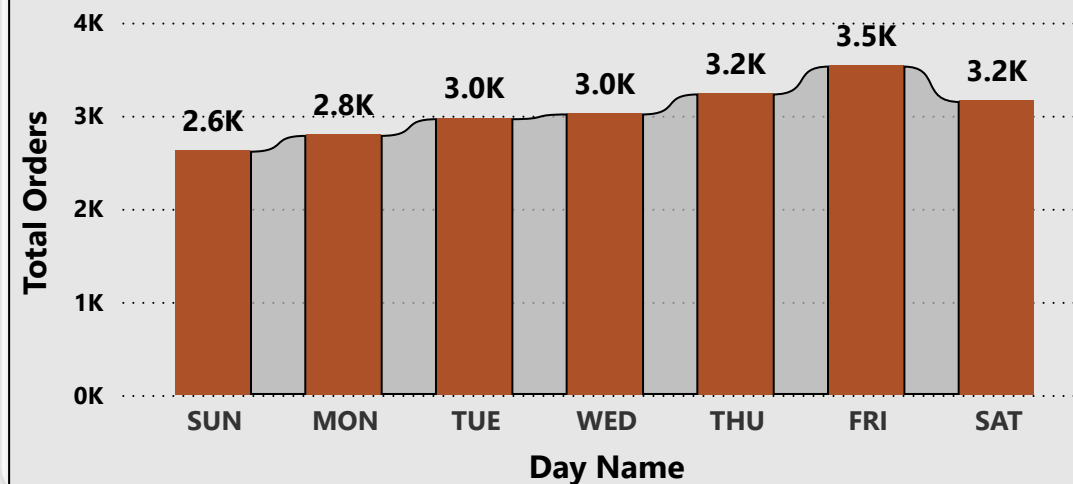
Total Orders



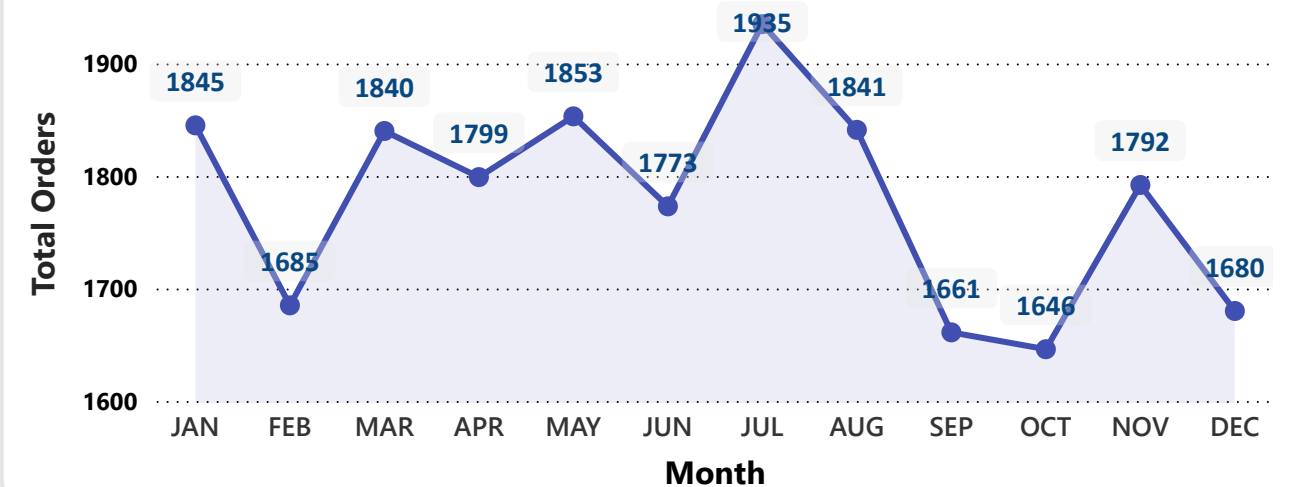
2.32

Avg Pizzas Per Order

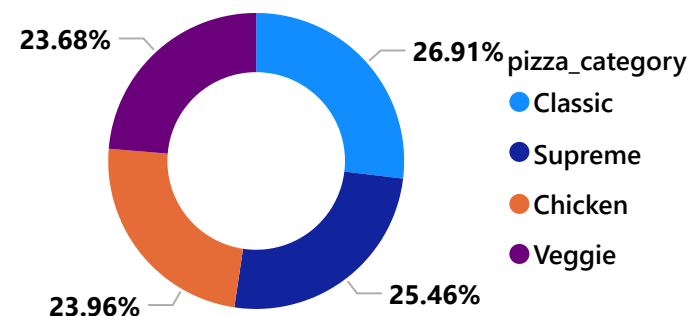
### Total Orders by Day Name



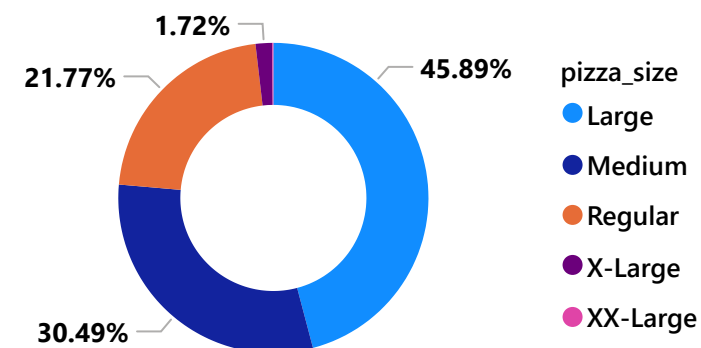
### Total Orders by Month



### % of Sales by Pizza Category



### % of Sales by Pizza Category



### Total Pizzas Sold by Pizza Category

