

ROAD ACCIDENT ANALYSIS

Road Surface
All

Weather Conditions
All

CY Casualties
195.7K
-11.9%

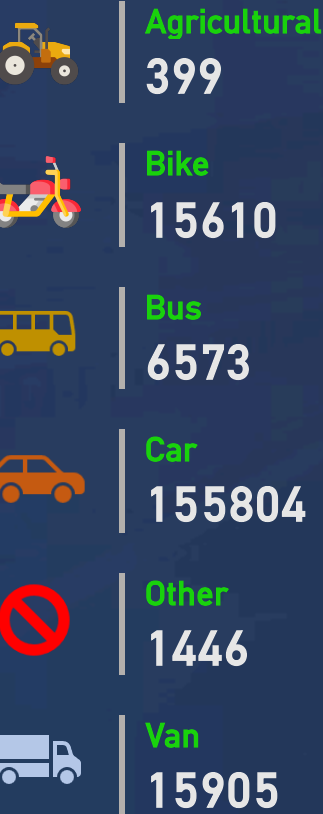
CY Accidents
144.4K
-11.7%

CY Fatal Casualties
2.9K
-33.3%

CY Serious Casualties
27.0K
-16.2%

CY Slight Casualties
165.8K
-10.6%

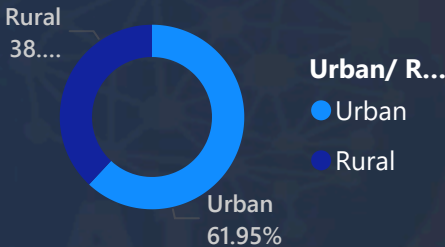
Casualties by Vehicle Type



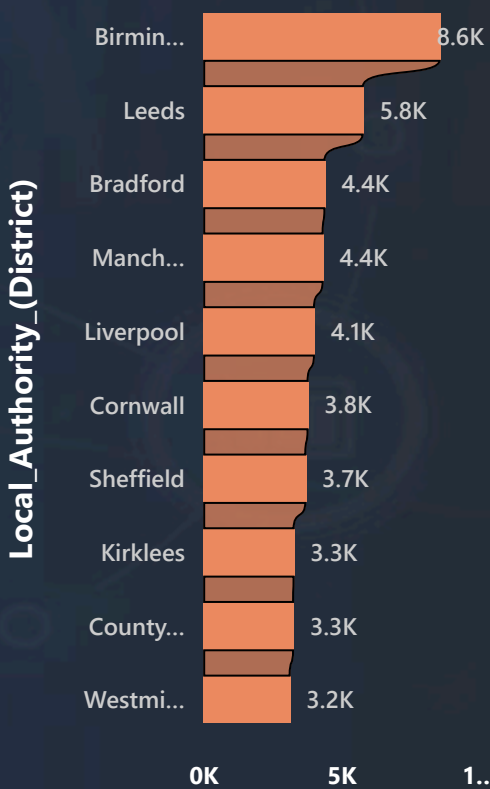
CY Casualties vs PY Casualties Monthly Trend



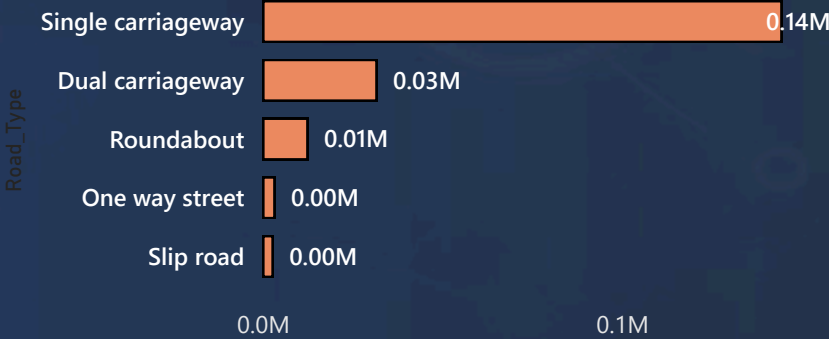
Casualties by Urban/ Rural



Top 10 Locations by No of Casualties



Casualties by Road Type



Casualties by Light Condition

