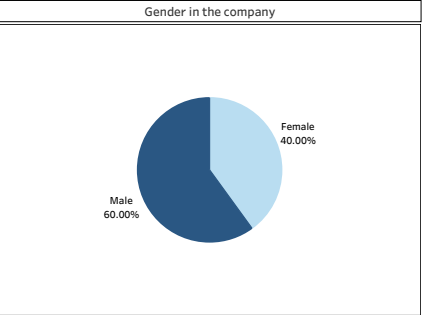
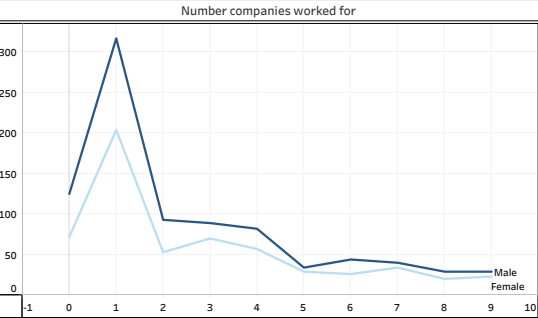
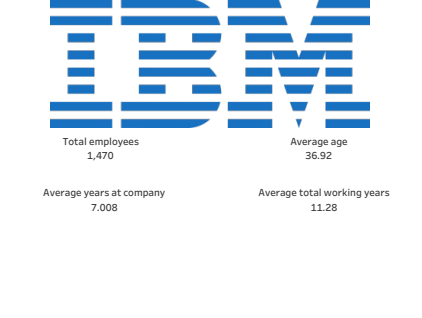
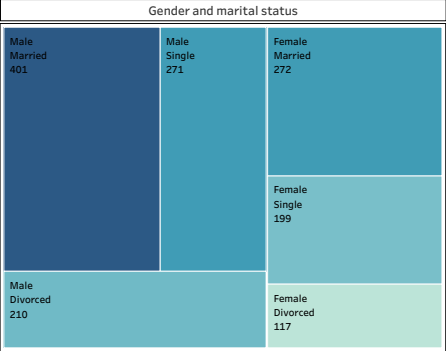


| Average age by department and job role | | | |
|--|---------------------------|--------|-------|
| | | Female | Male |
| Human Resources | Manager | 50.50 | 47.71 |
| | Human Resources | 34.44 | 35.97 |
| Research & Development | Manager | 47.50 | 44.73 |
| | Research Director | 41.91 | 45.47 |
| | Healthcare Representative | 38.90 | 40.39 |
| | Manufacturing Director | 38.64 | 37.96 |
| | Research Scientist | 33.99 | 34.39 |
| | Laboratory Technician | 35.27 | 33.52 |
| Sales | Manager | 47.32 | 47.39 |
| | Sales Executive | 37.83 | 36.25 |
| | Sales Representative | 30.05 | 30.62 |



| Gender and job role | | |
|---------------------------|--------|------|
| | Female | Male |
| Sales Executive | 132 | 194 |
| Research Scientist | 114 | 178 |
| Laboratory Technician | 85 | 174 |
| Manufacturing Director | 72 | 73 |
| Healthcare Representative | 51 | 80 |
| Manager | 47 | 55 |
| Sales Representative | 38 | 45 |
| Research Director | 33 | 47 |
| Human Resources | 16 | 36 |



| Total employees by education field | |
|------------------------------------|-----|
| Life Sciences | 606 |
| Medical | 464 |
| Marketing | 159 |
| Technical Degree | 132 |
| Other | 82 |
| Human Resources | 27 |

| Average monthly income by department and job role | | |
|---|---------------------------|------------|
| Human Resources | Manager | 18,089 |
| | Human Resources | 4,236 |
| Research & Development | Manager | 17,130 |
| | Research Director | 16,034 |
| | Healthcare Representative | 7,529 |
| | Manufacturing Director | 7,295 |
| | Research Scientist | 3,240 |
| | Laboratory Technician | 3,237 |
| Sales | Manager | 16,987 |
| | Sales Executive | 6,924 |
| | Sales Representative | 2,626 |
| | | 0K 10K 20K |

| Total employees by department and job role | | |
|--|---------------------------|-----|
| Human Resources | Human Resources | 52 |
| | Manager | 11 |
| Research & Development | Research Scientist | 292 |
| | Laboratory Technician | 259 |
| | Manufacturing Director | 145 |
| | Healthcare Representative | 131 |
| | Research Director | 80 |
| | Manager | 54 |
| Sales | Sales Executive | 326 |
| | Sales Representative | 83 |
| | Manager | 37 |