

# Credit Card Customer Report

Revenue

55M

Total Interest

7.8M

Income

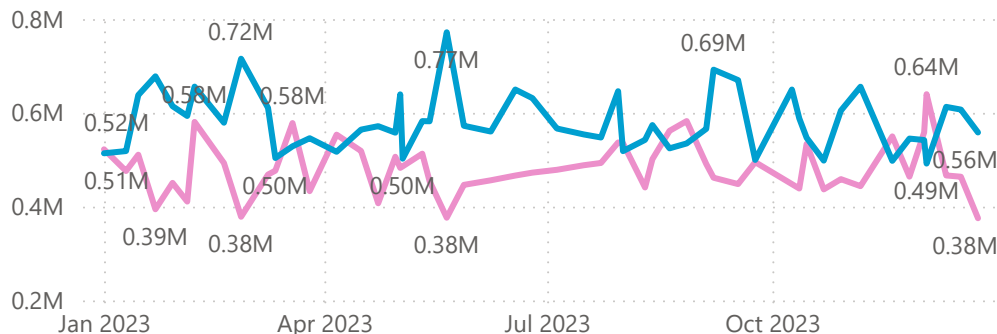
576M

CSS

32K

Revenue by Year, Month, Day and Gender

Gender ● F ● M



Q4

Q3

Q2

Q1

Week Start Date

All

Silver

Blue

Gold

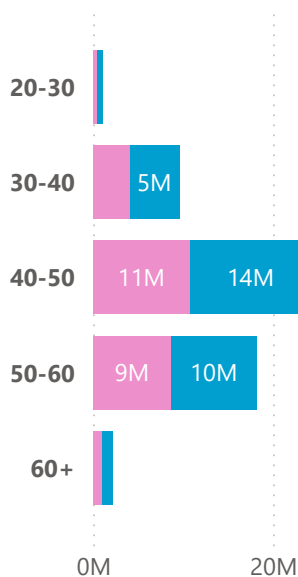
Platin...

Swipe

Online

Chip

Revenue by Age Group



M

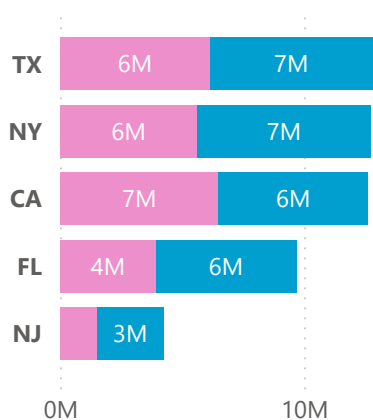
30M

F

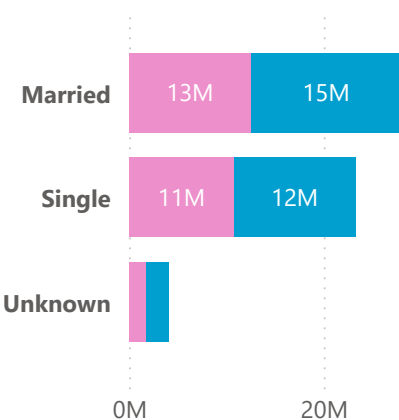
25M

Customer_Job	Sum of Revenue	Sum of Income	Sum of Interest_Earned
Blue-collar	6904279	72262158	9,52,800.57
Businessman	17387832	186959919	25,39,390.31
Govt	8111701	88773989	11,60,016.37
Retirees	4535184	48675030	6,30,359.24
Selfemployed	8261758	75313288	11,19,741.81
White-collar	10114656	103930055	14,41,073.93
Total	55315410	575914439	78,43,382.23

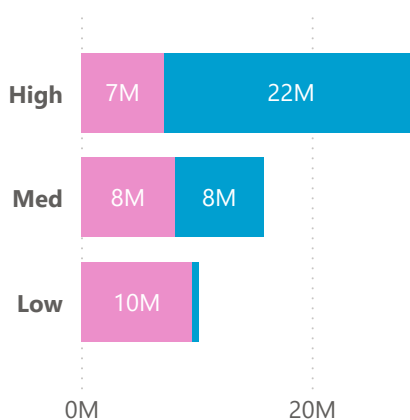
Top 5 States



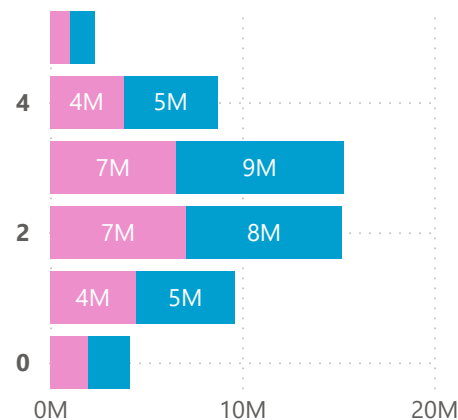
Revenue by Martial Status



Revenue by Income Group



Revenue by Dependent



Revenue by Education Level

