

OVERVIEW-1

ONLINE EDUCATION ANALYTICS DASHBOARD

Age(Years)COUNT

1.03K

Age(Years)AVERAGE

19.8

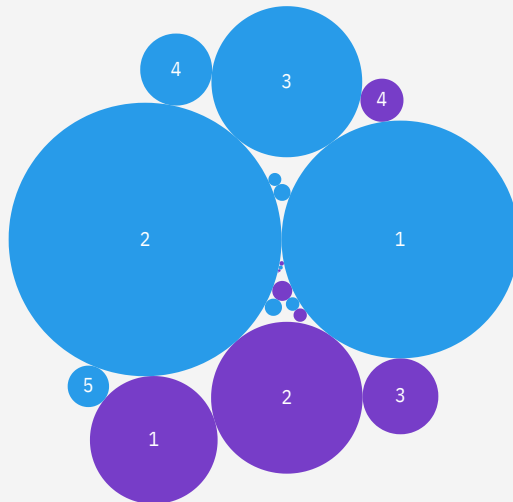
Age(Years)MAXIMUM

40

PERFORMANCE BASED ON HOME LOCATION

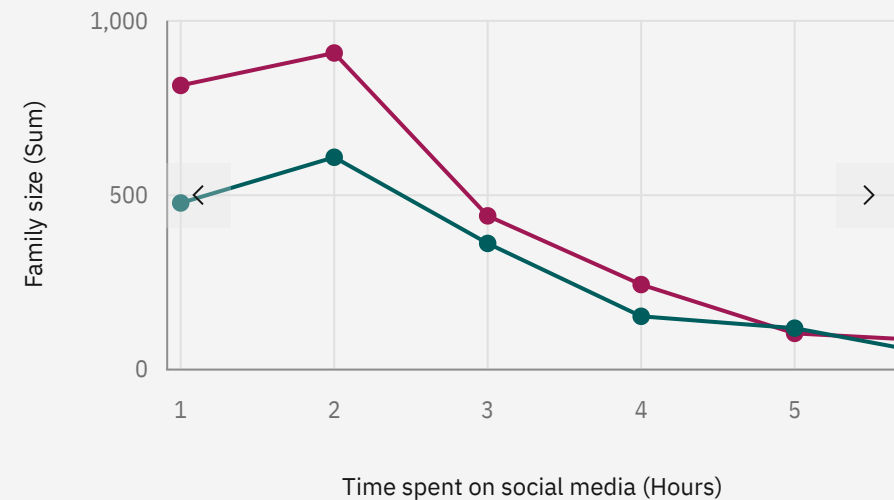
Performance in on...
6 1,477

Home Location
Rural Urban



Family size by Time spent on social media (Hours) colored by Gender

Gender
Female Male



ONLINE EDUCATION ANALYTICS DASHBOARD(level of education with gender and study time)

Level of Education and Study time (Hours)

Study time (Hours)	Level of Education
87	School
129	Post Graduate
817	Under Graduate

Number of Subjects, Level of Education and Gender

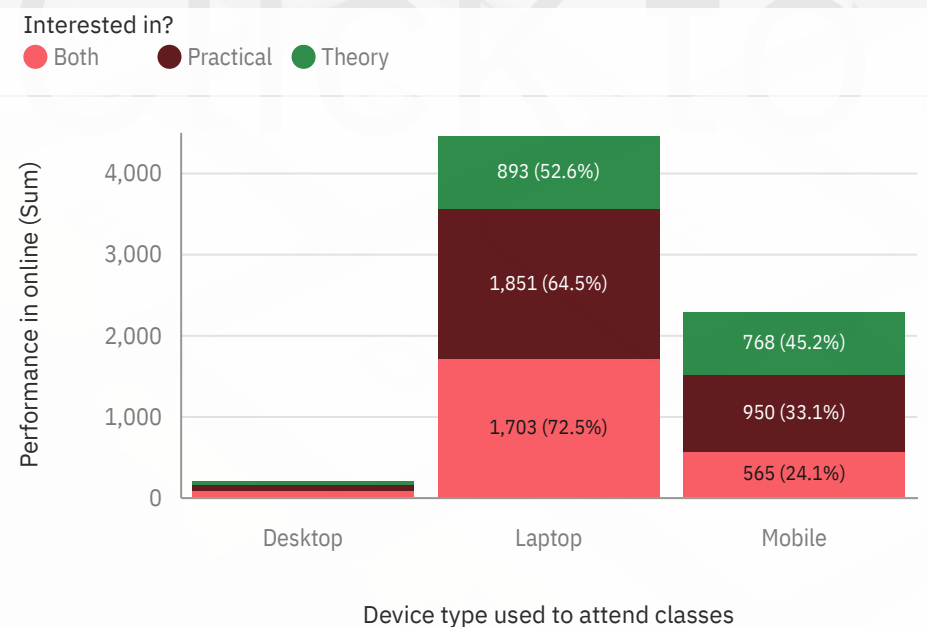
Gender	Level of Educati...	Level of Educati...	Number of Subj...
Female	Post Graduate	53	14
	School	32	7
	Under Graduate	334	13
Summary		419	17
	Post Graduate	76	14
		--	-



PERFORMANCE

ONLINE EDUCATION ANALYTICS DASHBOARD(PERFORMANCE ANALYSYS)

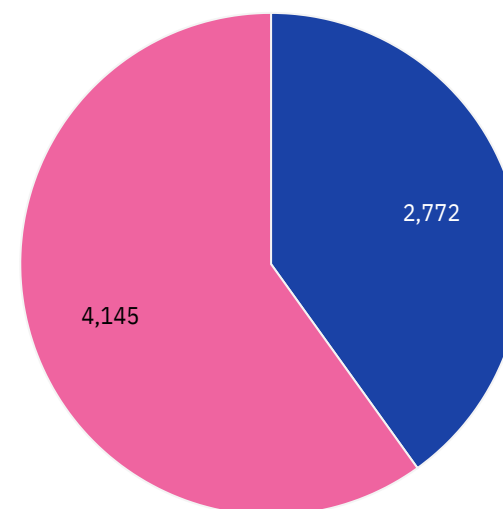
Performance in online by Device type used to attend classes colored by Interested in?



Performance in online by Have separate room for studying?

Have separate room for studying?

- No
- Yes



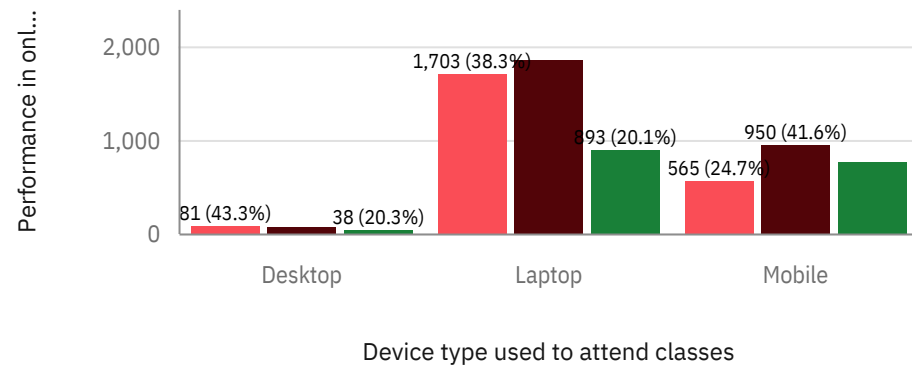
PERFORMANCE-1

ONLINE EDUCATION ANALYTICS DASHBOARD(PERFORMANCE ANALYSYS based on subject interesse and economic status)

Performance in online by Device type used to attend
classes colored by Interested in?

Interested in?

Both Practical Theory



Performance in online by Device type used to attend
classes colored by Economic status

Economic status

Middle Class Poor Rich

