

Cars Data Analysis DashBoard
Designer: AkuTech

DaShe Limited

Filters

Year of Date

All

Transmission

All

Gender

All

Color

All

YTD Total Sales
\$371.2M | YoY Total Sales Growth 23.6%

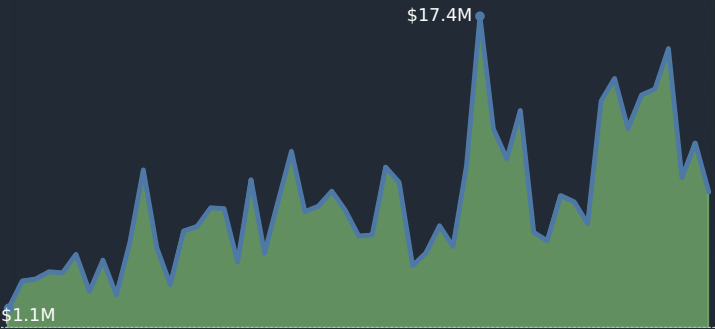


YTD Cars Sold
#13.3K | YoY Total Cars Sold Growth 24.6%

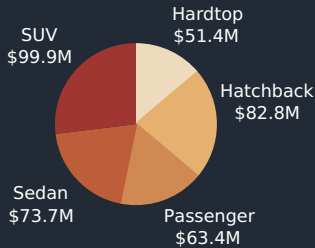
YTD Avg. Price
\$28.0K | YoY Avg. Price Growth -0.8%



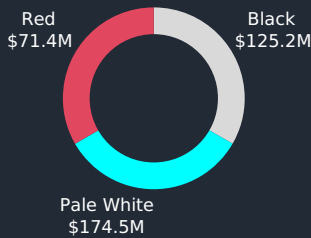
YTD Sales Weekly Trend



YTD Total Sales by Body Style



YTD Total Sales by Colour

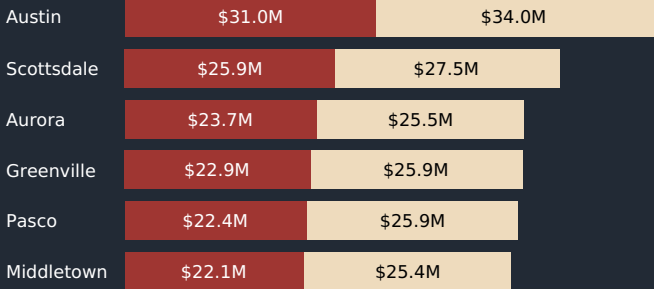


YTD Cars Sold by Dealer Region

Manual

Auto

Dealer Regi..



Company-Wise Sales Trend

Company	YTD Cars Sold	Difference in YTD ..	YTD Total Sales	% of Total YTD Ca..
Audi	#0.3K		\$5.8M	1.95%
BMW	#0.4K	\$3.4K	\$11.4M	3.36%
Buick	#0.2K	\$6.5K	\$7.8M	1.83%
Cadillac	#0.4K	\$10.1K	\$15.3M	2.74%
Chevrolet	#1.0K	-\$16.2K	\$27.1M	7.87%
Chrysler	#0.6K	-\$0.1K	\$16.0M	4.66%
Dodge	#0.9K	\$0.5K	\$25.0M	7.16%
Acura	#0.4K	-\$1.5K	\$9.3M	2.84%
Ford	#0.2K	\$2.8K	\$8.4M	2.53%