

Covid-19 Worldwide



Country

All

1/22/2020

5/14/2022

Total Confirmed

520.8M

Total Active

14.0M

Total Recovered

500.5M

Total Deaths

6M

Recovered/Confirmed

96.1%

Deaths/Confirmed

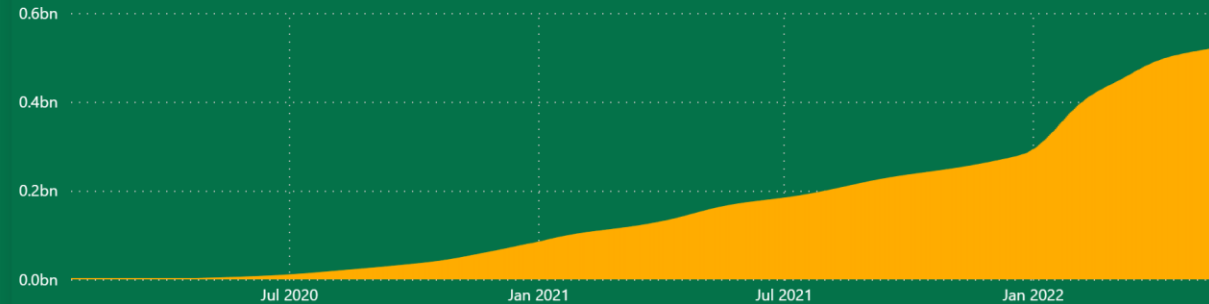
1.2%

Confirmed

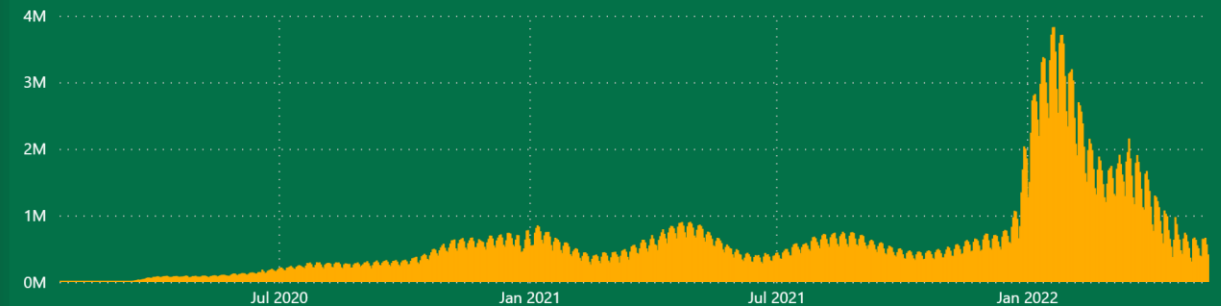
Recovered

Deaths

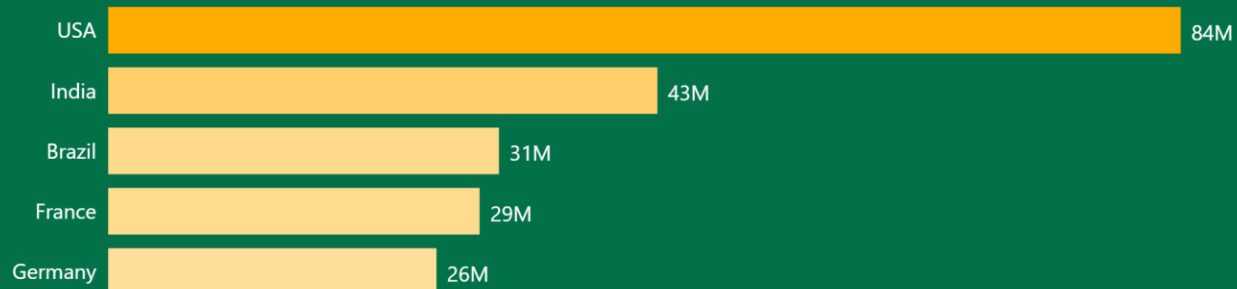
Total Confirmed



Daily Confirmed

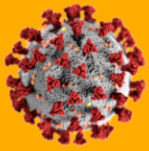


Top 5 Countries



Total Confirmed by Country





Covid-19 Worldwide



Country

All

1/22/2020

5/14/2022

Total Confirmed

520.8M

Total Active

14.0M

Total Recovered

500.5M

Total Deaths

6M

Recovered/Confirmed

96.1%

Deaths/Confirmed

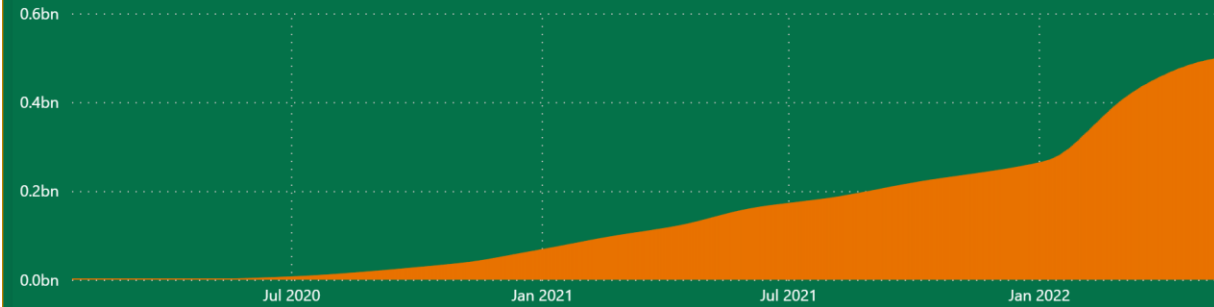
1.2%

Confirmed

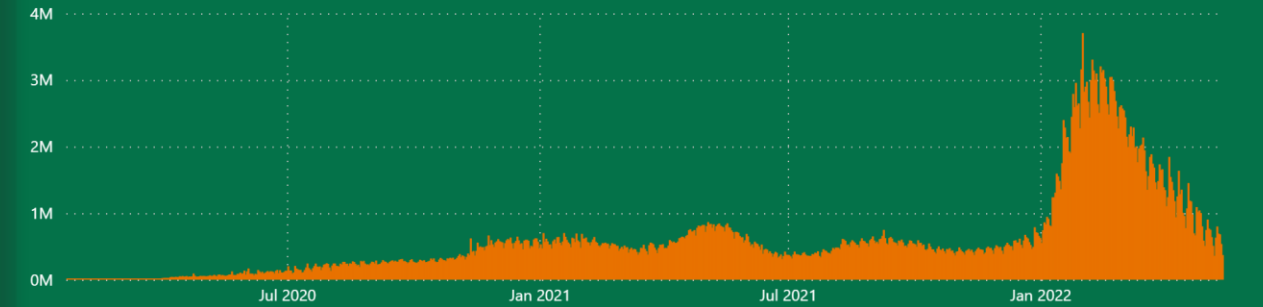
Recovered

Deaths


Total Recovered



Daily Recovered

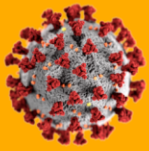


Top 5 Countries



Total Recovered by Country





Covid-19 Worldwide



Country

All

1/22/2020

5/14/2022

Total Confirmed

520.8M

Total Active

14.0M

Total Recovered

500.5M

Total Deaths

6M

Recovered/Confirmed

96.1%

Deaths/Confirmed

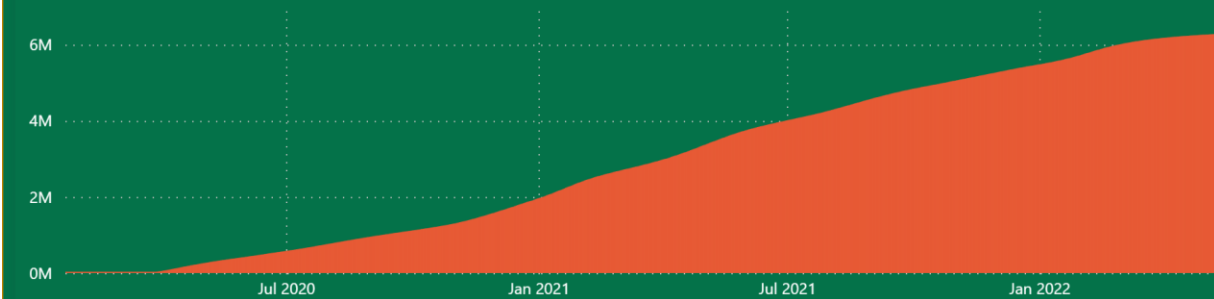
1.2%

Confirmed

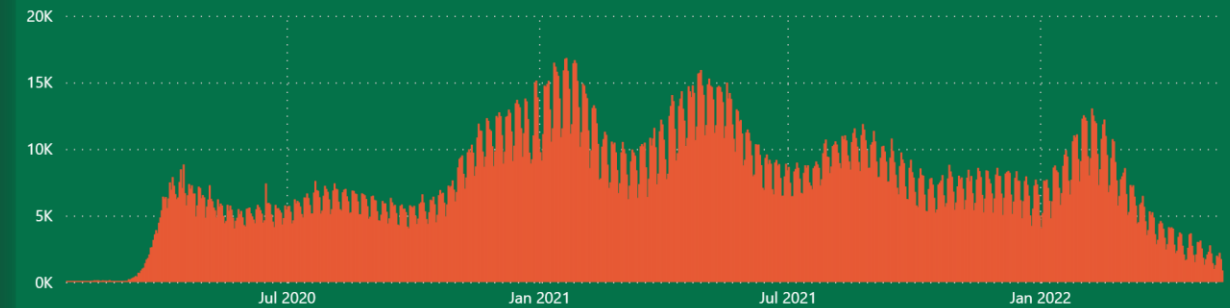
Recovered

Deaths

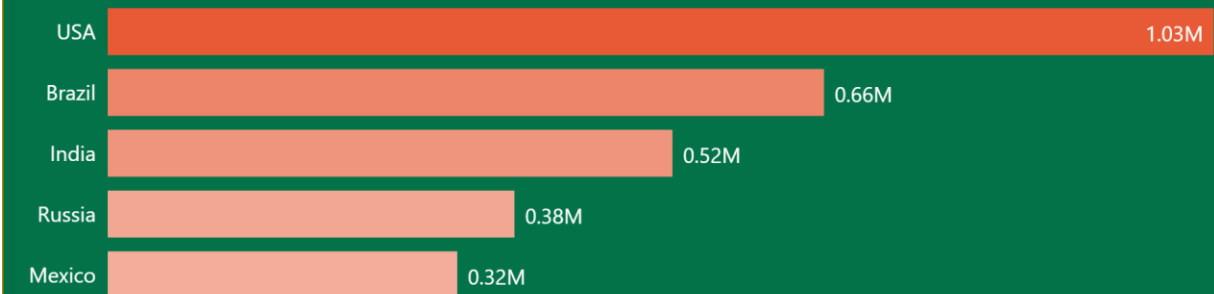
Total Deaths



Daily Deaths

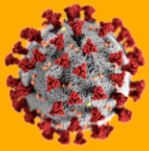


Top 5 Countries



Total Deaths by Country





Covid-19 Worldwide



Country

All

1/22/2020

5/14/2022

Total Confirmed

520.8M

Total Active

14.0M

Total Recovered

500.5M

Total Deaths

6M

Recovered/Confirmed

96.1%

Deaths/Confirmed

1.2%

Country	Total Confirmed	Total Active	Total Recovered	Total Deaths	Recovered Ratio	Death Ratio
USA	84209473	1938567	81244260	1026646	96.48%	1.22%
India	43121599	17692	42579693	524214	98.74%	1.22%
Brazil	30682094	298772	29718402	664920	96.86%	2.17%
France	29160802	856871	28156674	147257	96.56%	0.50%
Germany	25774509	1711202	23925400	137907	92.83%	0.54%
UK	22159805	325327	21657770	176708	97.73%	0.80%
Russia	18255337	236787	17640979	377571	96.63%	2.07%
S. Korea	17756627	0	17732966	23661	99.87%	0.13%
Italy	17030711	1001352	15864177	165182	93.15%	0.97%
Turkey	15053168	3040	14951238	98890	99.32%	0.66%
Spain	12127122	473589	11548089	105444	95.23%	0.87%
Viet Nam	10695036	1302379	9349592	43065	87.42%	0.40%
Argentina	9101319	76591	8895999	128729	97.74%	1.41%
Japan	8299584	344793	7924786	30005	95.48%	0.36%
Netherlands	8067116	60367	7984457	22292	98.98%	0.28%
Iran	7227683	67599	7018868	141216	97.11%	1.95%
Australia	6551624	391667	6152184	7773	93.90%	0.12%
Colombia	6095316	26666	5928829	139821	97.27%	2.29%
Indonesia	6050519	4825	5889241	156453	97.33%	2.59%
Poland	6003297	551990	5335100	116207	88.87%	1.94%
Mexico	5745652	376294	5044893	324465	87.80%	5.65%
Ukraine	5006460	0	4898011	108449	97.83%	2.17%

Total Cases by Country Over Month

