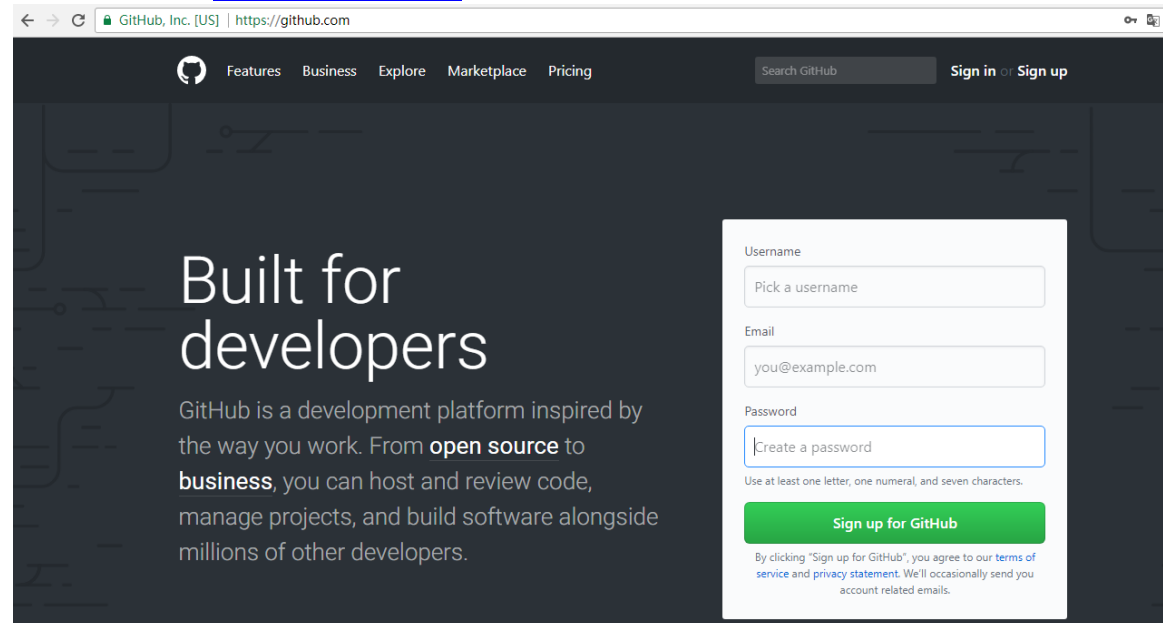


GitHub 使用指南

1. GitHub 使用指南详细教程：只使用囤书功能的友邻可以跳过，进入第二步

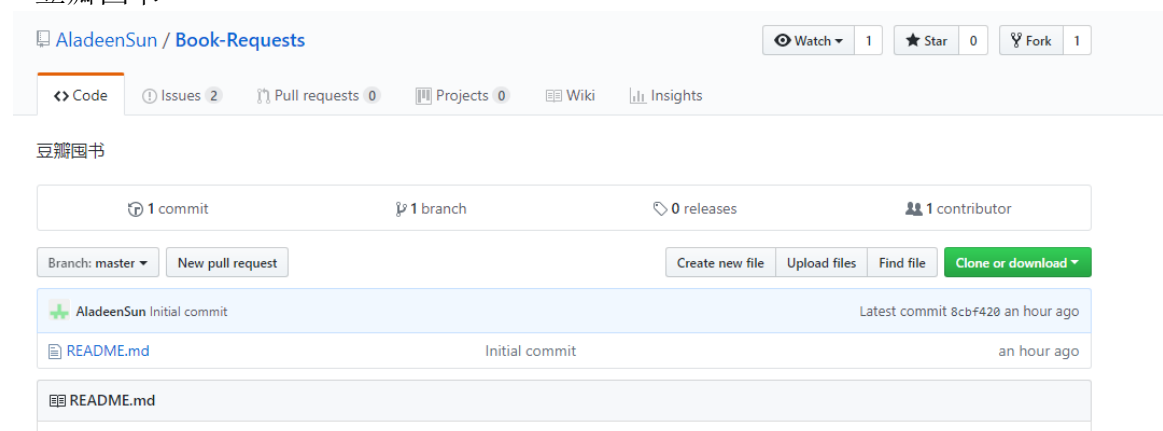
<https://www.zhihu.com/question/20070065>

2.注册账号：<https://github.com>



3.打开连接：<https://github.com/AladeenSun/Book-Requests>

豆瓣囤书



4.发布 连接信息

AladeenSun / Book-Requests

Watch 1 Star 0 Fork 1

Code Issues 1 Pull requests 0 Projects 0 Wiki Insights

第一步：点击 Label issues and pull requests for new contributors

Now, GitHub will help potential first-time contributors discover issues labeled with `help wanted` or `good first issue`

Dismiss

Filters is:issue is:open Labels Milestones

第二步：点击 New issue

1 Open 0 Closed Author Labels Projects Milestones Assignee Sort

求 xxx 书 #1 opened 42 minutes ago by AladeenSun

AladeenSun / Book-Requests

Watch 1

Code Issues 2 Pull requests 0 Projects 0 Wiki Insights

Title

Write Preview

AA B i “ < > ☞ ☰ ☷ ☹ ☶ ☵ ☲ ☱ ⌨ @ 📌

链接: <https://pan.baidu.com/s/1s94CbdZDRIIQGWzhi-F2nw>
密码: cdpl

编辑

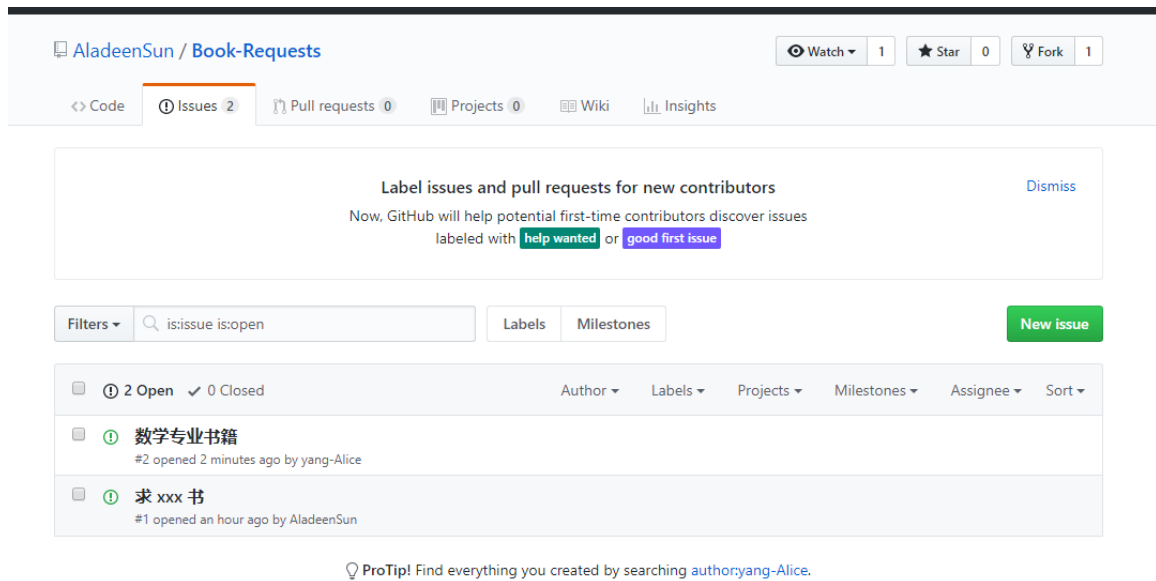
点击发布

Attach files by dragging & dropping, selecting them, or pasting from the clipboard.

Styling with Markdown is supported

Submit new issue

5. 成功



6. 发布 PDF

打开连接: <https://github.com/AladeenSun/Book-Requests>



上传你的文档