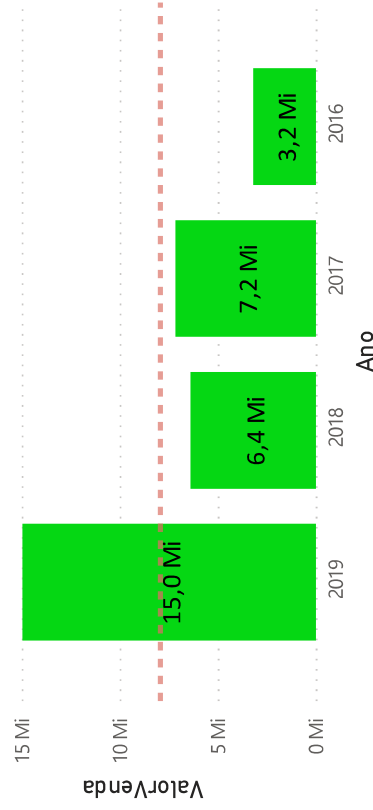


Dashboard De Vendas

Total de Vendas Por Ano

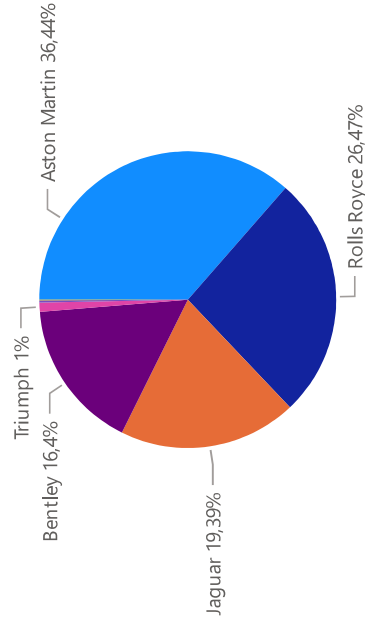


32 Mi

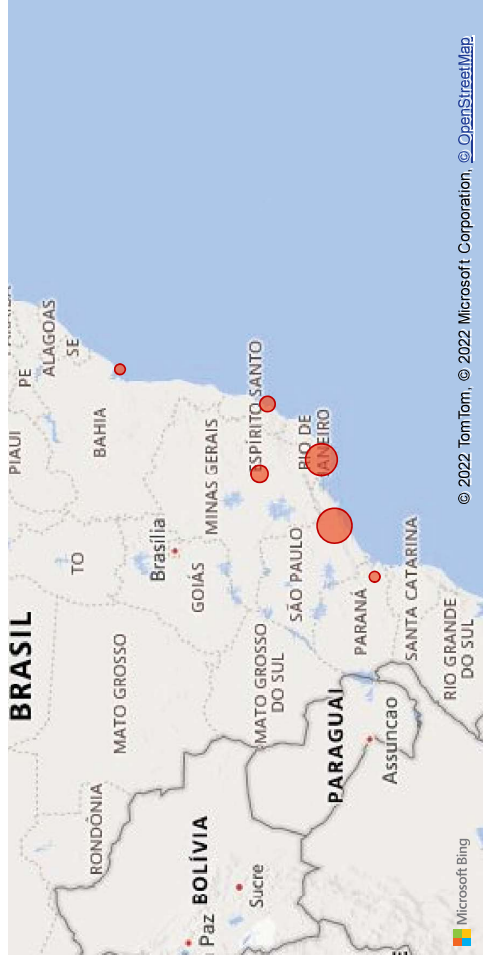
ValorVenda

Fabricante	ValorVenda	ValorCusto	CustoEntrega
Aston Martin	10686040	6704770	87450
Bentley	4951250	3148700	39350
Jaguar	6319000	4899700	46525
MGB	1011000	342000	550
Rolls Royce	7356900	4116225	63520
Triumph	875000	628500	2400
TVR	498750	570000	175
Total	31697940	20409895	239970

Custo de Entrega Por Fabricante



Custo da Mão De Obra Por Estado



Data Science
Academy