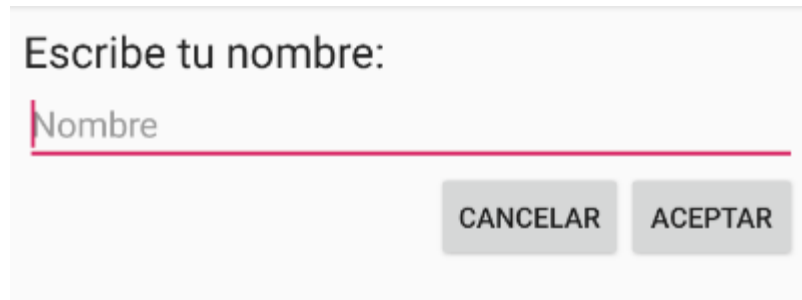


Ejercicios Layouts

1. Utiliza un *RelativeLayout* para realizar un diseño similar al siguiente:



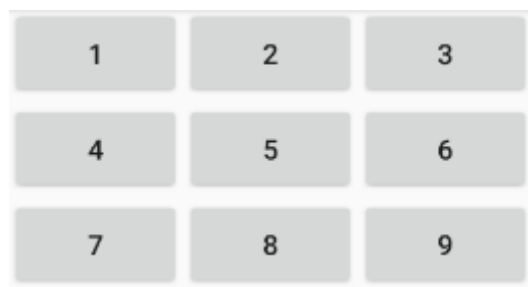
Escribe tu nombre:

Nombre

CANCELAR ACEPTAR

Detailed description: A screenshot of a mobile app interface. At the top, the text 'Escribe tu nombre:' is displayed. Below it is a text input field with the placeholder text 'Nombre'. To the right of the input field are two buttons: 'CANCELAR' and 'ACEPTAR'.


2. Utiliza un *TableLayout* para realizar un diseño similar al siguiente:



1	2	3
4	5	6
7	8	9

Detailed description: A screenshot of a mobile app interface showing a 3x3 grid of buttons. The buttons are labeled with the numbers 1 through 9, arranged in three rows and three columns.

3. Utiliza un *LinearLayout* horizontal que contenga en su interior otros *LinearLayout* para realizar un diseño similar al siguiente:



1	2	3	+
4	5	6	=
7	8	9	
0			C

Detailed description: A screenshot of a mobile app interface showing a calculator layout. It features a 4x4 grid of buttons. The first three rows contain buttons for digits 1-9, operators '+', '=', and a clear button 'C'. The fourth row contains a button for '0' and another 'C' button.

4. Utilizando el TableLayout, realiza un diseño similar a este

Año	Ciudad	Oro	Plata	Bronce
1900	París	1		
1976	Montreal		2	
1992	Barcelona	13	7	2
2012	Londres	3	10	4
Total		17	19	6