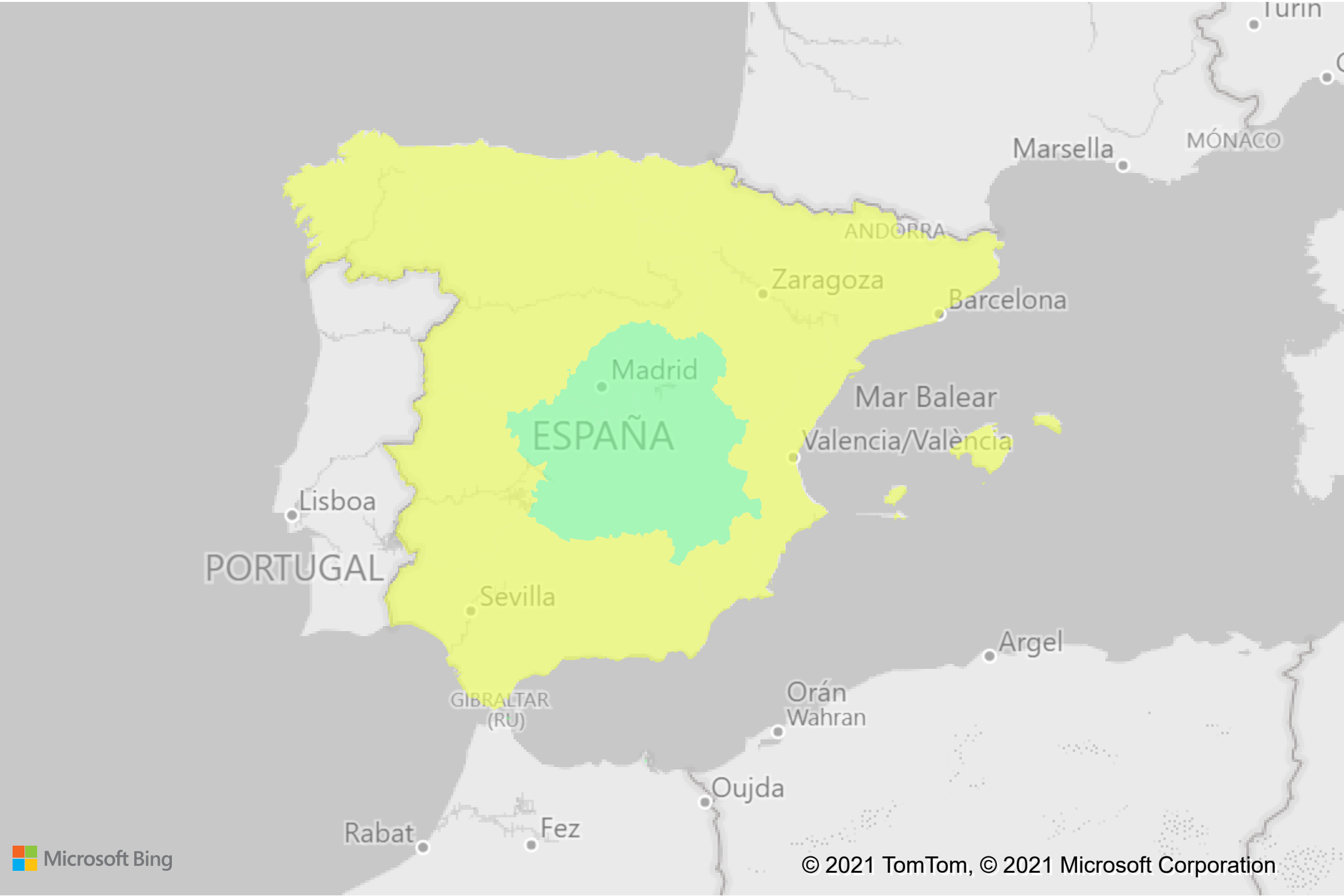


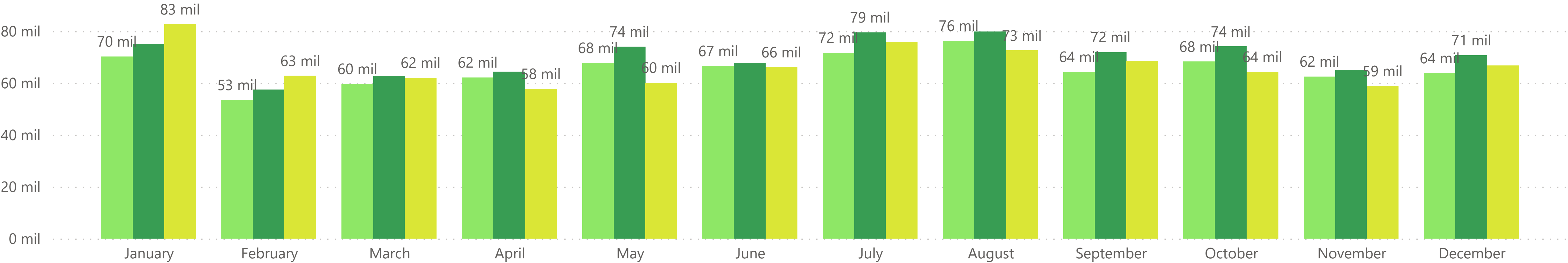
TONS OF RECYCLED GLASS ANALYSIS

CCAA	Year 18	Var 19vs18	Year 19	Var 20vs19	Year 20	TOTAL TONS
Andalucía	96.808,23	12,70 %	109.102,49	-4,83 %	103.834,02	309.744,74
Aragón	18.747,78	8,49 %	20.339,58	-2,30 %	19.870,88	58.958,24
Asturias (Principado de)	16.365,40	5,79 %	17.313,02	-0,31 %	17.260,17	50.938,59
Cantabria	11.270,28	7,30 %	12.093,58	-7,95 %	11.131,96	34.495,82
Castilla y León	43.291,05	4,29 %	45.149,64	-7,43 %	41.795,05	130.235,74
Castilla-La Mancha	21.840,03	4,72 %	22.869,96	1,60 %	23.236,20	67.946,20
Cataluña	156.322,95	6,53 %	166.533,22	-0,26 %	166.092,93	488.949,10
Comunidad Autónoma La Rioja	6.680,74	3,96 %	6.945,48	-2,59 %	6.765,82	20.392,04
Comunidad de Madrid	92.291,12	10,19 %	101.699,69	2,30 %	104.034,85	298.025,66
Comunidad Valenciana	84.451,81	4,87 %	88.564,78	-6,13 %	83.132,62	256.149,21
Extremadura	8.230,54	15,27 %	9.487,23	-2,46 %	9.253,48	26.971,25
Galicia	45.998,14	5,60 %	48.572,70	-3,44 %	46.899,83	141.470,67
Islas Baleares	40.323,65	5,57 %	42.568,64	-31,82 %	29.023,23	111.915,51
Total	745.035,21	7,06 %	797.622,22	-4,45 %	762.119,28	2.304.776,71

2020 VS 2019 POSITIVE OR NEGATIVE VARIATION



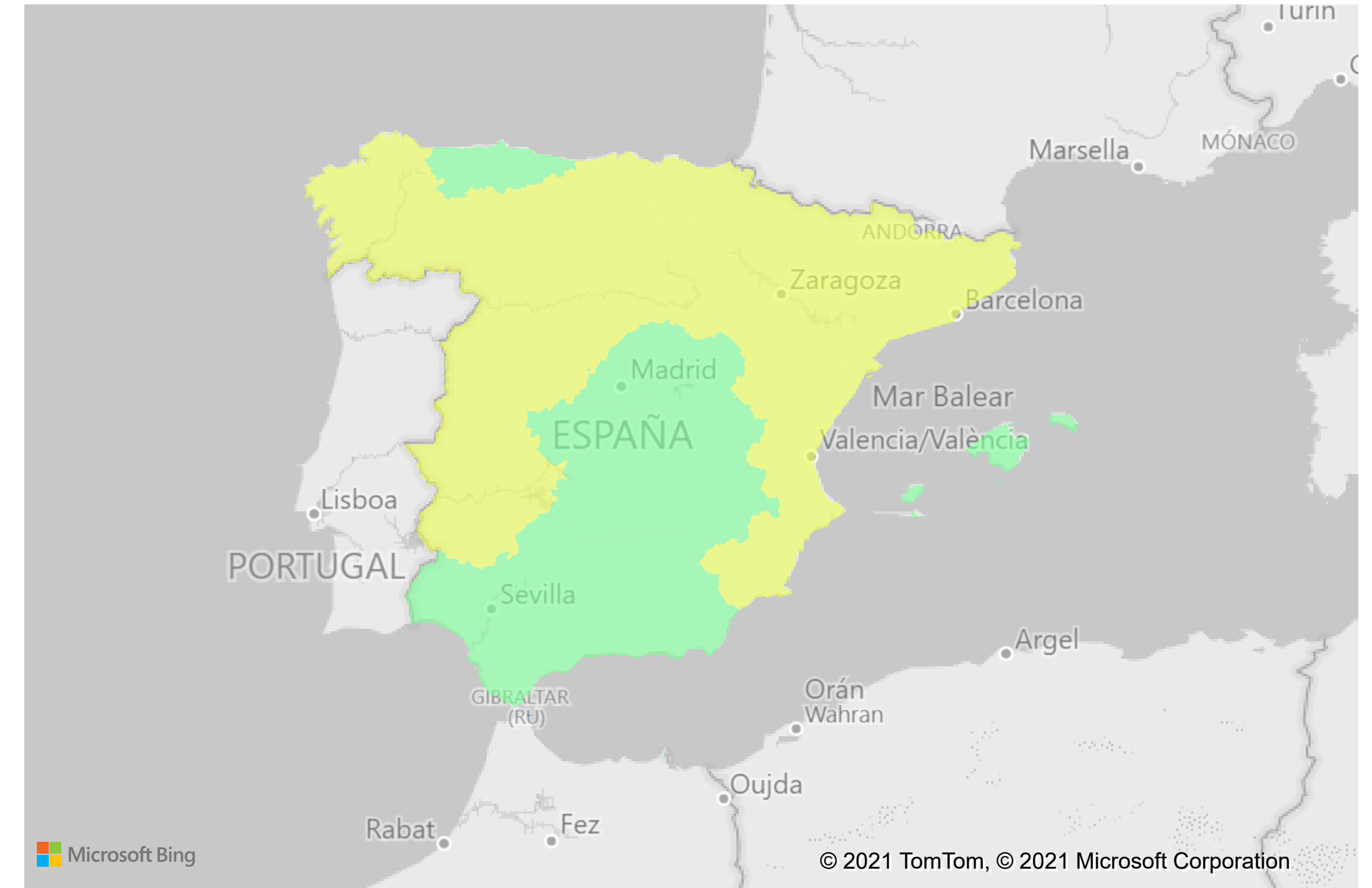
● Year 18 ● Year 19 ● Year 20



TONS RECYCLED AND CONTAINERS AVAILABLE IN 2020

CCAA	Year 20	Kgs/pers 20	Population	Containers	Pers/Cont
Andalucía	103.834,02	12,28	8456189	36738	230,18
Aragón	19.870,88	14,95	1329391	7027	189,18
Asturias (Principado de)	17.260,17	16,94	1018784	4763	213,90
Cantabria	11.131,96	19,10	582905	3842	151,72
Castilla y León	41.795,05	17,45	2394918	17486	136,96
Castilla-La Mancha	23.236,20	11,36	2045221	9790	208,91
Cataluña	166.092,93	21,35	7780479	38371	202,77
Comunidad Autónoma La Rioja	6.765,82	21,15	319914	1829	174,91
Comunidad de Madrid	104.034,85	15,34	6779888	22817	297,14
Comunidad Valenciana	83.132,62	16,44	5057353	25993	194,57
Extremadura	9.253,48	8,70	1063987	5707	186,44
Galicia	46.899,83	17,36	2701819	16970	159,21
Islas Baleares	29.023,23	24,77	1171543	5621	208,42
Total	762.119,28	16,90	45095343	222287	202,87

Over or under average Pers/Cont



● Kgs/pers 19 ● Kgs/pers 20

