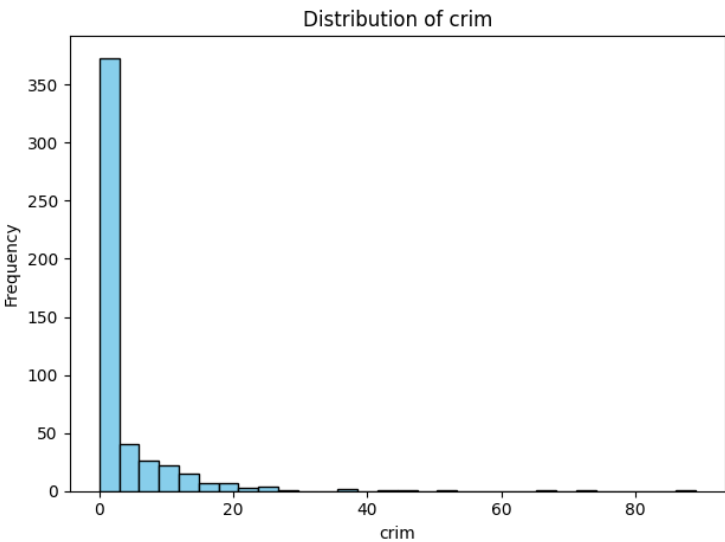
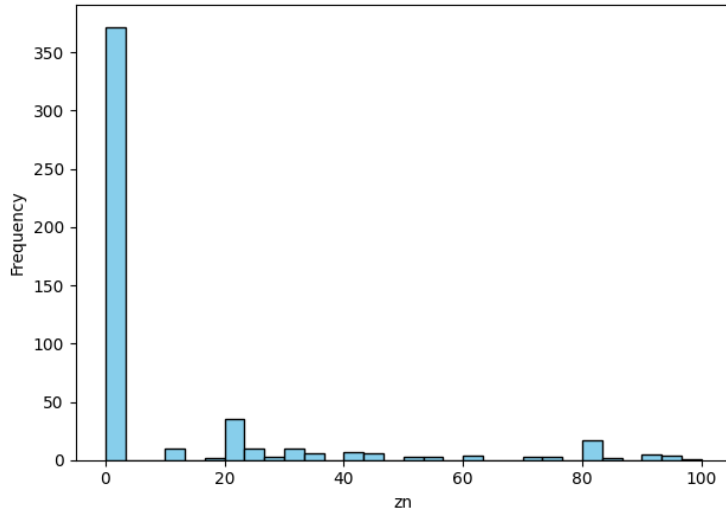


Houses summary

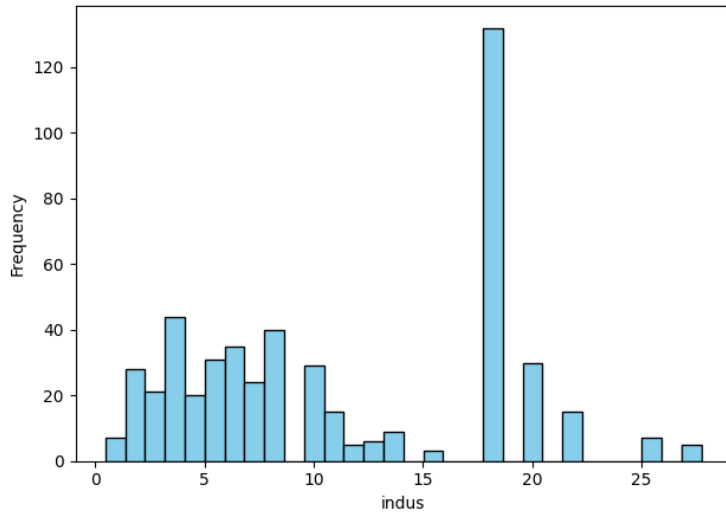
Metric	crim	zn	indus	chas	rm	age
count	506.0	506.0	506.0	506.0	506.0	506.0
mean	3.6135	11.3636	11.1368	0.0692	6.2846	68.5749
std	8.6015	23.3225	6.8604	0.254	0.7026	28.1489
min	0.0063	0.0	0.46	0.0	3.561	2.9
25%	0.082	0.0	5.19	0.0	5.8855	45.025
50%	0.2565	0.0	9.69	0.0	6.2085	77.5
75%	3.6771	12.5	18.1	0.0	6.6235	94.075
max	88.9762	100.0	27.74	1.0	8.78	100.0



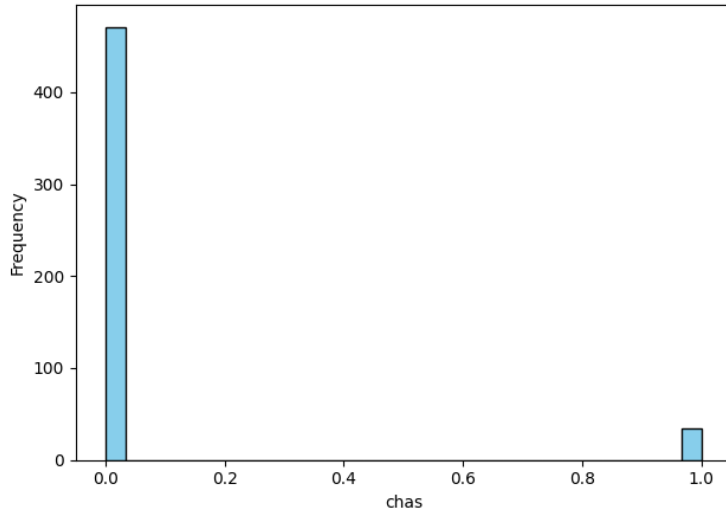
Distribution of zn



Distribution of indus



Distribution of chas



Distribution of rm

