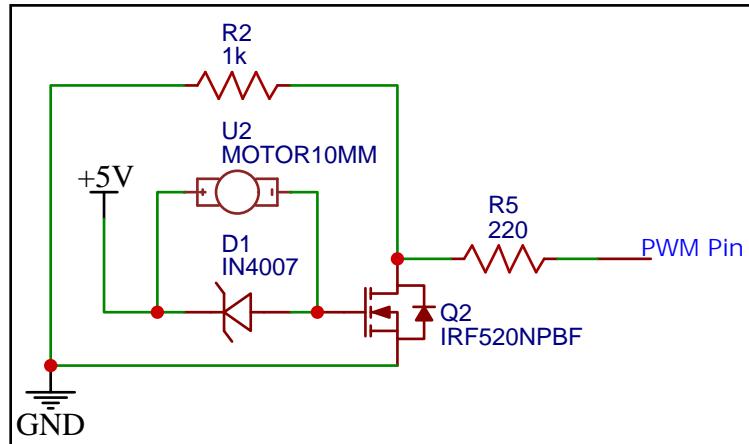
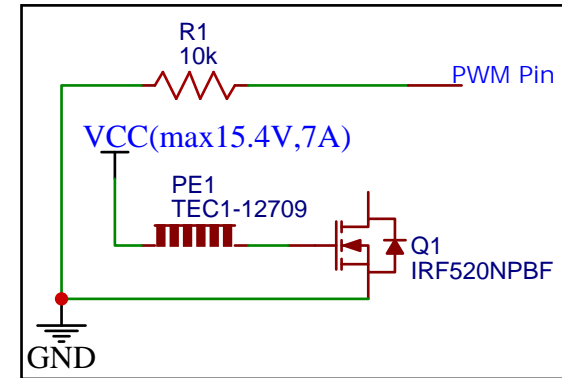


Vibration motor circuit



Peltier device circuit




PWM Pin: Digital Pin of the controller which supports PWM.

We used Arduino UNO Rev3. Precisely its PWM Pins 3,5,6,9,10,11

Both circuits can be repeated assigning a different PWM Pin to each of them (setting them in the code).

Our pinout setup was:

- Vibration motors: 3, 5, 6, 9
- Peltier devices: 10, 11

TITLE: Prototype circuits		REV: 1.0
	Company: Unitn	Sheet: 1/1
	Date: 2024-03-07 Drawn By: Simone	