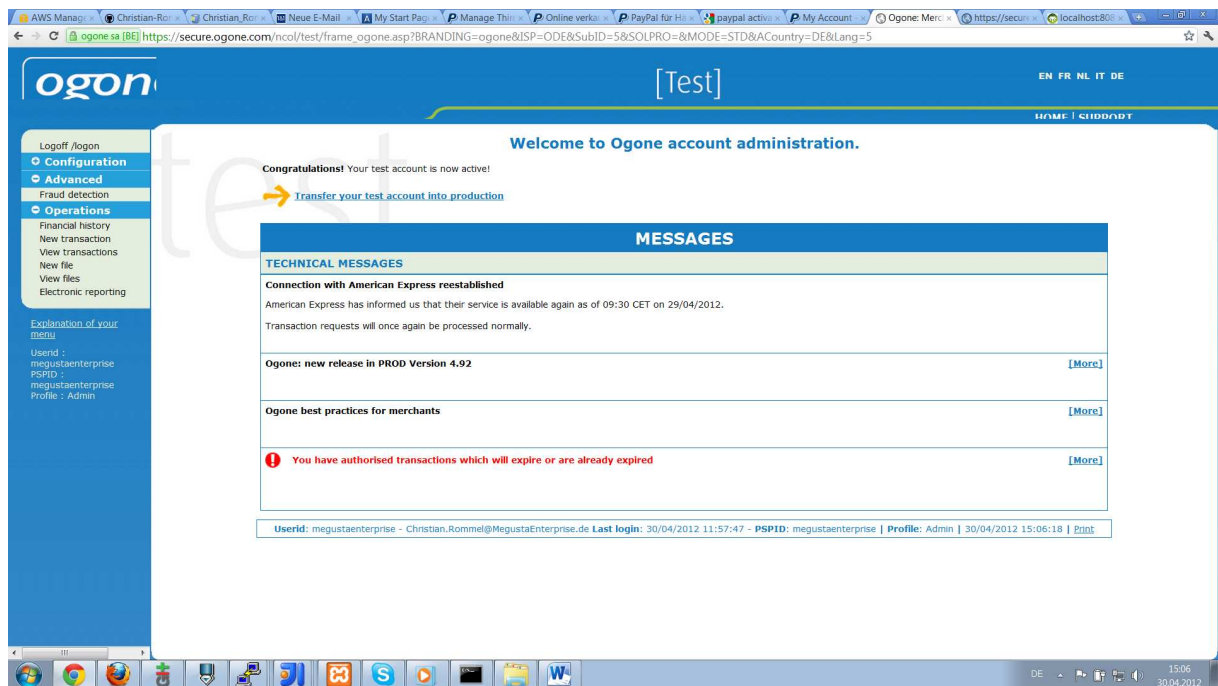


1. Account needs to be active



The screenshot shows the Ogone account administration interface. The top navigation bar includes the Ogone logo, a language selector ([Test]), and a user menu (HOME | SUBSCRIPTION). The left sidebar contains a navigation menu with options like Logoff, Configuration, Advanced, Fraud detection, and Operations. The main content area displays a welcome message: "Welcome to Ogone account administration." and a list of messages under the heading "MESSAGES". The messages include technical updates, a new release in PROD, and a warning about authorized transactions expiring.

MESSAGES

TECHNICAL MESSAGES

Connection with American Express reestablished
American Express has informed us that their service is available again as of 09:30 CET on 29/04/2012. Transaction requests will once again be processed normally.

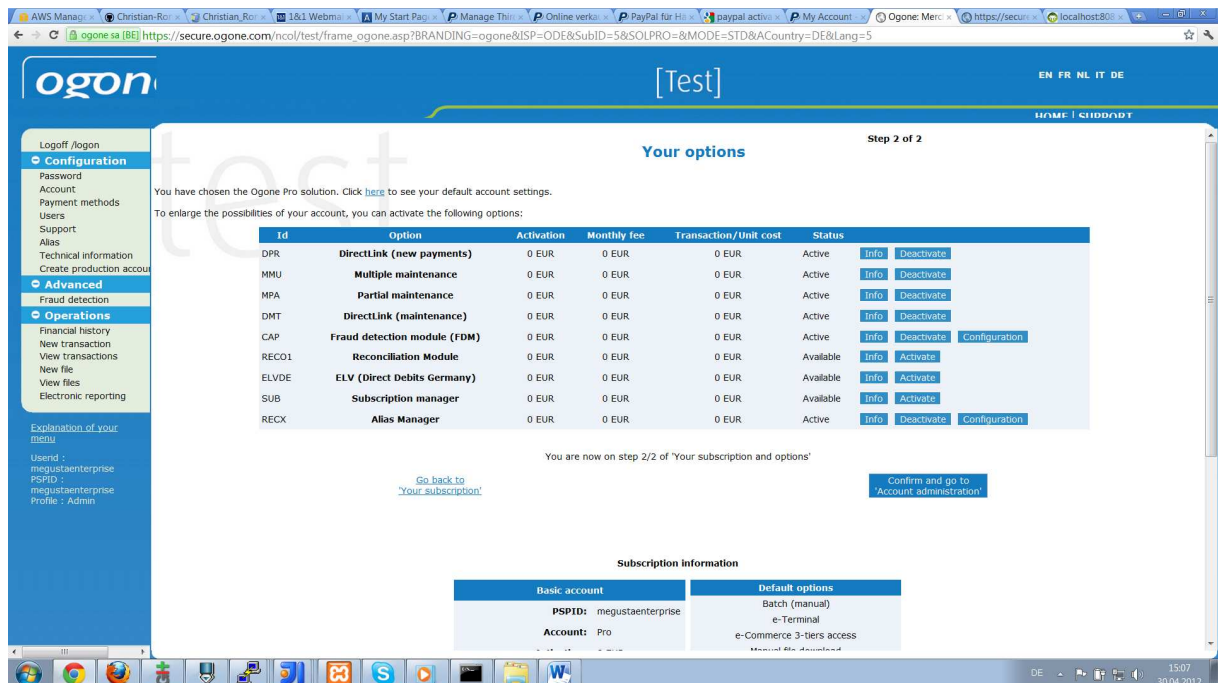
Ogone: new release in PROD Version 4.92 [More]

Ogone best practices for merchants [More]

You have authorised transactions which will expire or are already expired [More]

Userid: megustaenterprise - Christian.Rommel@MegustaEnterprise.de Last login: 30/04/2012 11:57:47 - PSPID: megustaenterprise | Profile: Admin | 30/04/2012 15:06:18 | Print

2. Active Options – default + alias manager (for recurring payments)



The screenshot shows the Ogone account administration interface, specifically the "Your options" section. The top navigation bar includes the Ogone logo, a language selector ([Test]), and a user menu (HOME | SUBSCRIPTION). The left sidebar contains a navigation menu with options like Logoff, Configuration, Advanced, Fraud detection, and Operations. The main content area displays the "Your options" section, which includes a table of active options and a "Subscription information" section.

Your options Step 2 of 2

You have chosen the Ogone Pro solution. Click [here](#) to see your default account settings.

To enlarge the possibilities of your account, you can activate the following options:

| Td | Option | Activation | Monthly fee | Transaction/Unit cost | Status | Info | Deactivate | Configuration |
|-------|------------------------------|------------|-------------|-----------------------|-----------|------|------------|---------------|
| DPR | DirectLink (new payments) | 0 EUR | 0 EUR | 0 EUR | Active | Info | Deactivate | |
| MMU | Multiple maintenance | 0 EUR | 0 EUR | 0 EUR | Active | Info | Deactivate | |
| MPA | Partial maintenance | 0 EUR | 0 EUR | 0 EUR | Active | Info | Deactivate | |
| DMT | DirectLink (maintenance) | 0 EUR | 0 EUR | 0 EUR | Active | Info | Deactivate | |
| CAP | Fraud detection module (FDM) | 0 EUR | 0 EUR | 0 EUR | Active | Info | Deactivate | Configuration |
| RECO1 | Reconciliation Module | 0 EUR | 0 EUR | 0 EUR | Available | Info | Activate | |
| ELVDE | ELV (Direct Debits Germany) | 0 EUR | 0 EUR | 0 EUR | Available | Info | Activate | |
| SUB | Subscription manager | 0 EUR | 0 EUR | 0 EUR | Available | Info | Activate | |
| RECX | Alias Manager | 0 EUR | 0 EUR | 0 EUR | Active | Info | Deactivate | Configuration |

You are now on step 2/2 of 'Your subscription and options'

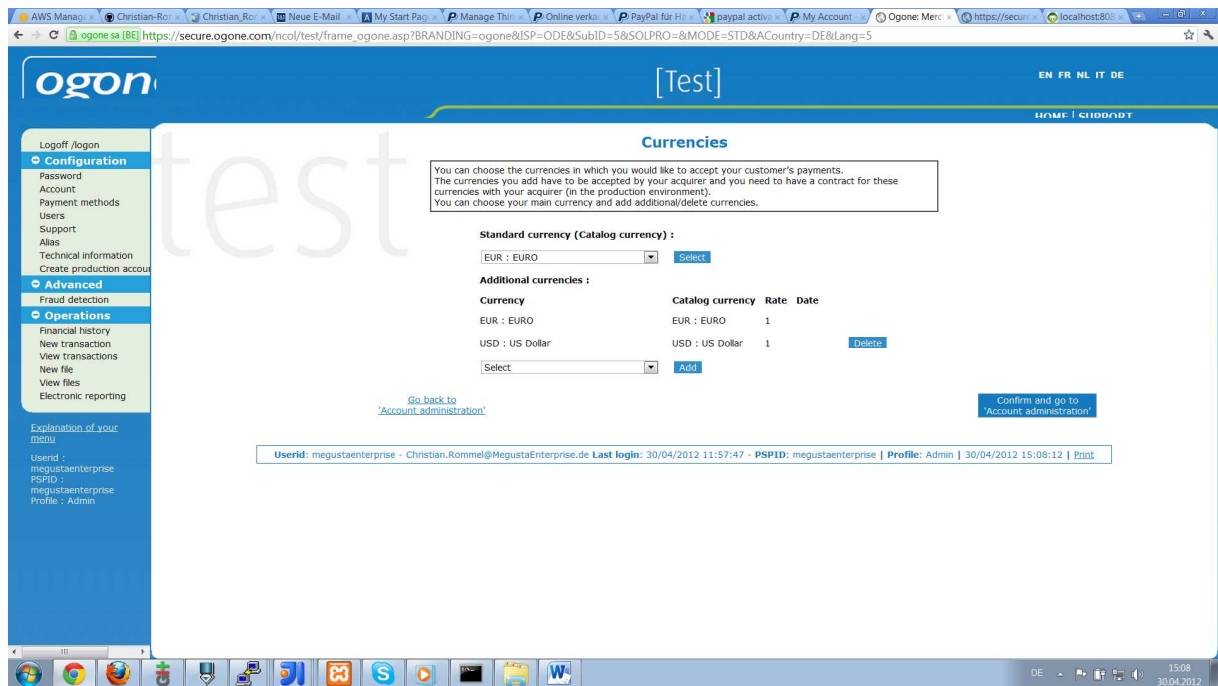
[Go back to 'Your subscription'](#)

[Confirm and go to 'Account administration'](#)

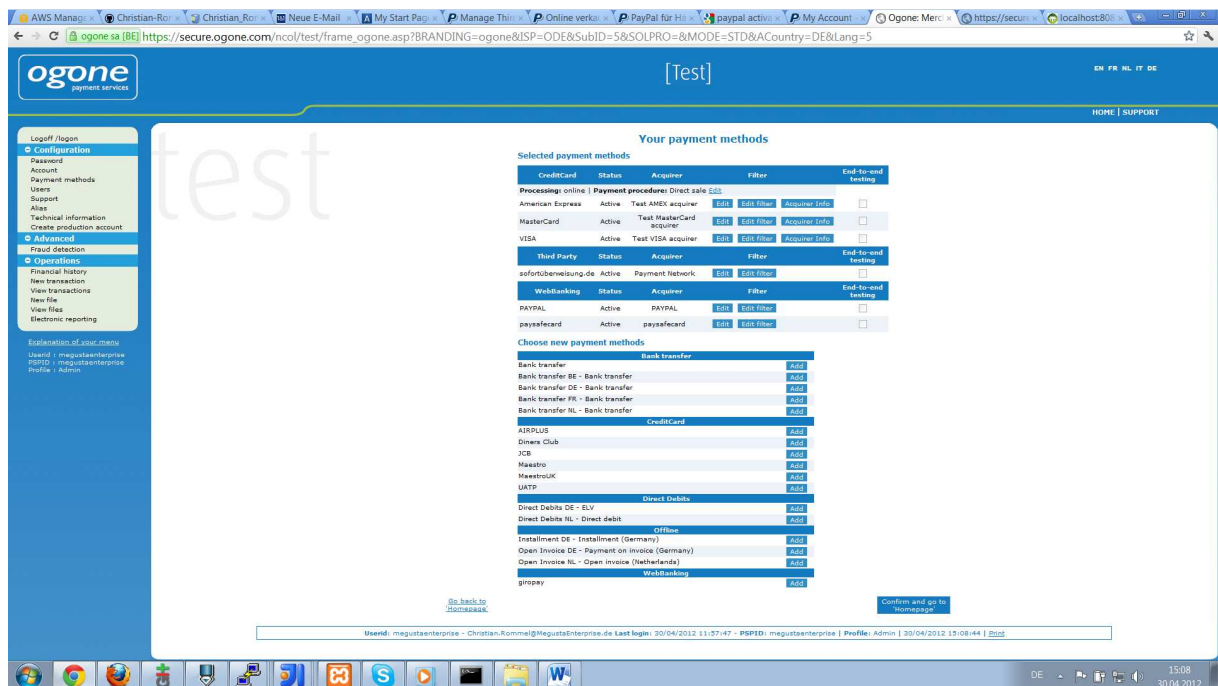
Subscription information

| Basic account | Default options |
|--------------------------|---------------------------|
| PSPID: megustaenterprise | Batch (manual) |
| Account: Pro | e-Terminal |
| | e-Commerce 3-tiers access |

3. Add currency from config



4. Activate payment methods



5. Add API User (no screenshot)
6. Technical information, many changes

ogone payment services [Test] EN FR NL IT DE HOME | SUPPORT

Logoff / login
Configuration
 Password
 Account
 Payment methods
 Users
 Support
 Alias
 Technical information
 Create production account
Advanced
 Fraud detection
Operations
 Financial history
 New transaction
 View transactions
 New file
 View files
 Electronic reporting

Explanation of your menu
 UserID : megustaenterprise
 PSPID : megustaenterprise
 Profile : Admin

Subscription Type
 Subscription: Ogone e-Commerce Pro
 ISP: ODE
 Subsidiary: Germany

Active transaction submission modes
 eCommerce
 eTerminal
 DirectLink
 Direct Maintenance

Global transaction parameters

Global security parameters

Payment Page layout

Data and origin verification

Transaction feedback

Transaction e-mails

Test info

Default operation code
☒ Sale
☐ Authorisation
 With Ogone e-Terminal, the default operation code you configured above will be valid for all transactions.
 With Ogone e-Commerce, Ogone DirectLink, Ogone Batch, you can override the default operation code configured above by sending along an operation code in the transaction details.

Default data capture (payment) procedure
☒ The default data capture (payment) procedure is only applicable if you have 'Authorisation' as the default operation code for your account or you included the 'Authorisation' operation code in the transaction details.
☐ Data capture by the merchant (manual or automatic).
☐ Automatic data capture by our system at the end of the day.
☐ Automatic data capture by our system after [0] days.

Payment retry
 The number of times you allow a customer to try the payment on the secure Ogone payment pages (with the same or different payment details) within a single order: [10]

Processing for individual transactions
☒ Always online (Immediate).
☐ Online but switch to offline in intervals when the online acquiring system is unavailable.
☐ Always offline (Scheduled).

Default ECI value
☒ 7 - e-commerce with SSL encryption
 It is vital that the ECI is defined in accordance with your acquirer's specifications. If an incorrect ECI is sent, it could infringe the rules set out in your acquiring agreement.
 With Ogone e-Commerce, the ECI will be determined dynamically depending on the transaction context.
 With Ogone e-Terminal, Ogone DirectLink, Ogone Batch, you can override the default ECI value configured above by submitting another ECI value in the transaction details.

Go back to homepage Confirm and go back to homepage Confirm and go to global security parameters

UserID: megustaenterprise - Christian.Rommel@MegustaEnterprise.de Last login: 30/04/2012 11:57:47 - PSPID: megustaenterprise | Profile: Admin | 30/04/2012 15:10:31 | [Logout](#)

ogone payment services [Test] EN FR NL IT DE HOME | SUPPORT

Logoff / login
Configuration
 Password
 Account
 Payment methods
 Users
 Support
 Alias
 Technical information
 Create production account
Advanced
 Fraud detection
Operations
 Financial history
 New transaction
 View transactions
 New file
 View files
 Electronic reporting

Explanation of your menu
 UserID : megustaenterprise
 PSPID : megustaenterprise
 Profile : Admin

Subscription Type
 Subscription: Ogone e-Commerce Pro
 ISP: ODE
 Subsidiary: Germany

Active transaction submission modes
 eCommerce
 eTerminal
 DirectLink
 Direct Maintenance

Global transaction parameters

Global security parameters

Payment Page layout

Data and origin verification

Transaction feedback

Transaction e-mails

Test info

Hashing method
 This configuration affects all signature checks of which the pass phrases are configured under "Data and origin verification" and "Transaction feedback".
☒ Hash algorithm:
☒ SHA-1
☐ SHA-256
☐ SHA-512
☒ Character encoding:
☐ Use the character encoding expected with the initial transaction request (depending on the URL called)
☐ ISO-8859-1
☒ UTF-8

Go back to homepage Confirm and go back to homepage Confirm and go to Payment Page layout

UserID: megustaenterprise - Christian.Rommel@MegustaEnterprise.de Last login: 30/04/2012 11:57:47 - PSPID: megustaenterprise | Profile: Admin | 30/04/2012 15:10:56 | [Logout](#)

AWS Manag... Christian-Ro... Christian-Ro... Neue E-Mail... My Start Pag... Manage Thin... Online verke... PayPal für Hi... paypal activ... My Account... Ogone: Merc... https://secur... localhost80... [Test] EN FR NL IT DE HOME | SUPPORT

ogone payment services

Logoff /login
Configuration
Password
Account
Payment methods
Users
Support
Alias
Technical information
Create production account
Advanced
Fraud detection
Operations
Financial history
New transaction
View transactions
New file
View files
Electronic reporting
Explanation of your menu
Userid : megustaenterprise
PSPID : megustaenterprise
Profile : Admin

test

Your technical settings

Subscription Type
Subscription: Ogone e-Commerce Pro
ISP: ODE
Subsidiary: Germany

Active transaction submission modes
eCommerce
eTerminal
DirectLink
Direct Maintenance

Global transaction parameters Global security parameters Payment Page layout Data and origin verification Transaction feedback Transaction e-mails Test Info

Cancel button
☐ Hide the "Cancel" button on the Ogone secure payment pages.

Back button redirection
URL of the web page to display to the customer when he clicks the "back" button on our secure payment page.

Go back to Global security parameters Confirm and go back to Homepage Confirm and go to Data and origin verification

Userid: megustaenterprise - Christian.Kornel@megustaenterprise.de Last login: 30/04/2012 11:57:47 - PSPID: megustaenterprise | Profile: Admin | 30/04/2012 15:11:33 | [Logout](#)

DE 15:11 30.04.2012

AWS Manag... Christian-Ro... Christian-Ro... Neue E-Mail... My Start Pag... Manage Thin... Online verke... PayPal für Hi... paypal activ... My Account... Ogone: Merc... https://secur... localhost80... [Test] EN FR NL IT DE HOME | SUPPORT

ogone payment services

Logoff /login
Configuration
Password
Account
Payment methods
Users
Support
Alias
Technical information
Create production account
Advanced
Fraud detection
Operations
Financial history
New transaction
View transactions
New file
View files
Electronic reporting
Explanation of your menu
Userid : megustaenterprise
PSPID : megustaenterprise
Profile : Admin

test

Your technical settings

Subscription Type
Subscription: Ogone e-Commerce Pro
ISP: ODE
Subsidiary: Germany

Active transaction submission modes
eCommerce
eTerminal
DirectLink
Direct Maintenance

Global transaction parameters Global security parameters Payment Page layout Data and origin verification Transaction feedback Transaction e-mails Test Info

Checks for e-Commerce
URL of the merchant page containing the payment form that will call the page:ordenstandard.asp
You may enter several URLs, separated by ";".

SHA-1H Pass phrase
***** visible

Checks for Ogone e-Terminal and Ogone Batch (Manual)
When using these transaction submission modes, you have to log into the back-office beforehand.

Checks for Ogone DirectLink
When using these transaction submission modes, login details have to be transmitted in the HTTP parameters.
IP address of the server calling the APIs used for any automatic or direct processing.
You may enter several IP addresses, separated by ";".

SHA-1H Pass phrase

Go back to Payment Page layout Confirm and go back to Homepage Confirm and go to Transaction feedback

Userid: megustaenterprise - Christian.Kornel@megustaenterprise.de Last login: 30/04/2012 11:57:47 - PSPID: megustaenterprise | Profile: Admin | 30/04/2012 15:11:48 | [Logout](#)

DE 15:11 30.04.2012

o gone payment services [Test] EN FR NL IT DE HOME | SUPPORT

Logoff /login
 Configuration
 Password
 Account
 Payment methods
 Users
 Support
 Alias
 Technical information
 Create production account
 Advanced
 Fraud detection
 Operations
 Financial history
 New transaction
 View transactions
 New file
 View files
 Electronic reporting
 Evaluation of your menu
 Userid : megustaenterprise
 PIGNO : megustaenterprise
 Profile : Admin

Subscription Type
 Subscription: Ogone e-Commerce Pro
 ISP: OCE
 Subsidiary: Germany

Active transaction submission modes
 e-Commerce
 eTerminal
 Directlink
 Direct Maintenance

Global transaction parameters Global security parameters Payment Page layout Data and origin verification Transaction feedback Transaction e-mails Test Info

e-Commerce

HTTP redirection in the browser

URL of the web page to be displayed to the customer after the payment process:

Accepturl: displayed when the payment has been authorized, stored, accepted or is waiting to be accepted.

Declineurl: displayed when the acquirer declines the authorization more than the maximum permissible number of times (as defined in the payment retry section of the global transaction parameters tab).

Exceptionurl: displayed when the payment result is uncertain.

Cancelurl: displayed when the customer cancels the payment.

You can overwrite the default redirection URLs configured above by sending along redirection URLs in the transaction details.

☒ I want to receive transaction feedback parameters on the redirection URLs.

☐ I want Ogone to display a short text to the customer on the secure payment page if a redirection to my website is detected immediately after the payment process.

Direct HTTP server-to-server request

Timing of the request

☐ No request.
☐ Always deferred (not immediately after the payment).
☒ Always online (immediately after the payment to allow customization of the response seen by the customer).
☐ Online but switch to a deferred request in intervals when the online requests fail.

URL of the merchant's post-payment page:

If the payment's status is "accepted", "on hold" or "uncertain":
<http://ec2-79-125-80-37.eu-west-1.compute.amazonaws.com/ogone-usa/>

If the payment's status is "cancelled by the client" or "too many rejections by the acquirer":
<http://ec2-79-125-80-37.eu-west-1.compute.amazonaws.com/ogone-usa/>

Request method

o gone payment services [Test] EN FR NL IT DE HOME | SUPPORT

Logoff /login
 Configuration
 Password
 Account
 Payment methods
 Users
 Support
 Alias
 Technical information
 Create production account
 Advanced
 Fraud detection
 Operations
 Financial history
 New transaction
 View transactions
 New file
 View files
 Electronic reporting
 Evaluation of your menu
 Userid : megustaenterprise
 PIGNO : megustaenterprise
 Profile : Admin

Request method
☒ POST
☐ GET

Dynamic e-Commerce Parameters

This exchange box allows you to select or deselect the parameters you wish to receive as feedback for a transaction and move them from one box to another. Please note that NCEROK, PAYID, ORDERID, STATUS are default parameters and selected as such and cannot be removed.

Available Selected
 XAVADDRESS
 XAVCHECK
 XAVZIP
 ACCEPTANCE
 ALIAS
 AMOUNT
 BIN
 BRAND
 CARDNO
 COUNTRY

General

☐ I want Ogone to display a "processing" message to the customer during payment processing.

☐ I want Ogone to re-launch the "end of transaction" (post-payment request/redirection) process if required.

All transaction submission modes

Security for request parameters

SHA-OUI Pass phrase

HTTP request for status changes

Timing of the request

☒ No request.
☐ Only at the authorization request of the order.
☐ For each offline status change (payment, cancellation...).

URL on which the merchant wishes to get a deferred HTTP request, should the status of a transaction change offline.

Directlink

Dynamic Parameters

This exchange box allows you to select or deselect the parameters you wish to receive as feedback for a transaction and move them from one box to another. Please note that NCEROK, PAYID, ORDERID, STATUS are default parameters and selected as such and cannot be removed.

Available Selected

Logoff / login

Configuration

Payment methods

Users

Support

Alias

Technical information

Create production account

Advanced

Fraud detection

Operations

Financial history

View transactions

View files

Electronic reporting

Escalation of your menu

Userid : megasuiteenterprise

Rightid : megasuiteenterprise

Profile : Admin

AMOUNT

BR

BRAND

CARDNO

CCTCV

General

I want Ogone to display a "processing" message to the customer during payment processing.

I want Ogone to re-launch the "end of transaction" (post-payment request/redirection) process if required.

All transaction submission modes

Security for request parameters

SHA-OUT Pass phrase

Visible

HTTP request for status changes

Timing of the request

No request

Only at the authorization request of the order

For each offline status change (payment, cancellation...).

URL on which the merchant wishes to get a deferred HTTP request, should the status of a transaction change offline.

Directlink

Dynamic Parameters

This exchange box allows you to select or deselect the parameters you wish to receive as feedback for a transaction and move them from one box to another. Please note that NCERROR, PAYID, ORDERID, STATUS are default parameters and selected as such and cannot be removed.

Available

Selected

AMOUNT

BR

BRAND

ACCEPTANCE

ALIAS

AMOUNT

BATCHID

CARDNO

CCTCV

CURRENCY

Go back to

Data and origin verification

Confirm and go back to

Homepage

Confirm and go to

Transaction e-mail

Userid: megasuiteenterprise - Christian.Rommel@megasuiteenterprise.de Last login: 30/04/2012 11:57:47 - PSPID: megasuiteenterprise | Profile: Admin | 30/04/2012 15:12:06 | [Logout](#)

DE

15:12

30.04.2012