

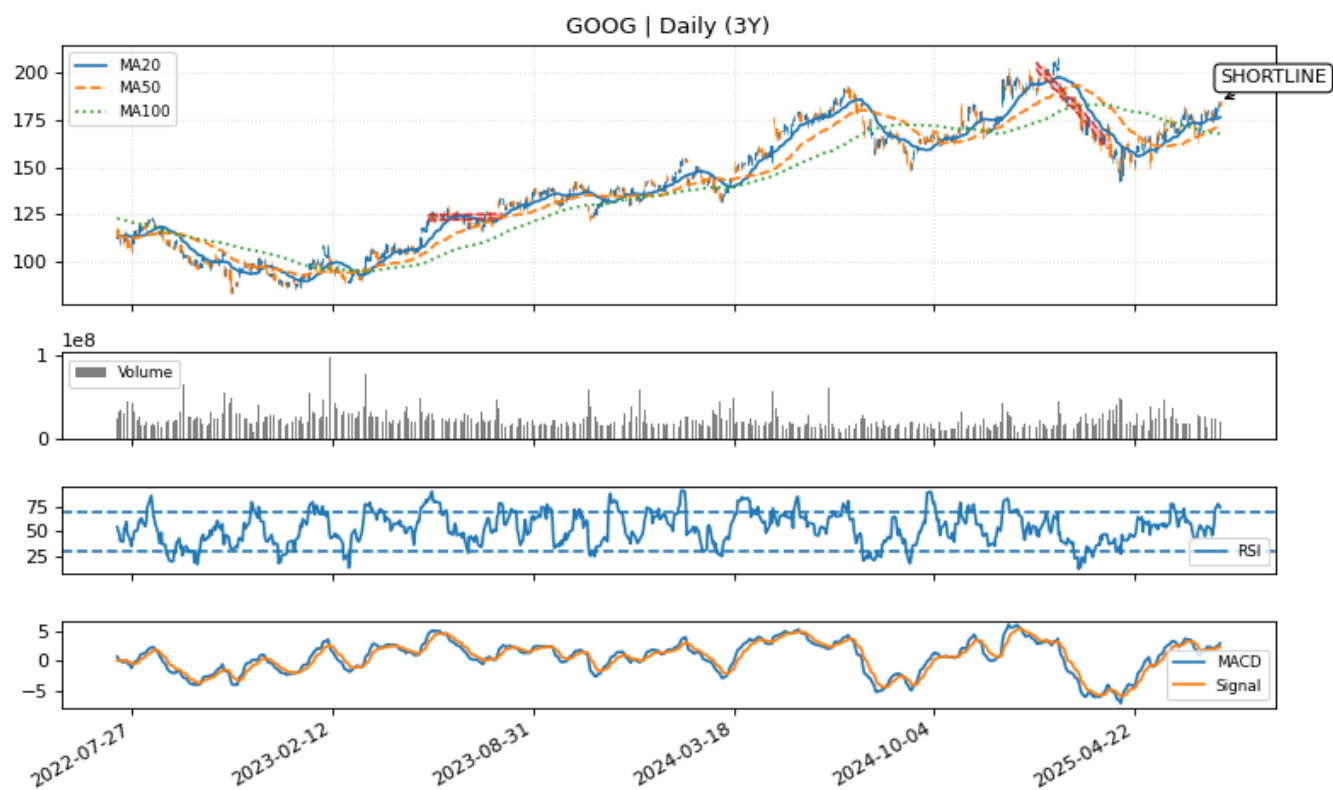
Stock Pattern Summary Report

Date: 2025-07-16

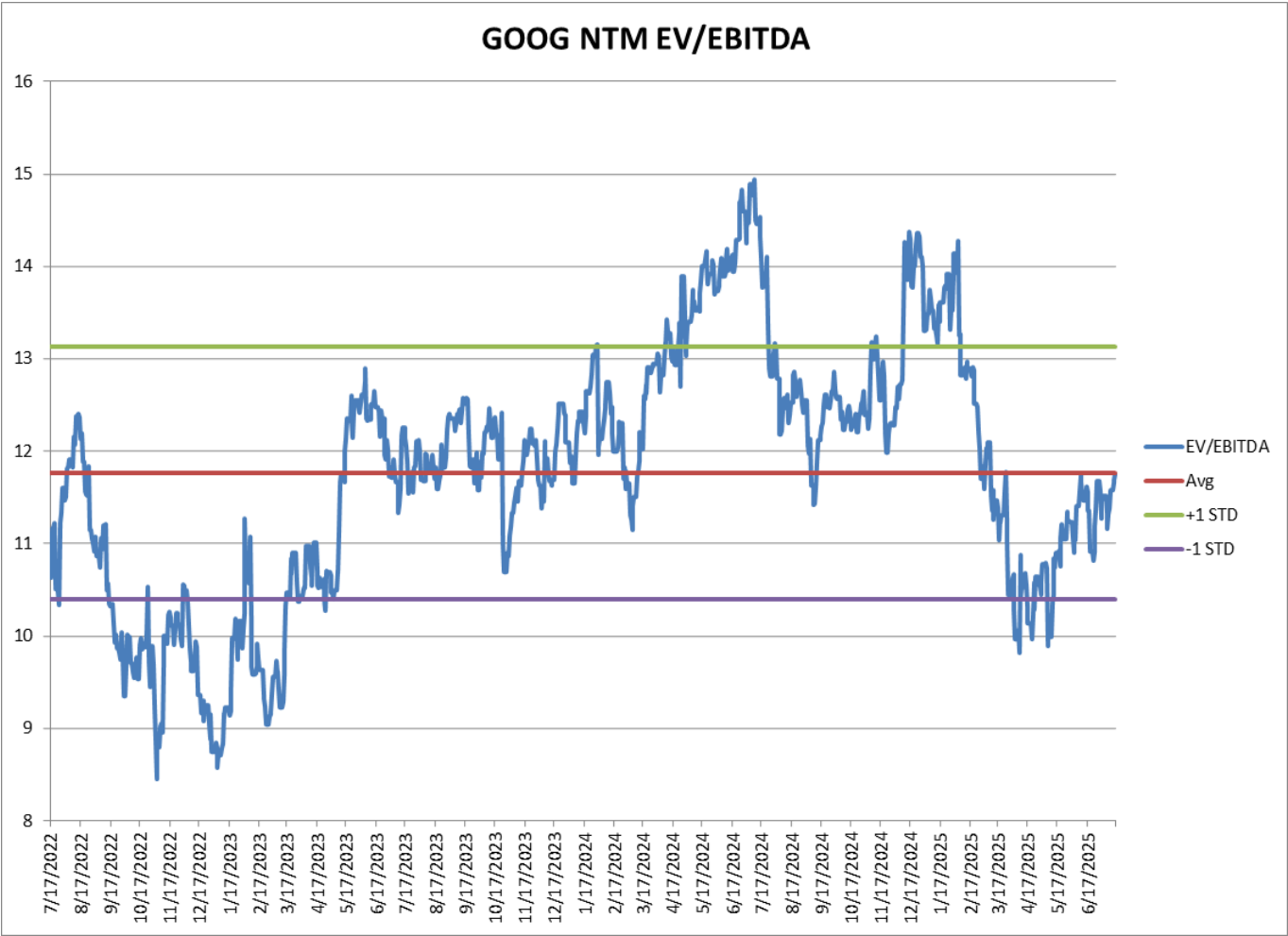
Stock Overview Summary

Ticker	Period	Freq	Classification	Pattern
GOOG	3Y	daily	Bearish	SHORTLINE

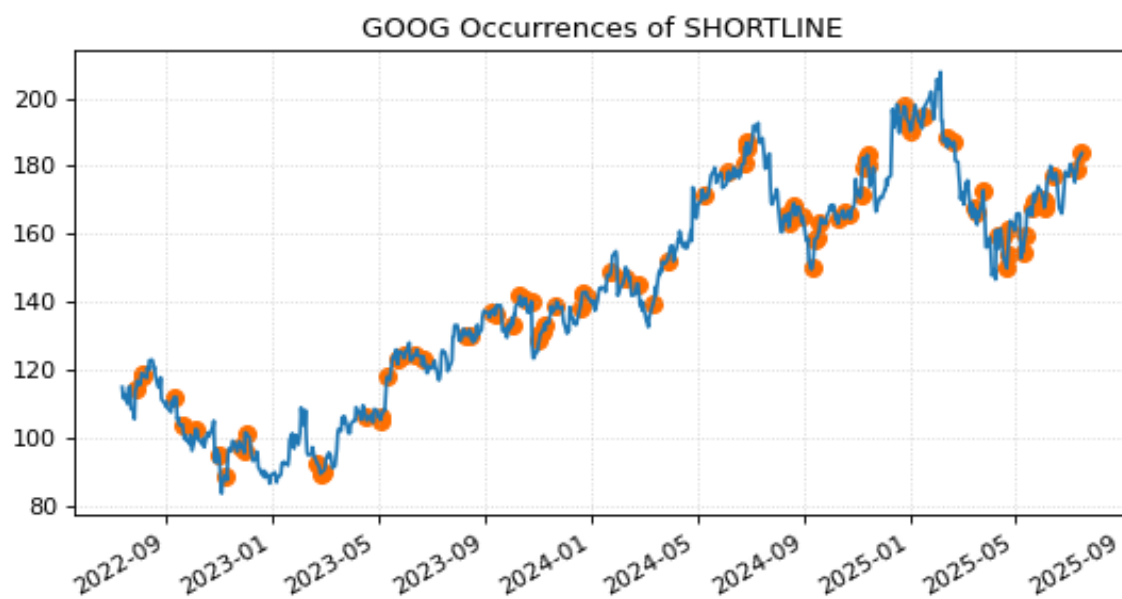
GOOG | Chart & Indicators



GOOG EV/EBITDA (VBA Export)



GOOG Pattern Occurrences: 89



GOOG Price Matches ($\pm 2\%$ of 183.77)

Price	1Y Return %	2Y Return %
183.77	0.00	0.00

GOOG Top 20 Patterns & Returns

Pattern	Count	1Y Return %	2Y Return %
LOGLINE	156	41.62	72.01
SPINNINGTOP	150	41.56	67.28
BELTHOLD	134	41.78	68.43
CLOSINGMARUBOZU	106	41.68	73.57
HIKKAKE	100	45.29	66.11
DOJI	93	43.08	67.58
LONGLEGGEDDOJI	93	43.08	67.58
SHORTLINE	89	40.13	59.40
HIGHWAVE	88	40.52	66.59
RICKSHAWMAN	68	41.56	64.13
HARAMI	64	41.61	61.01
ENGULFING	56	40.75	74.28
MARUBOZU	40	40.03	74.36
3OUTSIDE	22	36.26	70.58
3INSIDE	20	48.19	80.66
HARAMICROSS	18	37.95	57.13
SHOOTINGSTAR	18	40.98	60.13
DOJISTAR	14	46.10	90.59
HAMMER	14	39.14	64.64
INVERTEDHAMMER	14	32.76	48.17

GOOG Forward Returns Table

Batch Date	EV/EBITDA	Price	1Y Fwd Return %	Rating
8/10/2022	12.157	120.65	-12.95	BUY
8/12/2022	12.374	122.65	-13.65	BUY
8/13/2022	12.374	122.65	-13.65	BUY
8/14/2022	12.374	122.65	-13.65	BUY
8/15/2022	12.408	122.88	-13.1	BUY
8/16/2022	12.367	122.51	-14.61	BUY
8/17/2022	12.131	120.32	-13.19	BUY
8/18/2022	12.194	120.86	-10.33	BUY
5/17/2023	12.135	121.48	23.77	BUY
5/18/2023	12.352	123.52	24.38	BUY
5/19/2023	12.333	123.25	24.78	BUY
5/20/2023	12.333	123.25	24.78	BUY
5/21/2023	12.333	123.25	24.78	BUY
5/22/2023	12.596	125.87	23.02	BUY
5/23/2023	12.325	123.29	24.14	BUY
5/24/2023	12.147	121.64	16.57	BUY
5/25/2023	12.431	124.35	14.76	BUY
5/26/2023	12.549	125.43	14.44	BUY
5/27/2023	12.549	125.43	14.44	BUY
5/28/2023	12.549	125.43	14.44	BUY
5/29/2023	12.549	125.43	15.55	BUY
5/30/2023	12.424	124.64	16.66	BUY
5/31/2023	12.413	123.37	16.57	BUY
6/1/2023	12.512	124.37	18.37	BUY
6/2/2023	12.61	125.23	19.96	BUY
6/3/2023	12.61	125.23	19.96	BUY
6/4/2023	12.61	125.23	19.96	BUY
6/7/2023	12.358	122.94	19.68	BUY
6/8/2023	12.324	122.67	17.34	BUY
6/9/2023	12.34	122.87	15.37	BUY
6/10/2023	12.34	122.87	15.37	BUY
6/11/2023	12.34	122.87	15.37	BUY
6/12/2023	12.395	124.35	17.34	BUY
6/13/2023	12.51	124.43	14.28	BUY
6/14/2023	12.498	124.38	15.65	BUY
6/16/2023	12.474	124.06	17.11	BUY
6/17/2023	12.474	124.06	17.11	BUY
6/18/2023	12.474	124.06	17.11	BUY
6/19/2023	12.474	124.06	11.84	BUY
6/20/2023	12.439	123.85	13.12	BUY
6/21/2023	12.162	121.26	13.33	BUY
6/22/2023	12.443	123.87	12.84	BUY
6/23/2023	12.354	123.02	12.24	BUY
6/24/2023	12.354	123.02	12.24	BUY
6/25/2023	12.354	123.02	12.24	BUY
6/28/2023	12.124	121.08	9.48	BUY
7/13/2023	12.166	124.83	19.15	BUY
7/14/2023	12.257	125.7	20.74	BUY
7/15/2023	12.257	125.7	20.74	BUY
7/16/2023	12.257	125.7	20.74	BUY
7/17/2023	12.144	125.06	20.86	BUY
8/29/2023	12.235	135.49	27.67	BUY
8/30/2023	12.367	136.93	25	BUY
8/31/2023	12.401	137.35	24.92	BUY
9/1/2023	12.35	136.6	24.48	BUY
9/2/2023	12.35	136.6	24.48	BUY
9/3/2023	12.35	136.6	24.48	BUY
9/4/2023	12.35	136.6	24.93	BUY
9/5/2023	12.351	136.71	25.76	BUY
9/6/2023	12.223	135.37	28.45	BUY
9/7/2023	12.302	136.2	28.8	BUY
9/8/2023	12.405	137.2	29.22	BUY
9/9/2023	12.405	137.2	29.22	BUY
9/10/2023	12.405	137.2	29.22	BUY
9/11/2023	12.457	137.74	29.56	BUY
9/12/2023	12.3	136.07	31.95	BUY
9/13/2023	12.435	137.5	29.45	BUY
9/14/2023	12.574	138.99	25.95	BUY
9/15/2023	12.507	138.3	27.5	BUY
9/16/2023	12.507	138.3	27.5	BUY
9/17/2023	12.507	138.3	27.5	BUY
9/18/2023	12.578	138.96	26.89	BUY
9/19/2023	12.564	138.83	28.23	BUY
9/20/2023	12.152	134.59	31.81	BUY
10/6/2023	12.209	138.73	28.57	BUY
10/7/2023	12.209	138.73	28.57	BUY
10/8/2023	12.209	138.73	28.57	BUY
10/9/2023	12.256	139.5	28.16	BUY
10/10/2023	12.235	139.2	26.76	BUY
10/11/2023	12.469	141.7	24.52	BUY
10/12/2023	12.301	140.29	26.67	BUY
10/13/2023	12.145	138.58	30.08	BUY
10/14/2023	12.145	138.58	30.08	BUY
10/15/2023	12.145	138.58	30.08	BUY
10/16/2023	12.318	140.49	28.69	BUY
10/17/2023	12.366	140.99	31.63	BUY
10/18/2023	12.203	139.28	33.09	BUY
10/19/2023	12.163	138.98	34.45	BUY
10/24/2023	12.115	140.12	33.18	BUY
11/22/2023	12.248	140.02	23.66	BUY
11/23/2023	12.248	140.02	23.16	BUY
12/20/2023	12.227	139.66	17.79	BUY
12/21/2023	12.424	141.8	15.23	BUY
12/22/2023	12.511	142.72	15.69	BUY
12/23/2023	12.511	142.72	15.69	BUY
12/24/2023	12.511	142.72	15.69	BUY
12/25/2023	12.511	142.72	15.69	BUY
12/26/2023	12.517	142.82	11.06	BUY
12/27/2023	12.399	141.44	11.57	BUY
12/28/2023	12.185	141.28	12.26	BUY
1/9/2024	12.196	142.56	12.43	BUY
1/10/2024	12.325	143.8	11.83	BUY
1/11/2024	12.31	143.67	13.62	BUY
1/12/2024	12.422	144.24	14.14	BUY
1/13/2024	12.422	144.24	14.14	BUY
1/14/2024	12.422	144.24	14.14	BUY
1/15/2024	12.422	144.24	13.05	BUY
1/16/2024	12.292	144.08	13.58	BUY
1/17/2024	12.192	142.89	14.07	BUY
1/18/2024	12.378	144.99	12.99	BUY
2/2/2024	12.136	143.54	14.62	BUY
2/3/2024	12.136	143.54	14.62	BUY
2/4/2024	12.136	143.54	14.62	BUY
2/5/2024	12.257	144.93	14.78	BUY
2/6/2024	12.341	145.41	14.78	BUY
2/7/2024	12.465	146.68	13.68	BUY
2/8/2024	12.506	147.22	11.74	BUY
2/13/2024	12.405	146.37	13.97	BUY
2/14/2024	12.475	147.14	11.78	BUY
2/15/2024	12.189	143.94	14.3	BUY
2/21/2024	12.175	143.84	22.46	BUY
2/22/2024	12.31	145.32	18.83	BUY
2/23/2024	12.303	145.29	18.83	BUY
2/24/2024	12.303	145.29	18.83	BUY
2/25/2024	12.303	145.29	18.83	BUY
Average:			18.17	BUY