







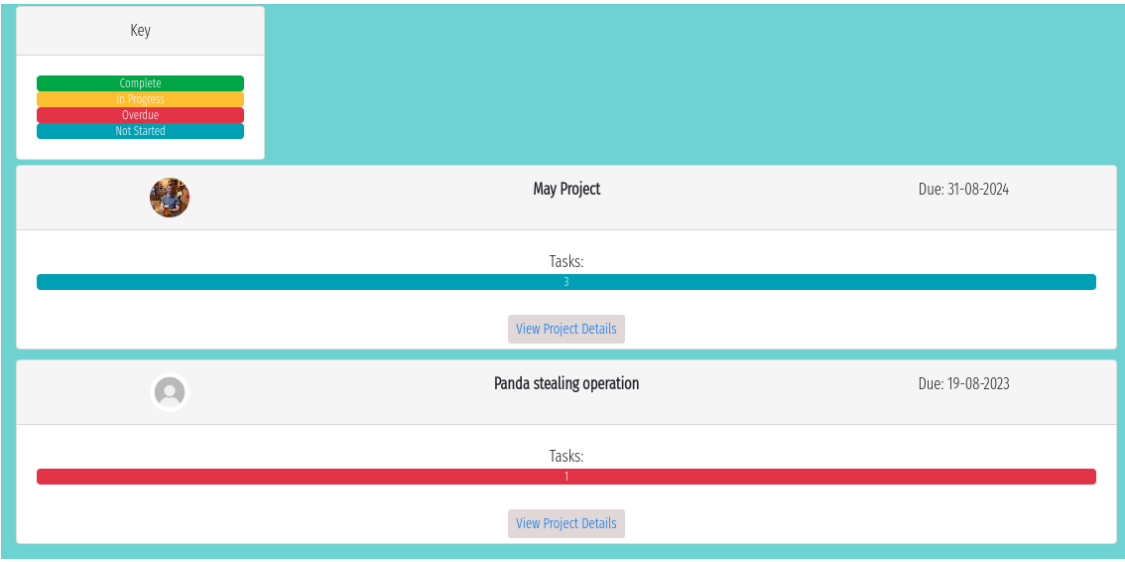
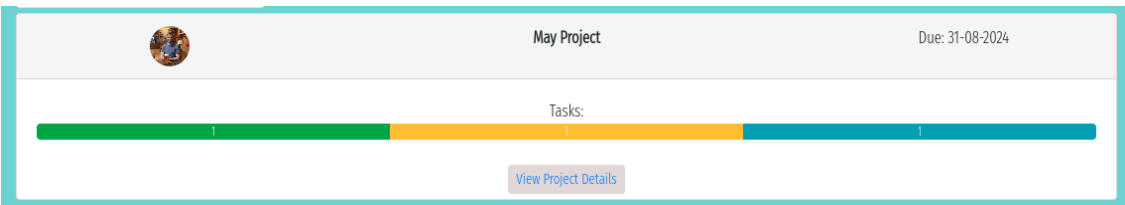


Test No.	Screenshot(s)
2.1	
2.2	
2.3	
2.6	
	
	
	
	

Test No.	Screenshot(s)
7.1	 <p>The screenshot displays a project management dashboard. At the top left, a 'Key' legend defines the status colors: green for 'Complete', yellow for 'In Progress', red for 'Overdue', and blue for 'Not Started'. Below this, two project cards are shown. The first card, 'May Project', features a group icon, a due date of '31-08-2024', and a blue progress bar labeled 'Tasks: 3'. A 'View Project Details' button is at the bottom. The second card, 'Panda stealing operation', features a person icon, a due date of '19-08-2023', and a red progress bar labeled 'Tasks: 1'. It also has a 'View Project Details' button.</p>
7.2, 7.3	 <p>This screenshot shows a single project card for 'May Project' with a due date of '31-08-2024'. The progress bar is segmented into three parts: a green segment labeled '1', a yellow segment labeled '1', and a blue segment labeled '1'. A 'View Project Details' button is located at the bottom.</p>