

Click to comment and see the interactive graph



Click to comment and see the interactive graph



Click to comment and see the interactive graph



Click to comment and see the interactive graph



Click to comment and see the interactive graph




Click to comment and see the interactive graph




Click to comment and see the interactive graph




Click to comment and see the interactive graph




Click to comment and see the interactive graph




Click to comment and see the interactive graph




Click to comment and see the interactive graph




Click to comment and see the interactive graph




Click to comment and see the interactive graph



Click to comment and see the interactive graph



Click to comment and see the interactive graph



Click to comment and see the interactive graph



Click to comment and see the interactive graph



Click to comment and see the interactive graph



Click to comment and see the interactive graph



Click to comment and see the interactive graph




Click to comment and see the interactive graph




Click to comment and see the interactive graph




Click to comment and see the interactive graph




Click to comment and see the interactive graph




Click to comment and see the interactive graph




Click to comment and see the interactive graph




Click to comment and see the interactive graph




Click to comment and see the interactive graph



Click to comment and see the interactive graph



Click to comment and see the interactive graph



Click to comment and see the interactive graph

Click to comment and see the interactive graph

Click to comment and see the interactive graph

Click to comment and see the interactive graph

Click to comment and see the interactive graph

Click to comment and see the interactive graph

Click to comment and see the interactive graph

Click to comment and see the interactive graph

Click to comment and see the interactive graph

Click to comment and see the interactive graph

Click to comment and see the interactive graph

Click to comment and see the interactive graph

Click to comment and see the interactive graph

Click to comment and see the interactive graph

Click to comment and see the interactive graph

Click to comment and see the interactive graph

Click to comment and see the interactive graph

Click to comment and see the interactive graph

Click to comment and see the interactive graph

Click to comment and see the interactive graph

Click to comment and see the interactive graph

Click to comment and see the interactive graph

Click to comment and see the interactive graph

Click to comment and see the interactive graph

Click to comment and see the interactive graph

Click to comment and see the interactive graph

Click to comment and see the interactive graph

Click to comment and see the interactive graph

Click to comment and see the interactive graph

Click to comment and see the interactive graph

Click to comment and see the interactive graph




Click to comment and see the interactive graph




Click to comment and see the interactive graph



Click to comment and see the interactive graph



Click to comment and see the interactive graph



Click to comment and see the interactive graph

