

Scripting 2 Assignment 1


Concept: Weather cycling app for user who love to cycle, wants to know information and love to explore

Storyboard:

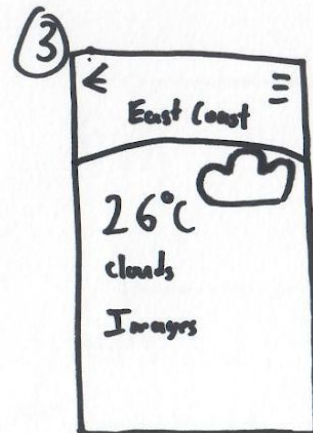
Scripting 2 AI



- Location of region
- Weather forecast and temperature for the day


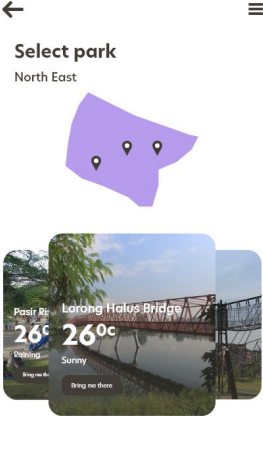
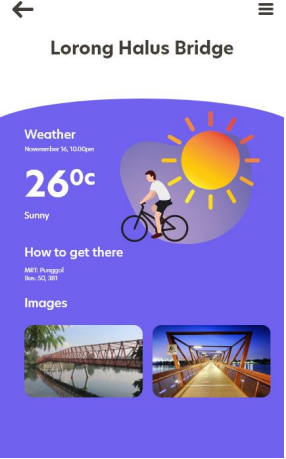


- Shows places you can cycle
- Shows temperature and weather of place



- Shows more info on place
- How to get there
- Images
- Weather
- Temperature
- Time

Mockup:

Scene	1. Home	2. Select	3. Place
Images			
Explanation	<p>Singapore weather forecast to show the weather for users that want an immediate answer and whether it is safe to cycle. Users can pick the region on which they like to cycle.</p>	<p>Users can select popular places to cycle based on the selected region. They can see the weather and temperature of the location without having to see more info.</p>	<p>Users can see more info on the selected place they chose. On the weather, the timing updated and images on the location.</p>

Links:

Weather app: [Cycleweather.heyalexahh.com](https://cycleweather.heyalexahh.com)

Youtube: <https://youtu.be/auducU6plgQ>

References:

Teacher assignment carepack, previous assignments,

<https://stackoverflow.com/questions/5363289/remove-all-classes-except-one>

User testing results and improvements done:

Results:

- Good UI element
- Aesthetically pleasing
- Easy to understand
- Unable to see the pin moving in select-scene

Improvements done:

- Make the pin in select-scene more obvious
- Add cursor pointer on every clickable items
- Added gsap animation for home-scene and place-scene