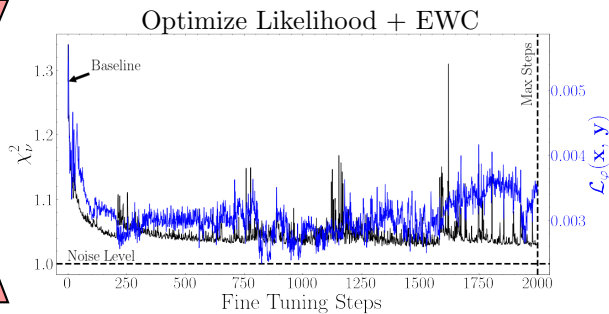
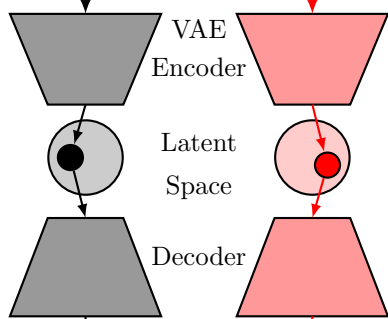

Fine-tuning $\hat{\varphi}_{\text{MAP}}$ 

Fine-tuned prediction



Generate N similar lensing systems
from $\tilde{p}(\mathcal{D}^{\text{train}} \mid \mathcal{T})$ to estimate $\text{diag}[\mathcal{I}(\varphi_{\mathcal{D}}^*)]$

