


adenoma

PCoA2 (11.2%)

ns




PCoA1 (15.2%)

control

PCoA2 (9.8%)


ns



PCoA1 (13.1%)

\*\*\*


PCoA2 (5.5%)



PCoA1 (10.7%)

\*\*\*

PCoA2 (5.4%)



PCoA1 (10.4%)



disease



control



Original



**TaxaPLN**



PLN-Tree