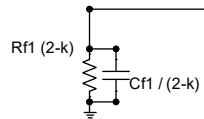
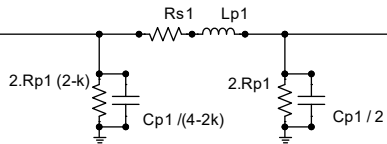


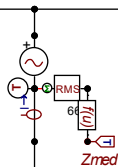
upstream turbine grounding



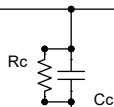
horizontal electrode section 1



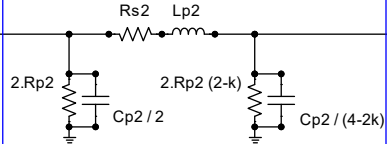
clamp-on meter



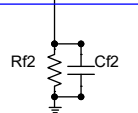
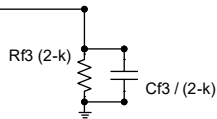
coupling effects



horizontal electrode section 2



downstream turbine grounding



turbine grounding of interest