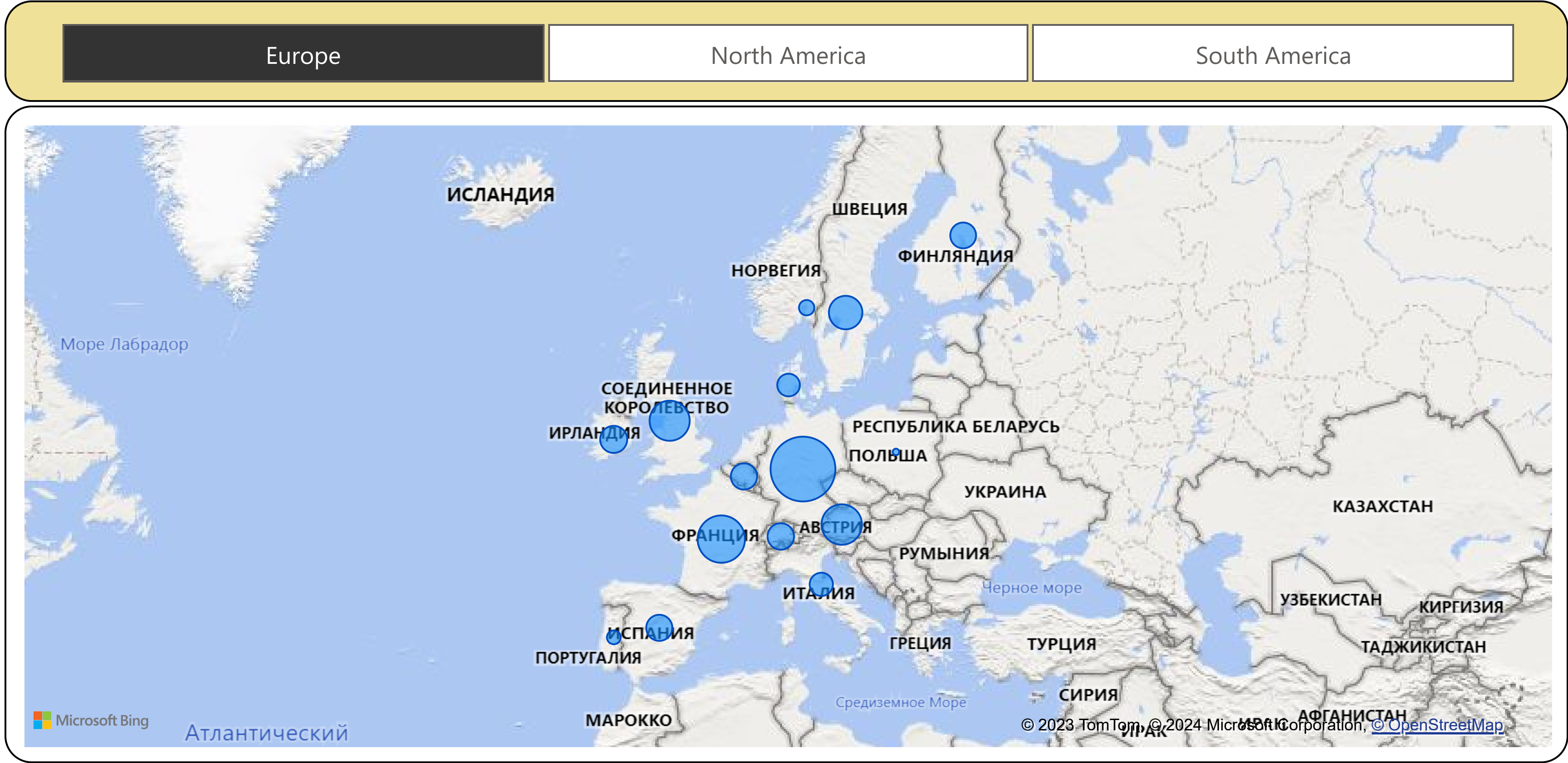


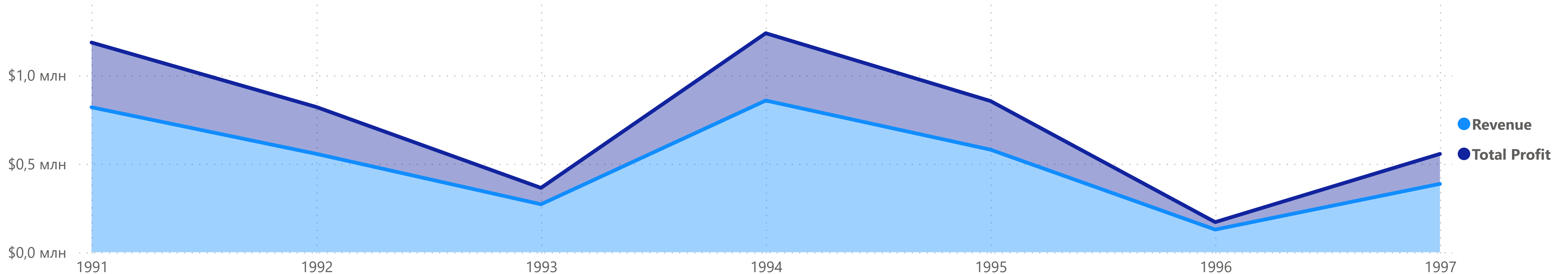


- ☒ Executive Summary
- ☐ Products Overview
- ☐ Total Profit and Quantity Products by Products
- ☐ Clients Overview
- ☐ Employee Overview
- ☐ Revenue by Employee
- ☐ Suppliers Overview

Go to Page



Revenue и Total Profit по Year





01.01.1991



31.12.1997



Revenue per month




Number of orders per month

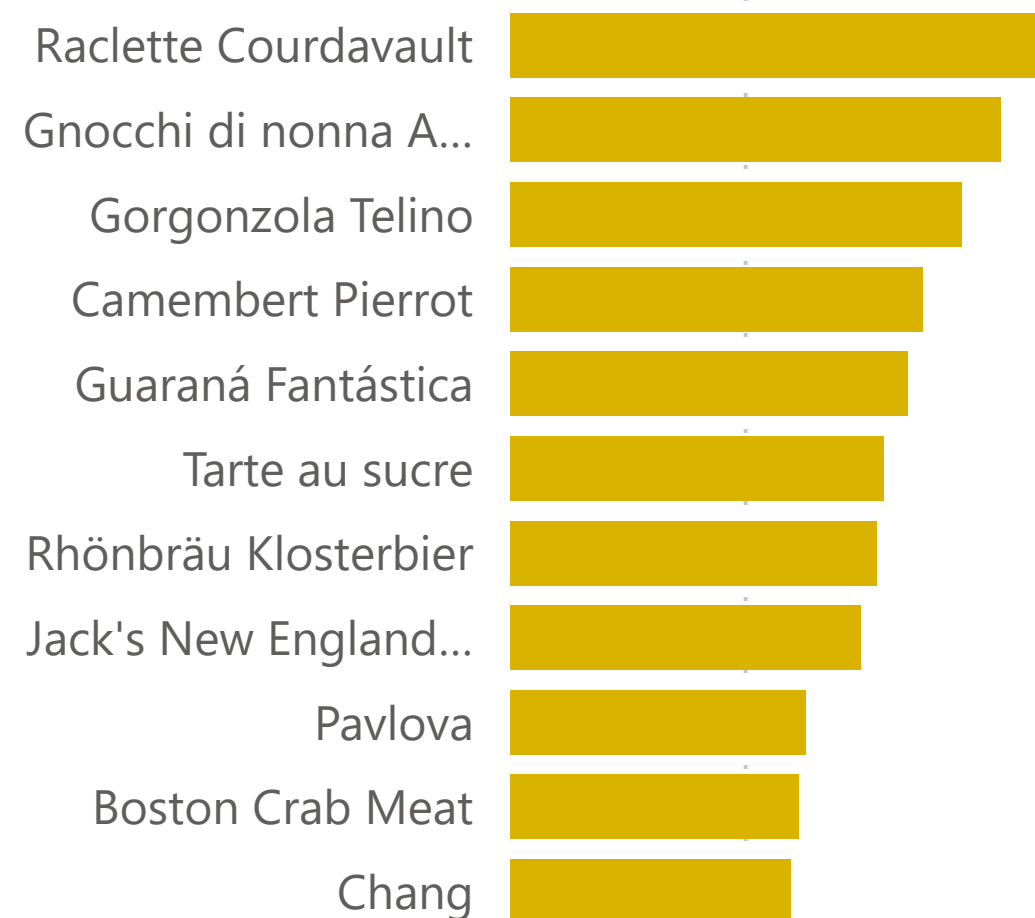


Product	Order Cases	Revenue
Raclette Courdavault	139	\$310 795,65
Gnocchi di nonna Alice	133	\$201 629,90
Gorgonzola Telino	128	\$64 473,25
Camembert Pierrot	123	\$169 918,74
Guaraná Fantástica	121	\$21 646,22
Tarte au sucre	118	\$233 793,42
Rhönbräu Klosterbier	117	\$39 925,05
Jack's New England Clam Chowder	115	\$48 072,08
Pavlova	108	\$85 916,50
Boston Crab Meat	107	\$73 383,55
Chang	106	\$83 450,09
Flotemysost	105	\$78 820,29
Sir Rodney's Scones	101	\$41 241,70
Lakkalikööri	97	\$69 301,80
Manjimup Dried Apples	97	\$208 374,27
Queso Cabrales	97	\$67 149,81
Outback Lager	95	\$55 146,00
Teatime Chocolate Biscuits	95	\$34 649,47
Tourtière	94	\$25 427,24
Original Frankfurter grüne Soße	93	\$51 712,83
Alice Mutton	92	\$144 412,71
Bcero	2068	\$5 986 978,09

Order Cases by category



Order Cases by product



Top product by profit

Côte de Blaye

Top product by order

Raclette Courdavault

Europe

North America

South America



Product details



Microsoft Bing

© 2023 TomTom, © 2024 Microsoft Corporation, © OpenStreetMap



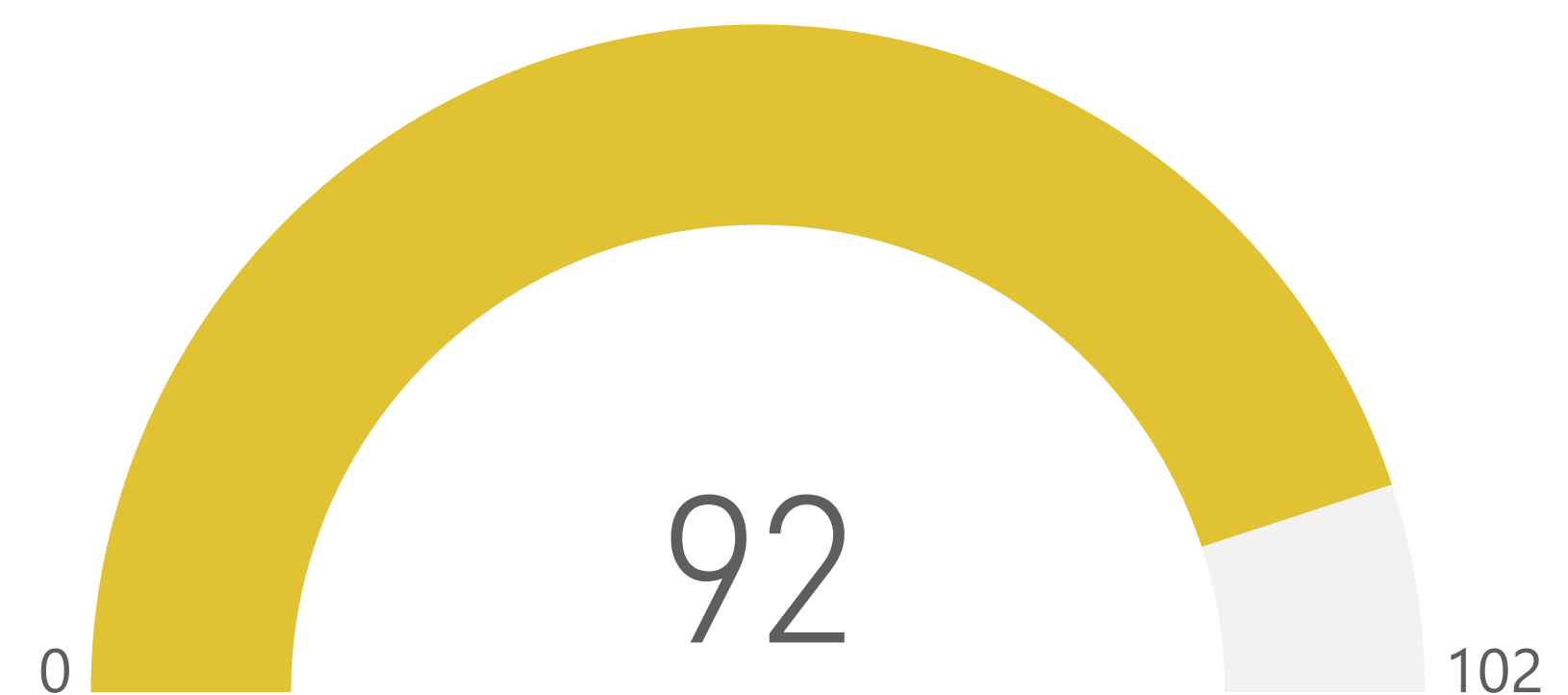
Nordwind

Product:
Chai

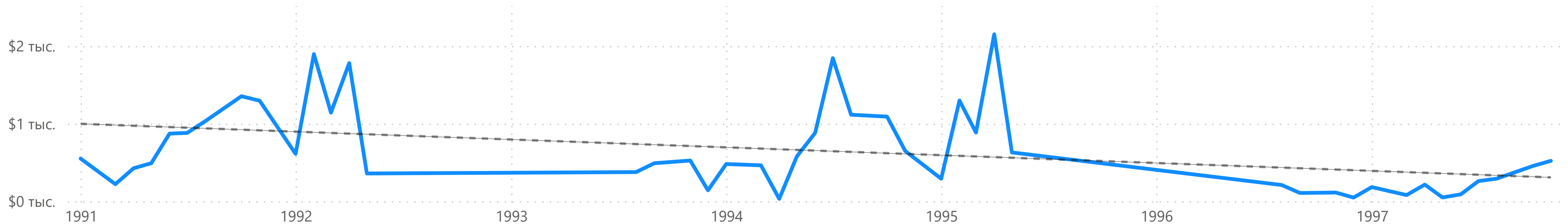
Current Month Revenue vs Revenue Target



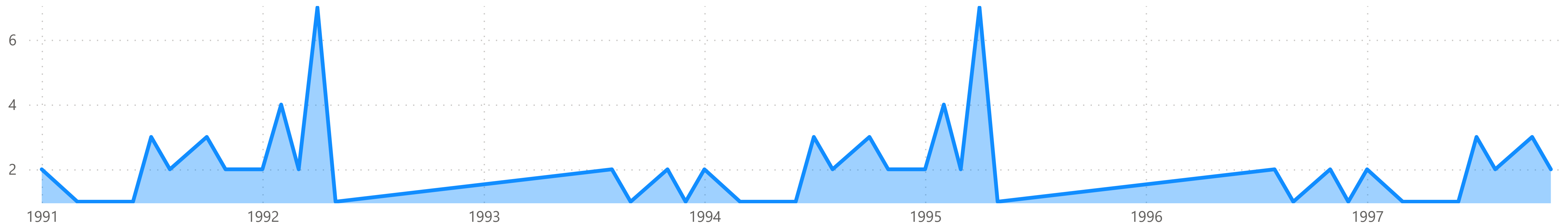
Current Month Order vs Order Target



Monthly Profit



Monthly Order





Beverages

Condiments

Confections

Dairy Products

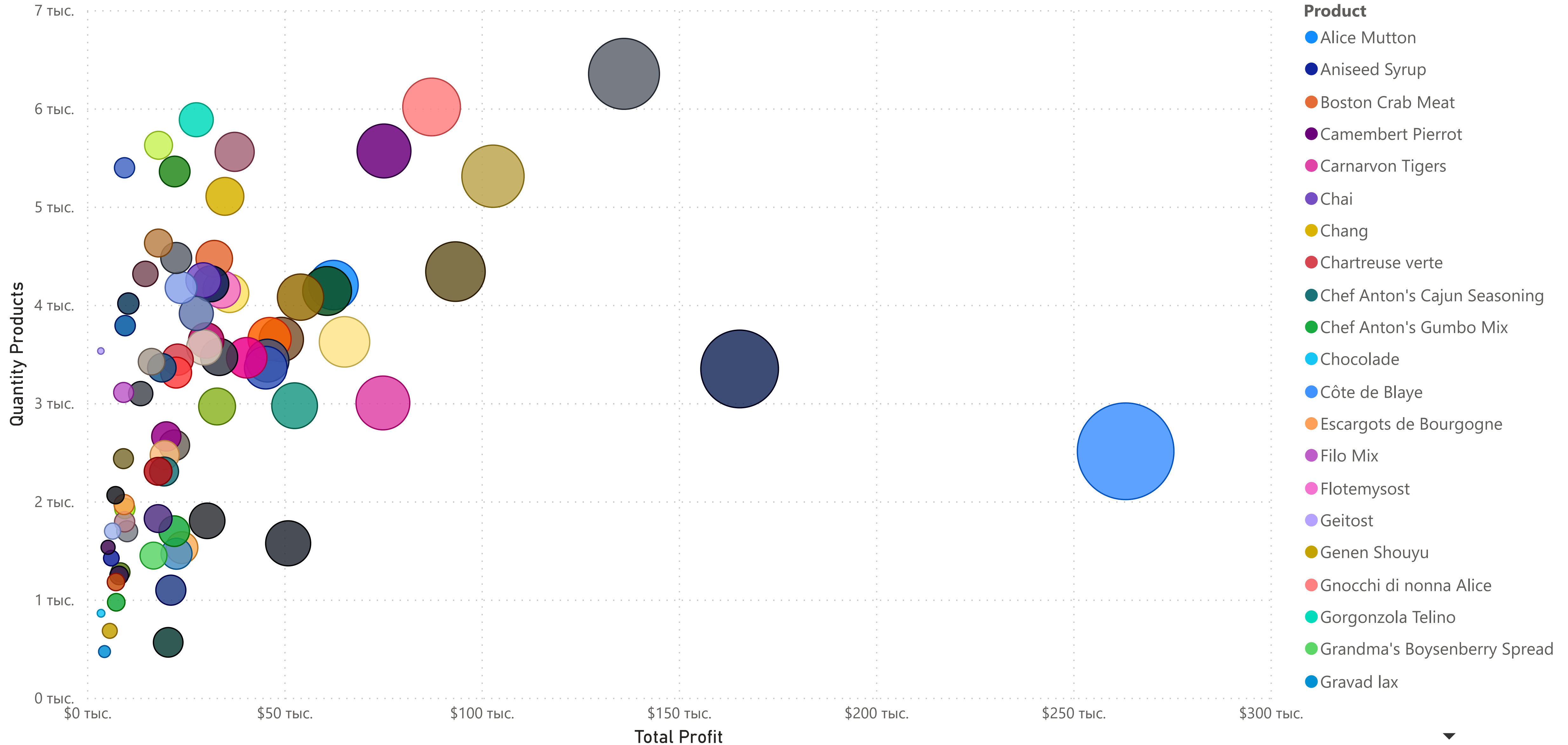
Grains/Cereals

Meat/Poultry

Produce

Seafood

Total Profit and Quantity Products by Products





01.01.1991

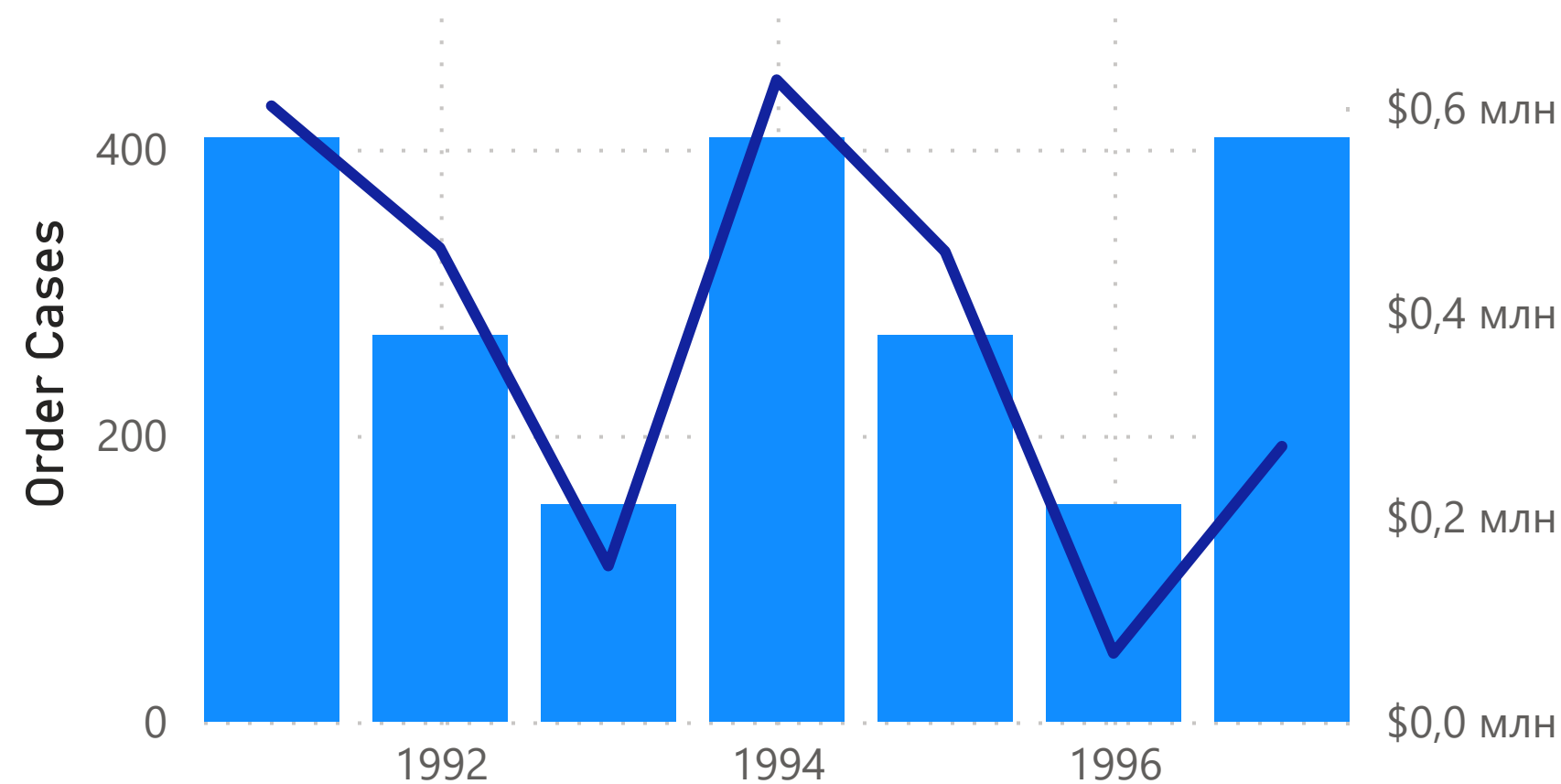


31.12.1997

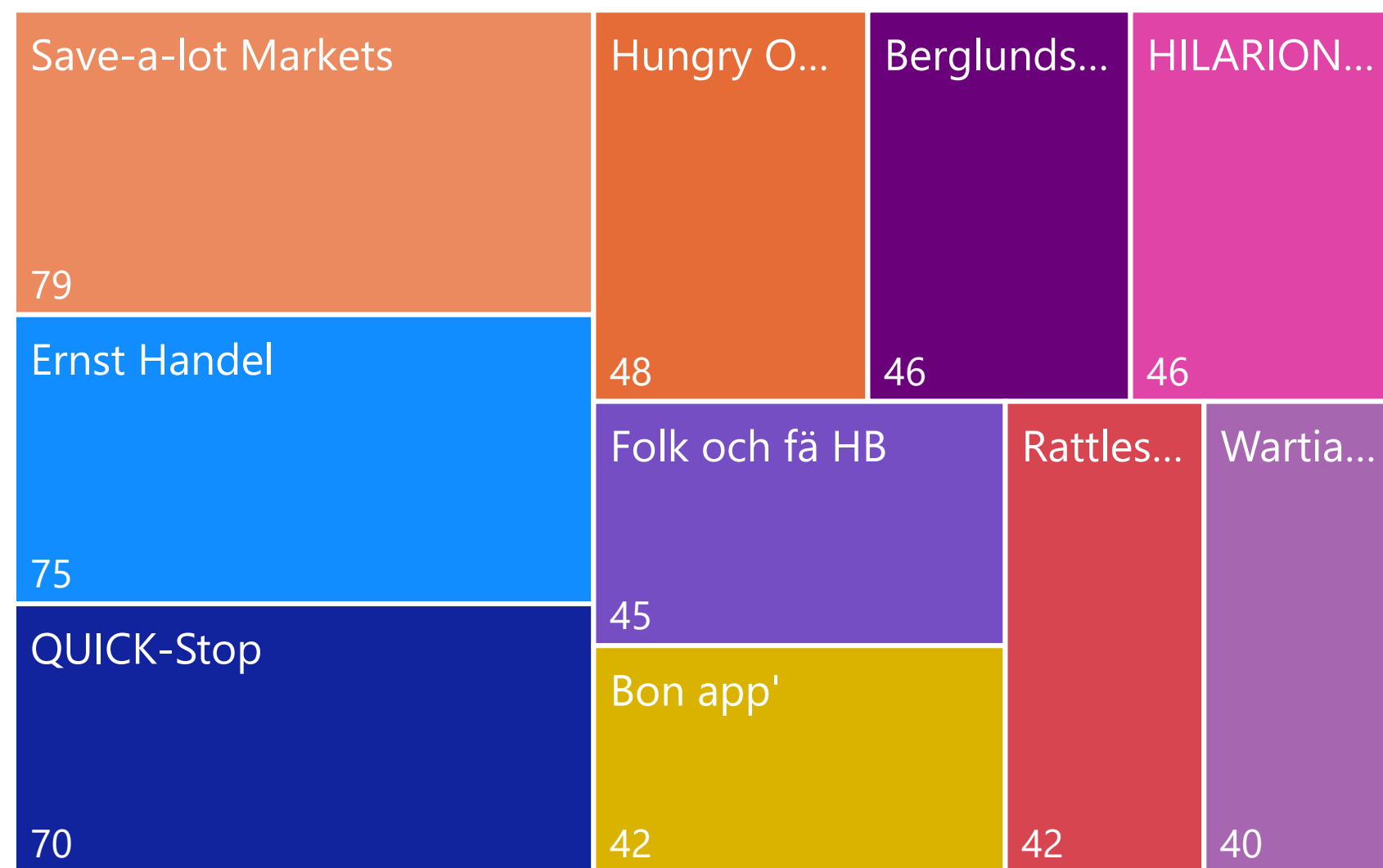


Order Cases и Total Profit по Year

● Order Cases ● Total Profit

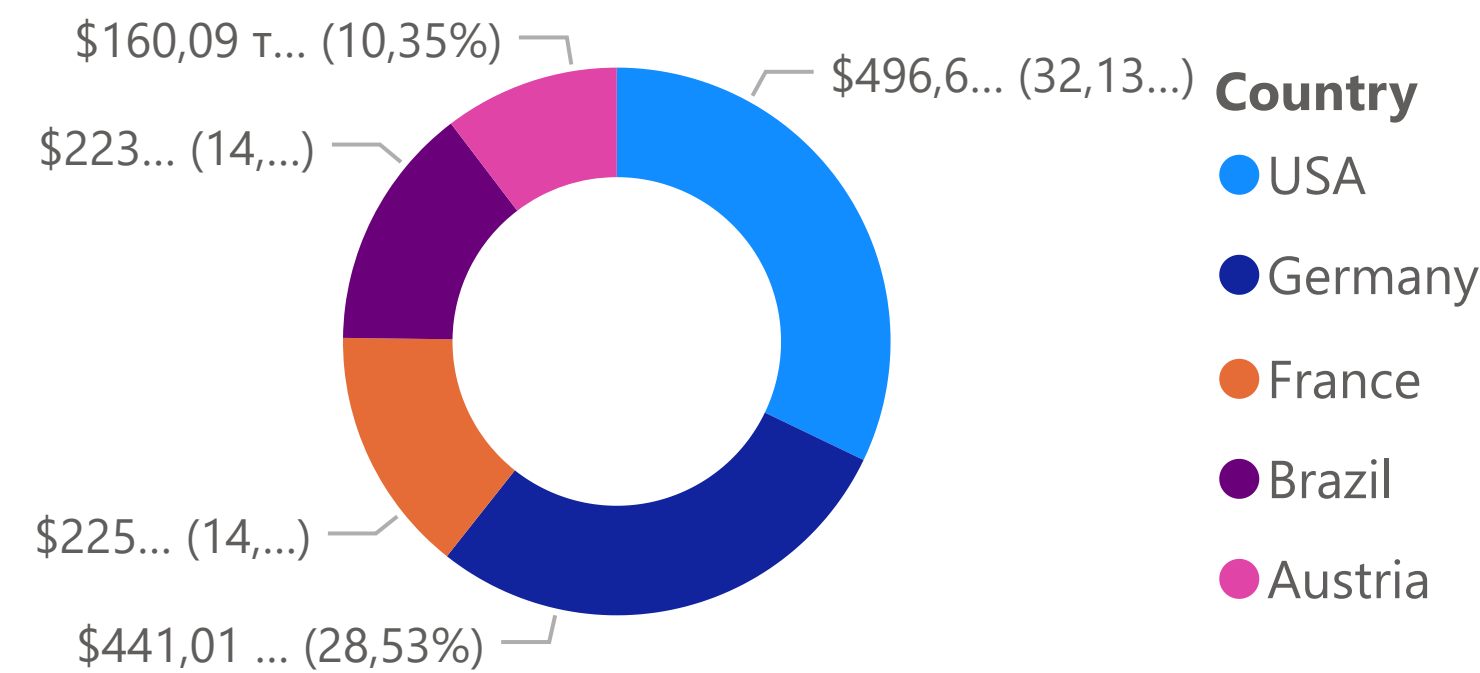


TOP-10 Companies by Orders

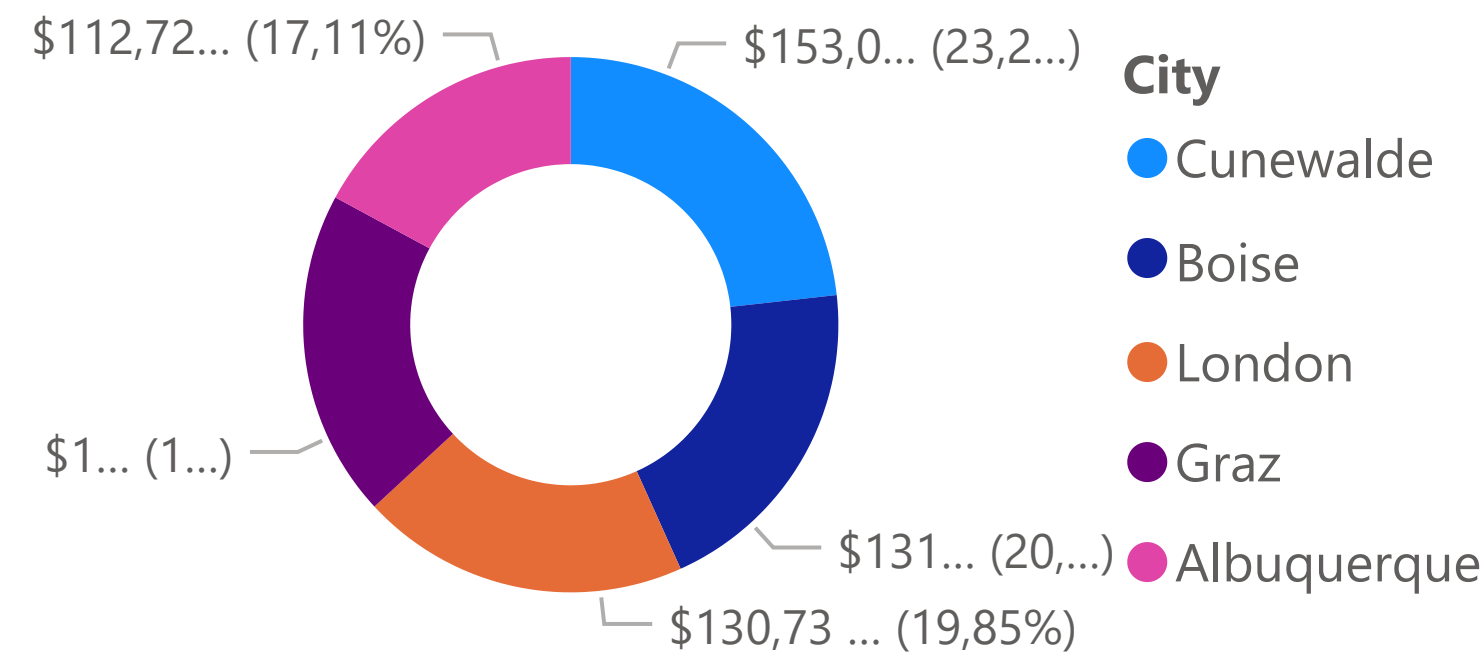


Company	Order Cases	Total Profit
QUICK-Stop	70	\$153 025,60
Save-a-lot Markets	79	\$131 981,63
Ernst Handel	75	\$130 277,85
Rattlesnake Canyon Grocery	42	\$112 718,70
Hungry Owl All-Night Grocers	48	\$69 620,44
Königlich Essen	36	\$68 651,91
Great Lakes Food Market	28	\$62 694,84
White Clover Markets	36	\$60 109,84
Berglunds snabbköp	46	\$59 425,57
Lehmanns Marktstand	38	\$51 659,06
Hanari Carnes	33	\$51 391,93
Folk och få HB	45	\$48 350,37
Frankenversand	38	\$47 968,61
Bon app'	42	\$46 164,48
Mère Paillarde	36	\$45 850,26
HILARION-Abastos	46	\$43 945,45
Queen Cozinha	33	\$42 708,32
Wartian Herkku	40	\$42 496,53
Godos Cocina Típica	22	\$41 773,46
Bottom-Dollar Markets	33	\$40 744,99
Suprêmes délices	28	\$38 082,94
Richter Supermarkt	25	\$37 948,46
Tortuga Restaurante	23	\$34 729,20
Seven Seas Imports	23	\$32 334,53
LINO-Delicatesses	29	\$31 652,46
Blondesddsl père et fils	29	\$31 211,77
Ottilies Käseladen	26	\$30 678,07
Piccolo und mehr	26	\$29 812,97
Around the Horn	33	\$29 480,68
La maison d'Asie	36	\$28 805,52
Chop-suey Chinese	19	\$28 798,30
Eastern Connection	19	\$28 629,92
Bcero	2068	\$2 639 658,05

Top-5 Countries by Profit



Top-5 Cities by Profit



Top customer by Profit


QUICK-Stop


Profit


\$153,03 тыс.

Order Cases

70



01.01.1991

31.12.1997

Beverages

Condiments

Confections

Dairy Products

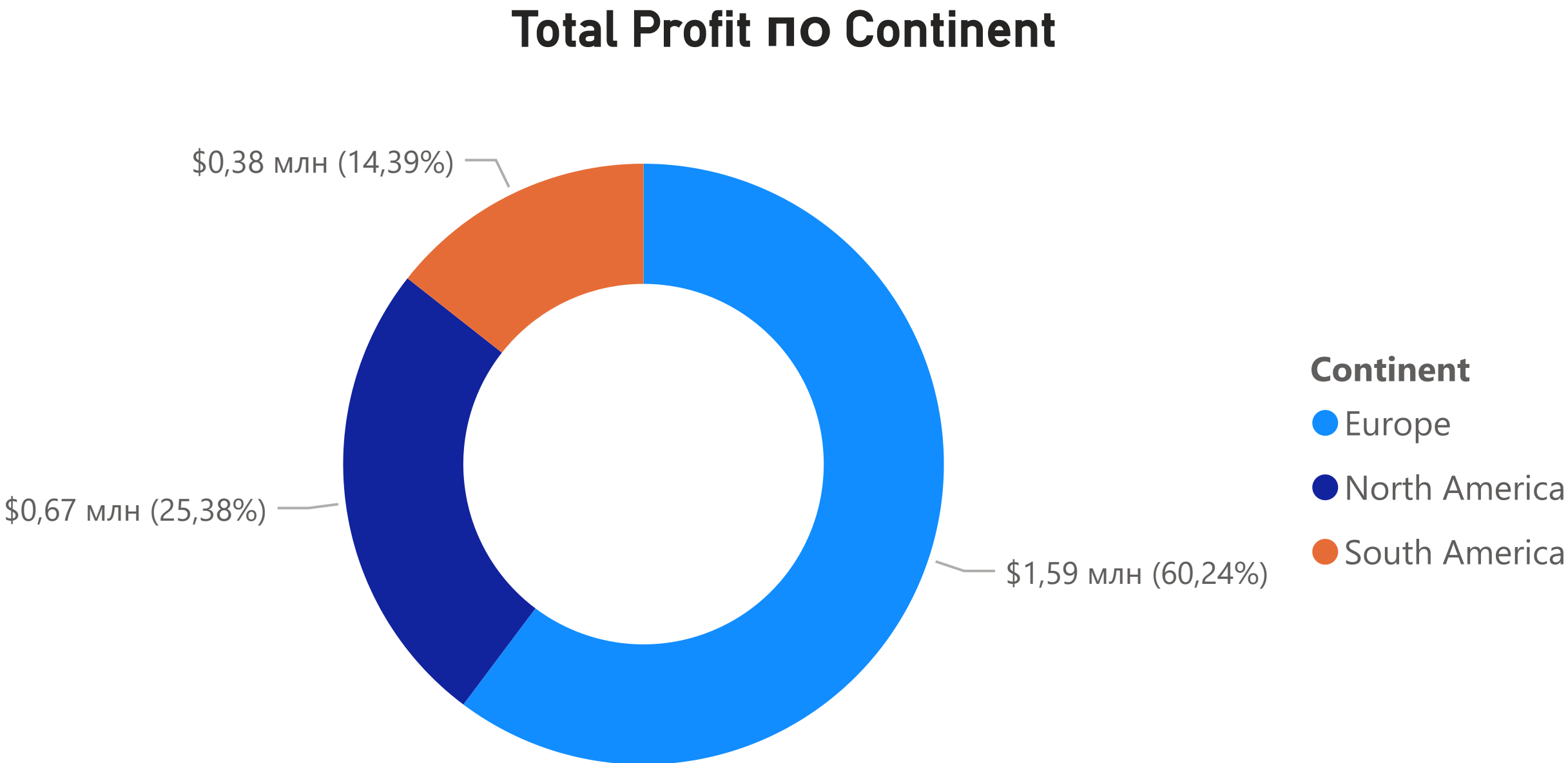
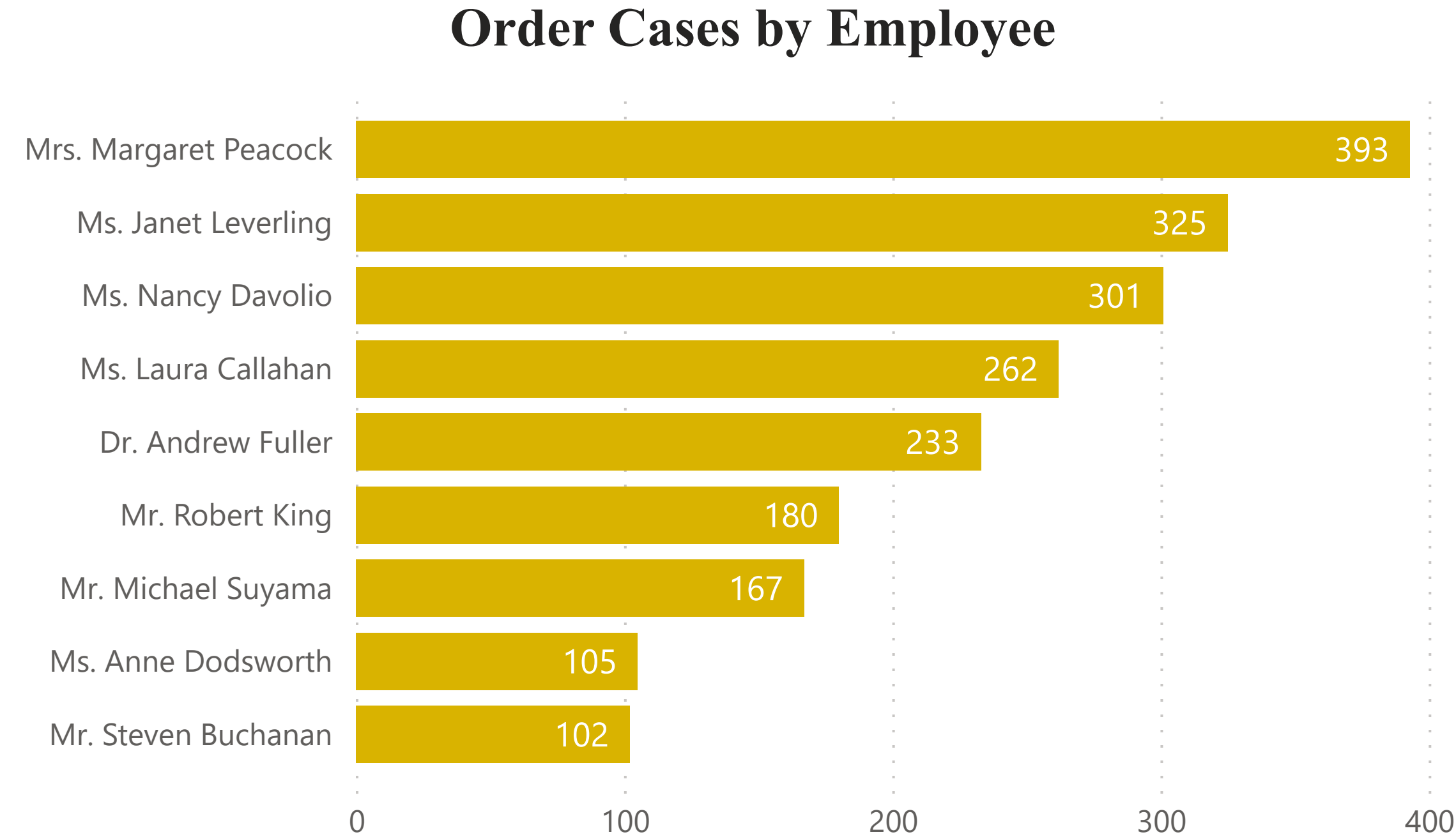
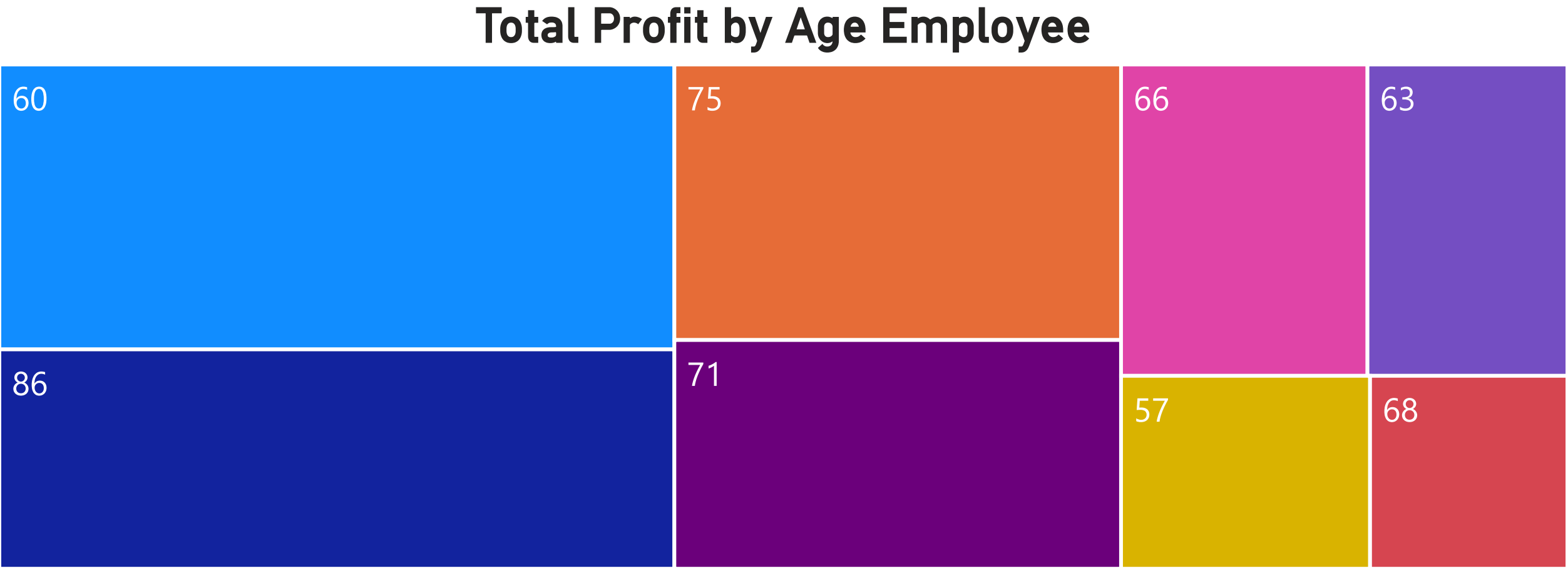
Grains/Cereals

Meat/Poultry

Produce

Seafood

Employee	Order Cases	Quantity	Revenue	Total Cost	Total Profit
Mrs. Margaret Peacock	393	46 380	\$1 151 579,89	\$657 255,13	\$494 324,75
Ms. Janet Leverling	325	38 386	\$1 002 952,72	\$552 768,71	\$450 184,02
Ms. Nancy Davolio	301	38 075	\$914 382,35	\$503 539,38	\$410 842,97
Dr. Andrew Fuller	233	26 997	\$743 491,85	\$402 379,23	\$341 112,62
Ms. Laura Callahan	262	27 571	\$592 081,55	\$335 978,87	\$256 102,68
Mr. Robert King	180	19 833	\$501 582,49	\$293 764,66	\$207 817,84
Mr. Michael Suyama	167	19 307	\$430 789,38	\$239 023,28	\$191 766,10
Ms. Anne Dodsworth	105	11 729	\$354 925,96	\$194 542,97	\$160 382,99
Bcero	2068	241 930	\$5 986 978,09	\$3 347 320,04	\$2 639 658,05





Beverages

Condiments

Confections

Dairy Products

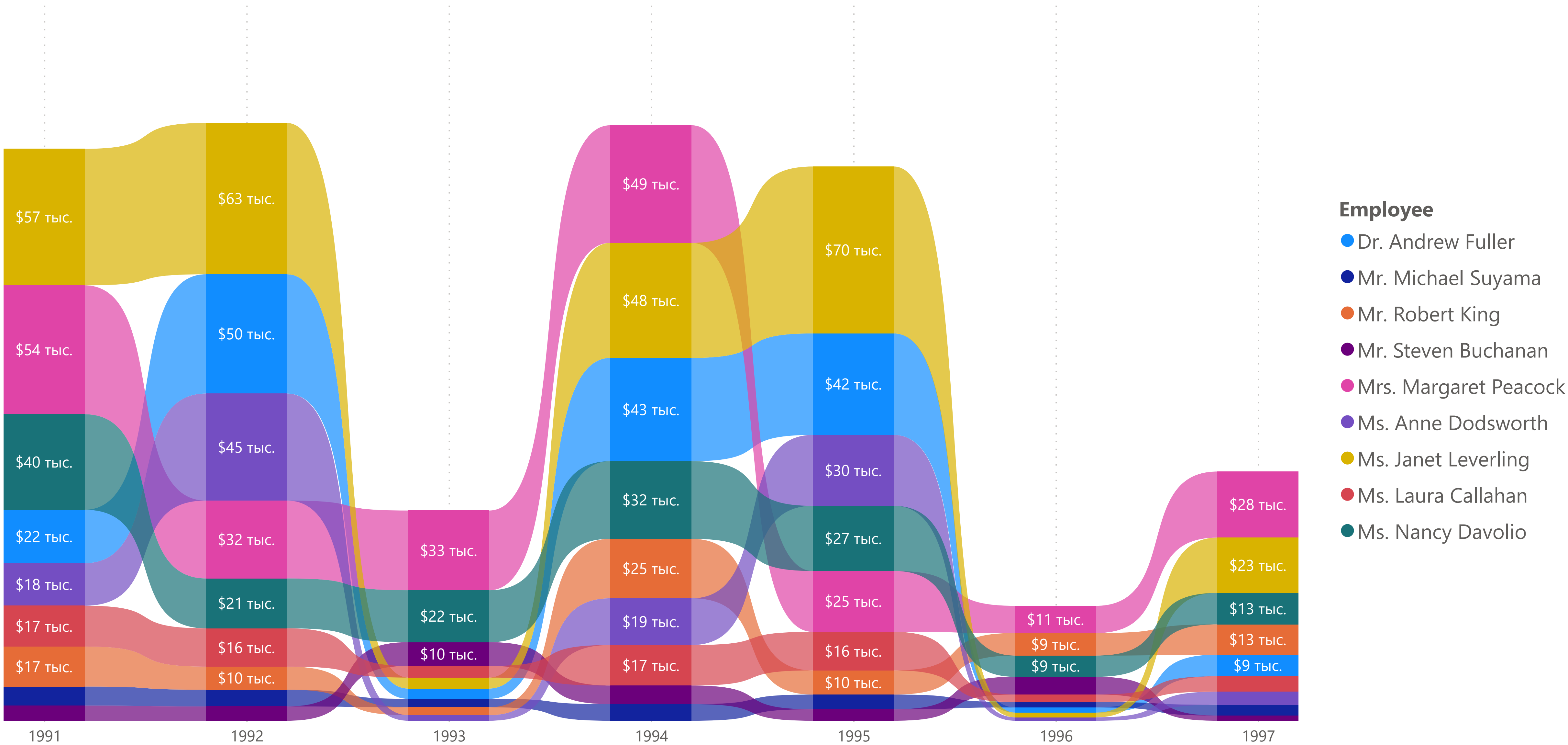
Grains/Cereals

Meat/Poultry

Produce

Seafood

Yearly Revenue by Employee





01.01.1991



31.12.1997



Beverages

Dairy Products

Produce

Condiments

Grains/Cereals

Seafood

Confections

Meat/Poultry

Australia

Japan

Brazil

Netherlands

Canada

Norway

Denmark

Singapore

Finland

Spain

France

Sweden

Germany

UK

Italy

USA

Total Profit and Quantity Products by Suppliers

