

# CREATIVE WHOLESALE BLINDS



## Wholesale Price List

### Internal Window Furnishings



**July 2025**

## Creative Wholesale Blinds

*40 Randor St, Campbellfield. VIC 3061*

*Tel: 03 9357 5786. Fax: 03 9357 7398*

*Email orders to: [orders@cwsb.com.au](mailto:orders@cwsb.com.au) / [admin@cwsb.com.au](mailto:admin@cwsb.com.au)*

# Index

No.	Description	Page
1	Trade Discount Structure	1
2	Terms & Conditions / Trade Terms	2
3	General Info - Rollers	4
4	Warranty	5
5	Roller Blinds - Specification & Options	7
6	Motorisation (ACMEDA / Somfy)	9
7	Builders Range - Screen & Blockout Blinds	11
8	Fabric Group - Roller Blinds	12
9	Price Group - Roller Blinds	16
10	Pelmet 95/Cassette 90 / Head Box System	19
11	FRS Valance	20
12	Padded Pelmet	21
13	Roman Blinds Information	22
14	Roman Blinds - Custom Roman	23
15	Roman Blinds Fabric Groups	24
16	Price Group - Roman Blinds	27
17	Bonded Blinds	29
18	Panel Glides - Fabric Group	30
19	Panel Glides - Price Group	34

# Trade Discount

Discount Code

TP-01

State

Victoria

Note:

Description	Disc %
<b>Builder Range</b>	
Screen Blind	30%
Blockout Blind	30%
<b>Roller Blinds</b>	
Group 1	25%
Group 2	25%
Group 3	38%
Group 4	38%
Group 5	38%
Group 6	38%
Group 7	38%
<b>Roman Blinds- Custom</b>	
Custom Roman Blinds	
<b>Roman Blinds - Roller Blinds fabric</b>	
Group 1	15%
Group 2	15%
Group 3	15%
Group 4	15%
<b>PANEL GLIDES</b>	
Group 1	20%
Group 2	20%
Group 3	20%
Group 4	20%
Group 5	20%
Group 6	20%

## TRADING TERMS

**1. Orders:** Orders on the appropriate Order Form are acceptable only via email.

**2. GST:** All prices listed exclude GST.

**3. Prices:** Prices are subject to change without notice. All prices quoted are in \$AUD.

**4. Property Of Goods:**

Full title of goods does not pass to the customer until full payment has been made.

**5. Returns:**

CWSB will pay for freight charges involved in returning any blinds that are manufactured incorrectly, however we are unable to compensate financially for any other cost related to faulty product, such as installation costs. The prices in this booklet are a guide only, and do not contain a margin for compensation.

The final selling price adopted by any firm is at its own discretion based on the firm's individual overheads and required profit. The potential cost of additional service calls and installations are to be included in these overheads and should always be considered when preparing quotations.

**6. Claims:** No claims will be recognized after 21 days from the invoice date.

**7. Delays:**

CWSB will not be liable for any direct or indirect loss suffered by the customer due to unforeseen manufacturing delays.

**8. Variations:**

All variations to orders, if product has been processed but not dispatched, relevant costs will be assessed and charged.

**9. Order Placing**

To reduce the responsibility of errors it is advisable and preferred that you use CWSB order form (Excel worksheet) & email to [orders@cwsb.com.au](mailto:orders@cwsb.com.au)

In the event that you do not supply all relevant information, the following will be assumed.

- a. All blinds are face fixed
- b. Blinds that are side by side do not require lining up
- c. All sizes provided are make size – no deductions will be made
- d. The control side will be right hand
- e. No optional accessories are included

# TERMS AND CONDITIONS

All orders placed with [Creative Wholesale Blinds](#) (CWSB) will only be accepted to these terms and conditions of sale. CWSB may at any time change these terms and conditions and send notification to the customer. The prices given in the price list relating to specific products should be read as terms and conditions.

## 1. Orders

All orders should be completed on an order form provided by us and emailed to our team. Verbal orders will NOT be accepted. Orders received prior to 4:00pm will be processed the same day.

If a customer cancels any order for made to size blinds at any time after CWSB has received the order, then CWSB reserves the right to charge the customer for the costs of materials and labour expended to the date of such cancellation or alteration.

## 2. Sizes

Unless otherwise stated it is assumed all orders are "finished sizes" and state **width x drop**.

## 3. Prices

Prices stated do not include any applicable goods and services tax (GST) or the applicable tax duty payable. All these mentioned taxes should be paid by the customer as an additional charge.

## 4. Terms Of Payment

Unless otherwise stated on the invoices, all prices are strictly NET pricing. The granting of credit to customers shall be at the discretion of CWSB and unless otherwise authorised by CWSB, the customer shall make payment 30 days from invoice.

## 5. Inspection

The customer shall examine and inspect the products immediately after delivery and CWSB shall not be held liable for any incorrect delivery.

## 6. Returns

No returns will be accepted unless authorized by CWSB. When a remake of a product is requested, it will be invoiced at the normal price and upon return of a faulty product, if it is established to be CWSB error, a credit will be issued.

## 7. Property & Risk

Property in any given products shall remain with CWSB until the customer has paid and discharged any other debts with CWSB on account (including all goods and services tax levies and duties). The risk in the product shall pass to the customer upon delivery.

CWSB reserves the right, where there has been a default in payment, to enter any premises without notice where any of the goods are kept and repossess the goods as its own property.

## GENERAL INFO - ROLLER BLINDS

### 1. Measurement of Roller Blind

All our roller blinds will be manufactured in width as outside to outside of the bracket measurement.

If you specify a recess fit, you need to make the required allowance and the blind will be made accordingly. The width you provide will be outside of bracket to the outside of bracket.

### 2. Roll Direction

Unless otherwise specified on your order, all blinds will be made as standard or back roll, also known as under roll. This means the fabric is coming off the back of the roller closest to the window.

### 3. Blind Control

All blinds come standard with chain control and metal chain. Plastic chains are also available at no extra cost. Available chain control colours are White, Sandstone, Grey and Black.

### 4. Blind Sizes

Minimum blind width for a chain operated blind is 150mm. The maximum blind width we recommend is 3000mm. Any sizes larger than the recommended width will not be covered under warranty.

### 5. Fabric Railroad and Joining

If the blind ordered is wider than the fabric roll width, it must be railroaded(turn around). **Railroading of fabric voids the warranty.** This often causes curling or cupping on the sides of the blind. We do not guarantee that this will go away entirely over time so please make your customer aware. Also, if the drop of the blind ordered is longer than the railroaded fabric width, it will be joined. The join is sewn and therefore light pinholes may appear across this join.

### 6. Warranty

The width : drop ratio must be **1:3**. Any longer drops will not be covered under warranty

# WARRANTY

**Creative Wholesale Blinds (CWSB)** has a long tradition of manufacturing premium quality window furnishing across Australia.

CWSB Blinds come with a 12 month warranty across the entire range of products, covering component failure and manufacturing issues.

## What the Warranty Covers

This warranty covers the repair or replacement of any defective material or component in CWSB's Blinds. CWSB provides a manufacturer's warranty blinds will be free from defects in material and workmanship under normal wear and tear for a maximum of 12 months from the date of CWSB invoice.

Our products come with guarantees that cannot be excluded under the Australian Consumer Law. You are also entitled to have the product repaired or replaced if the product is defective.

Minor failures to comply with a consumer guarantee can normally be fixed or resolved in a reasonable amount of time.

This warranty is valid when payment for the CWSB blind has been paid in full and proof of purchase is provided to CWSB.

## Exclusions to the warranty

This warranty supercedes all previous and existing materials relating to warranties published by CWSB. All installation, return and ancillary costs are the sole responsibility of the retailer.

### The Warranty **does not** cover:

- a. products that are requested outside recommended sizes published in the CWSB pricelist
- b. Railroading fabric or Any puckering caused by the fabric railroading
- c. any conditions caused by normal wear and tear
- d. alterations and repairs to the product not carried out by an authorised person, water damage, accidents, misuse or incorrect installation
- e. exposure to the elements (sun damage, wind or rain), discolouration over time
- f. exposure to chemicals, and any type of corrosive element such as, cleaning products, insects, marine environments and salt air
- g. any damage resulting from exposure to high moisture and high humidity environments (resulting in mould, mildew or fungal growths) e.g. kitchens, bathrooms & condensation damage
- h. Products larger than the sizes stated in our Interior Pricelist are generally not covered by warranty. We will repair such products at a cost
- i. the cost of access equipment (e.g. Scaffold, cherry picker, scissor lift, etc.) or electrical works necessary for repairs

This warranty is not transferable, and only the original purchaser of the products can make a claim under this warranty.

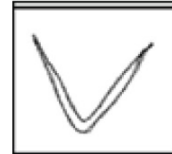
Claims made against transit damage, short supply or visible defects to the products, must be reported within forty-eight (48) hours of receipt of goods, and be accompanied by photographic evidence for assessment by CWSB.

# WARRANTY

## Important information for you and your customer

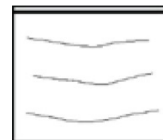
### Fabric “V”ING

Large width roller blinds larger than 2400mm and/or drop longer than 2400mm, could show the effect of “V”ing. This effect is predominant on all large blinds. To reduce this effect, consider splitting the blind into smaller widths and/or multi-linking blinds together. Roller blinds with a 3:1 size ratio, i.e. drop should not be 3x longer than the width due to potential fabric cupping and tracking may be void of warranty.



### Patterns

Textured or directional fabrics may not have the warp (vertical) or weft (horizontal) yarns travelling perfectly perpendicular to each other. Some deviation from the pattern or texture will exist. You should expect to see variations of up to 30mm in the direction of the pattern from one side of the blind to the other.




### Railroading and Cupping

Selected fabrics can be railroaded. Railroading fabric often leads to curling or cupping of the outer edges of the blind. Railroading of the fabric changes the appearance of the blind, which is more pronounced in textured fabrics. Cupping of fabric at the outer edges of the blind is more pronounced on wider width roller blinds.



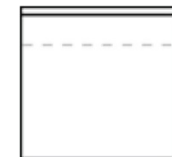
### Light Gaps

All roller blinds allow light to pass around the sides of the fabric (even when blackout fabric is used). This is because the overall width of the blind including its brackets is always wider than the fabric width. Light Gaps are most prominent when a blind is fitted inside a window recess. Face fitting may be a better option than reveal fitting, however, the only way that light gaps can truly be minimised is to use hardware systems that utilise side channels.



### Fabric Joins

Some roller blind sizes may require fabric to be joined. Depending on the fabric and type of join used, this may result in either visible pinholes through the join, or a solid band across the width of the join. Please refer to the CWSB pricelist for specific details of fabric joins.



### Puckering

Some wider width roller blinds will exhibit a deviation across the width of the fabric at the base rail.





# Roller Blinds - Specification & Options

## General Options

All blinds manufactured with ACMEDA componentry and manufactured without side hems.

## RB09 Chain Winder & Idler, Bracket:

Color - Black, Pure White, Sandstone, Silver Grey

## Bottom Rail

Oval/D30(Flat) - Natural Anodised, Black Satin, Bronze Pearl, Pure White, Sandstone, Bone, Barley & Dune

Round 22 Colors - Natural Anodised, Black, Pure White & Sandstone

## Chain Type

MS Metal / Stainless Steel

Plastic Chain - Black, white, Grey, Beige

## Standard Chain Size- Pre Looped

500, 750, 1000, 1250, 1500, 1750, 2000, 2250.

## Other Options - Accessories and Components (Nett Price)

1	Bracket covers	\$3	per pair
2	Chain - Metal / Plastic (Upto 2.25m loop)	\$6	each
3	Chain Tensioners	\$5	each
4	Chain Winder	\$19	each
5	D30 Rail - Bubble Seal	\$2	per LM
6	Double Brackets	\$19	per pair
7	Extension Brackets (55mm)	\$7	per set
8	Spring / Boosters S45	\$20	each
9	Tube Upgrade S45 H/D	\$20	per LM

## Options - Services(Nett Price)

1	Change to Reverse Roll	\$57	each
2	Cut back - Screen/Holland	\$53	each
3	Re-Cloth	\$17	less list price plus discount
4	Scallop finish blinds	20%	Surcharge

## Stainless Steel Chain

No.	Drop (mm)	\$ + GST
1	500	\$3
2	750	\$4
3	1000	\$6
4	1250	\$7
5	1500	\$8
6	1750	\$9
7	2000	\$10

## Internal Wire Guide

No.	Blind Drop (mm)	Per Blind \$ + GST
1	1000	\$48
2	2000	\$53
3	3000	\$60
4	4000	\$67
5	5000	\$75

# Roller Blinds - Specification & Options

## S60 Chain Drive - RB10 Option

60mm Chain Drive Option

60mm tube with heavy duty chain drive Black or white

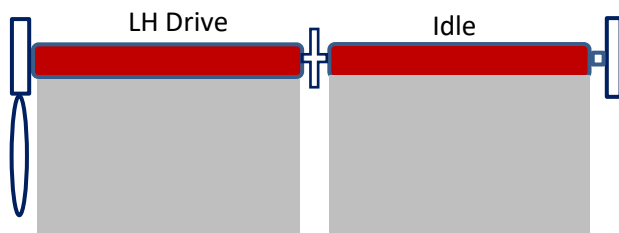
SS chain as standard and booster fitted

Add the RB10 price for the selected width to the price of the roller blind

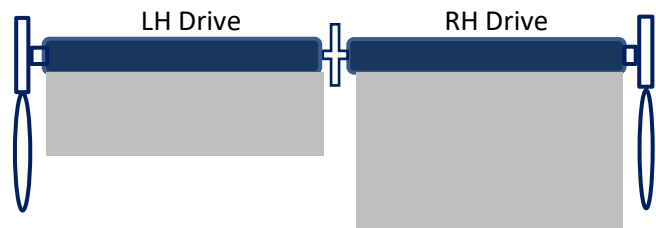
Width [mm]	930	1230	1530	1830	2130	2430	2730	3030	3330	3630
\$	\$124	\$132	\$142	\$151	\$161	\$170	\$180	\$186	\$194	\$202

## Multi-Link System


### T-01 1x link (2x Blinds)



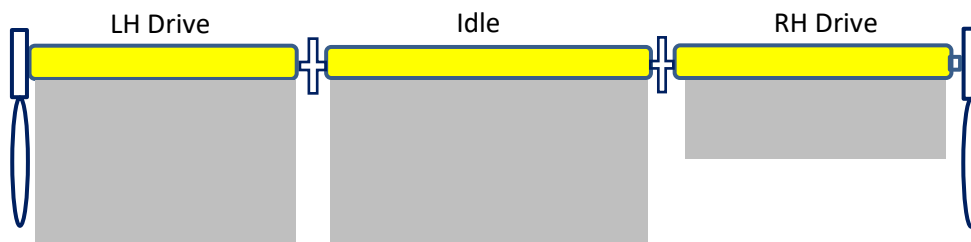
### T-02 Easy-link (Interdependently control)



### T-03 2x links (3x Blinds)



### T-04 1x link & 1x Easy link (3x Blinds)



## Nett Price

1	Link	\$48	per Link
2	Link 45 degree	\$135	per Link
3	Link 90 degree	\$160	per Link

**Note:** When ordering an easy-link dual blinds, you can only order the same side or slimline combo dual brackets; there is a surcharge of \$30 for the intermediate dual bracket on top of all other charges.

# MOTORISATION (July 2025)

## ACMEDA | Automate ARC

No.	Products	Model	Min size	\$ + GST
1	RTS Motor	E6 Motor 6/28 (\$45, Load=23kg)	700mm	\$144
2	WT Motor*	M6 Motor 6/28 (\$45, Load=23kg)	570mm	\$106
3	RTS FT S60 Motor	FT S60 Motor 15/15 (\$60, Load=55kg)		\$212
4	Battery RTS	Li-Ion Zero 0.7 Nm (\$45, Load=3Kg)	560mm	\$175
5		Li-Ion Zero 1.1 Nm (\$45, Load=5Kg)	600mm	\$191
6		Li-Ion Zero 2.0 Nm (\$45, Load=8kg)	745mm	\$212
7		Li-Ion 3.0Nm (\$45, Load=12kg)	1000mm	\$265
8		Li-Ion 10Nm (\$60, Load=35kg)		\$371
9	Charger (Magnectic)	Wall Charger, Cable & Connector		\$28
10		Wall Charger		\$13
11		4m Cable		\$13
12		Magnetic Connector Micro B		\$5
13	Solar Panel V2	V2 for 5V/12V motors		\$144
14	DCRF Motor RTS	DC Motors 1.1 Nm (\$45, Load=5Kg)	450mm	\$179
15		DC Motors Q2.0 Nm (\$45, Load=8Kg)	450mm	\$212
16		5V Li-Ion Battery Pack		\$101
17		12V Transformer DC Motors		\$51
18	Remote Control	Push 1 Channel		\$48
19		Push 5 Channel		\$53
20		Push 15 Channel		\$59
21		Push PRO Remote (upto 30 Channel)		\$133
22		Automate Surface mount 5CH		\$64
23	Wi-Fi Hub	Automate Pulse 2		\$191
24	Interior Sun Sensor	Automate   Interior Sun Sensor		\$51
25	Zero Motor cap	Zero motor cap/cover (Black / White)		\$6

# MOTORISATION (July 2025)

## SOMFY

No.	Products	Model	Min Size	\$ + GST
1	Altus RTS 40	Altus 40 RTS 3/30 (\$45, Load=12kg)	610mm	\$208
2		Altus 40 RTS 13/10 (\$45, Load=48kg)	610mm	\$298
3	Sonesse RTS 40	Sonesse 40 RTS 3/30 (\$45, Load=12kg)	610mm	\$298
4		Sonesse 40 RTS 6/20 (\$45, Load=23kg)	610mm	\$380
5		Sonesse 40 RTS 9/12 (\$45, Load=35kg)	610mm	\$405
6	Somfy WT (CBUS)	LS 40 3/30 (\$45, Load=12kg)	595mm	\$181
7		LS 40 4/16 (\$45, Load= 16kg)		\$307
8		LS 40 13/10 (\$45, Load= 48kg)		\$356
9		Sonesse 40 3/30 (\$45, Load=12kg)	595mm	\$263
10		Sonesse 40 6/20 (\$45, Load=23kg)		\$302
11		Sonesse 40 9/12 (\$45, Load=35kg)		\$312
12	Battery RTS	Altus28 WF RTS Li-Ion (Internal Batt) 1.5Nm		\$192
13		Sonesse30 Wirefree 2/20 (\$45, Load=8kg)	710mm	\$231
14		Sonesse30 Wirefree 3/28 (\$45, Load=12kg)		\$383
15	Charger	Li-Ion Wirefree Charger (V2)		\$30
16	Somfy WT (CBUS)	LT Ariane 50 6/17		\$269
17		LT Ariane 50 6/32		\$295
18		LT Jet 50 10/17		\$313
19	Somfy RTS (Remote)	Altus 50 RTS 6/17	770mm	\$370
20		Altus 50 RTS 6/32		\$377
21		Altus 50 RTS 10/17		\$385
22	Remote Control	Situo 1 RTS Pure - 1 Channel		\$66
23		Situo 2 RTS Pure - 2 Channel		\$78
24		Situo 5 RTS Pure - 5 Channel		\$96
25		Telis 16 RTS Pure - 16 Channel		\$239
26	Wall Switch RTS	Smooove RTS 1x Channel		\$61
27		Smooove RTS 2x Channel		\$83
28		Smooove RTS 4x Channel		\$106
29	Wi-Fi Hub	Connexoon RTS		\$154
30		Tahoma Switch		\$198
31	Accessories	Flush Connector Housing		\$8
32		In-Line Connector Housing		\$10
33		RS485 RTS TRANSMITTER		\$430
34		Universal Tail - Inline Connector Cable		\$28

## Builder Range

		Width [mm]																
		610	760	910	1060	1210	1360	1510	1660	1810	1960	2110	2260	2410	2560	2710	2860	3010
D r o p	900	64	66	68	76	82	85	97	100	105	114	119	123	128	145	155	169	180
	1200	68	70	79	82	87	94	109	112	114	120	123	128	133	155	169	180	187
	1500	73	77	82	87	90	99	115	119	122	128	131	137	147	169	184	192	197
	1800	76	81	86	92	97	103	120	126	132	136	143	150	157	181	197	206	215
	2100	78	88	91	100	112	119	134	136	138	140	150	158	170	197	215	222	232
	2400	81	92	94	102	119	123	137	140	144	156	166	170	180	205	227	234	243
	2700	84	98	101	109	122	127	146	150	156	162	173	182	191	220	239	251	261
	3000	87	108	111	115	126	131	152	159	168	171	181	193	203	236	251	265	277
		S40 Tube													S45 Tube			

### Features

#### Fabric:

- ~ Screen:      Texstyle - Kleenscreen
- ~ Blockout:    Shaw - Quest

#### Roller Blind System

- ~ Tube size - 38mm, 43mm for blind width over 2.41m
- ~ Components- **Black, White, Grey & Cream** ONLY
- ~ Manual Chain Op

## Roller - Fabric Grouping (July 2025)

No.	Group	Fabric Type	Fabric	Supplier	W (m)
1	1	Screen	Kleenscreen	Texstyle	3.0
2	1	Light Filter	Sanctuary LF	Texstyle	3.0
3	1	Block Out	Bancoora B/O	4-Families	3.0
4	1	Block Out	Focus B/O	Texstyle	3.0
5	1	Block Out	Vibe B/O	Shaw	3.0
6	2	Screen	Aventus 10%	Shaw	3.0
7	2	Screen	Aventus 5%	Shaw	3.0
8	2	Screen	Duo Screen	Shaw	3.2
9	2	Screen	GreenAir P05 5%	CWSB	3.0
10	2	Screen	GreenAir P10 10%	CWSB	3.0
11	2	Screen	One Screen	Texstyle	3.0
12	2	Screen	Uniview Screen 10%	Uniline	3.0
13	2	Screen	Uniview Screen 5%	Uniline	3.0
14	2	Light Filter	Balmoral LF	Texstyle	3.0
15	2	Light Filter	Metro Shade LF	Texstyle	3.0
16	2	Light Filter	Sirocco LF	Uniline	3.0
17	2	Light Filter	Tapestry LF	Uniline	3.0
18	2	Block Out	Cascata B/O	Texstyle	3.0
19	2	Block Out	Dawn B/O	Uniline	3.0
20	2	Block Out	Duo B/O (new)	Shaw	3.0
21	2	Block Out	Edge B/O (new)	Shaw	3.0
22	2	Block Out	Josh/ Banes B/O	CWSB	3.0
23	2	Block Out	Kew B/O	Texstyle	3.0
24	2	Block Out	Miami B/O	Uniline	3.0
25	2	Block Out	Modena/ Valdes B/O	CWSB	2.8
26	2	Block Out	One Block B/O	Texstyle	3.0
27	2	Block Out	Pacific/ Samos B/O	CWSB	2.8
28	2	Block Out	Resene B/O	4-Families	3.0
29	2	Block Out	Sanctuary B/O	Texstyle	3.0
30	2	Block Out	Solitaire B/O	Texstyle	3.0
31	2	Block Out	Sunset B/O	Uniline	3.0
32	2	Block Out	Vibe B/O Metallic	Shaw	3.0
33	2	Block Out	Zen B/O	H.Douglas	2.8

No.	Group	Fabric Type	Fabric	Supplier	W (m)
34	3	Sheer	Bella	CWSB	2.8
35	3	Sheer	Divine	CWSB	2.8
36	3	Sheer	Elegance	CWSB	2.8
37	3	Sheer	Finesse	CWSB	2.8
38	3	Sheer	Palermo Sheer	Uniline	3.0
39	3	Screen	Aventus 3%	Shaw	3.0
40	3	Screen	Solar View	Textstyle	3.0
41	3	Screen	Vivid Shade	Textstyle	3.0
42	3	Light Filter	Belice LF	Uniline	3.0
43	3	Light Filter	Hampton LF	Uniline	3.0
44	3	Light Filter	Jersey LF	Textstyle	3.0
45	3	Light Filter	Le Reve LF	Shaw	3.0
46	3	Light Filter	Mantra LF	Shaw	3.0
47	3	Light Filter	New Palm Beach LF	Shaw	3.0
48	3	Light Filter	Skye LF	Shaw	3.0
49	3	Block Out	Antigua B/O	4-Families	3.0
50	3	Block Out	Balmoral B/O	Textstyle	3.0
51	3	Block Out	Barbados B/O	Textstyle	2.8
52	3	Block Out	Bond B/O	4-Families	3.0
53	3	Block Out	Dakota	Textstyle	3.0
54	3	Block Out	Jersey B/O	Textstyle	3.0
55	3	Block Out	Karma B/O	Shaw	3.0
56	3	Block Out	Le Reve B/O	Shaw	3.0
57	3	Block Out	Mandalay B/O	Uniline	3.0
58	3	Block Out	Mantra B/O	Shaw	3.0
59	3	Block Out	Metro Shade B/O	Textstyle	3.0
60	3	Block Out	Nishi B/O	4-Families	3.0
61	3	Block Out	Palm Beach B/O	Shaw	3.0
62	3	Block Out	Sierra B/O	Uniline	3.0
63	3	Block Out	Sirocco B/O	Uniline	3.0
64	3	Block Out	Skye B/O	Shaw	3.0
65	3	Block Out	Tasman B/O	4-Families	3.0
66	3	Block Out	Vivid Block	Textstyle	3.0

No.	Group	Fabric Type	Fabric	Supplier	W (m)
67	4	Sheer	Husk II Sheer	Wilsons	2.9
68	4	Sheer	Sensory Sheer	Wilsons	3.0
69	4	Sheer	St Lucia Sheer	Wilsons	2.9
70	4	Sheer	Whitsundays Sheer	Wilsons	2.9
71	4	Screen	Envirovision	Shaw	3.0
72	4	Screen	Optima Screen Plus	H.Douglas	3.0
40	4	Screen	Uniview Screen 2%	Uniline	3.0
73	4	Light Filter	Barrier Reef LF	Wilsons	2.9
74	4	Light Filter	Boston LF	Wilsons	2.9
75	4	Light Filter	Broome Blind LF	Wilsons	2.9
76	4	Light Filter	Concord LF	Wilsons	2.9
77	4	Light Filter	Daintree LF	Wilsons	2.9
78	4	Light Filter	Duo LF	Shaw	2.8
79	4	Light Filter	Linesque LF	Shaw	3.0
80	4	Light Filter	Longreach LF	Wilsons	2.9
81	4	Light Filter	Mercury II LF	Wilsons	3.0
82	4	Light Filter	Noosa LF	Wilsons	2.9
83	4	Light Filter	Serengetti LF	Texstyle	3.0
84	4	Light Filter	Sydney LF	Wilsons	2.9
85	4	Light Filter	Thredbo LF	Wilsons	2.9
86	4	Light Filter	Tuscany Blind LF	Wilsons	2.9
87	4	Light Filter	Uluru LF	Wilsons	2.9
88	4	Block Out	Barrier Reef B/O	Wilsons	2.9
89	4	Block Out	Belice B/O	Uniline	3.0
90	4	Block Out	Boston B/O	Wilsons	2.9
91	4	Block Out	Broome Blind B/O	Wilsons	2.9
92	4	Block Out	Buxton B/O	Wilsons	3.0
93	4	Block Out	Chatsworth B/O	Shaw	3.0
94	4	Block Out	Chester B/O	H.Douglas	3.0
95	4	Block Out	Concord B/O	Wilsons	2.9
96	4	Block Out	Daintree B/O	Wilsons	2.9
97	4	Block Out	Evolution	Uniline	3.0
98	4	Block Out	Gala B/O	Texstyle	3.0
99	4	Block Out	Hampton B/O	Uniline	3.0
100	4	Block Out	Icon FR B/O	Shaw	3.2
101	4	Block Out	Kleenscreen B/O	Texstyle	3.0
102	4	Block Out	Linesque B/O	Shaw	3.0



No.	Group	Fabric Type	Fabric	Supplier	W (m)
103	4	Block Out	Mandalay B/O	Uniline	3.0
104	4	Block Out	Mercury II B/O	Wilsons	3.0
105	4	Block Out	Marley B/O	Wilsons	2.8
106	4	Block Out	Petra B/O	H.Douglas	3.0
107	4	Block Out	Plaza Plus B/O	H.Douglas	2.8
108	4	Block Out	Sydney B/O	Wilsons	2.9
109	4	Block Out	Tapestry B/O	Uniline	3.0
110	4	Block Out	Thredbo B/O	Wilsons	2.9
111	4	Block Out	Tuscany Blind B/O	Wilsons	2.9
112	5	Screen	E-Screen - 6% 2x2 (HD Ecoview)	H.Douglas	3.1
113	5	Screen	E-Screen 10% (HD Ecoview)	H.Douglas	3.1
114	5	Screen	M-Screen 1x2 (HD Extraview)	H.Douglas	3.1
115	5	Light Filter	Baltic Plus LF	H.Douglas	3.0
116	5	Light Filter	Scarborough LF	H.Douglas	3.0
117	5	Block Out	Civic B/O Non-FR (Replace Avila)	H.Douglas	3.0
118	5	Block Out	Longreach B/O	Wilsons	2.9
119	5	Block Out	Noosa B/O	Wilsons	2.9
120	5	Block Out	Scarborough B/O	H.Douglas	2.5
121	5	Block Out	Serengetti B/O	Texstyle	3.0
122	5	Block Out	Uluru B/O	Wilsons	2.9
123	6	Screen	Spectrum 3% Alu Screen	Uniline	2.5
124	6	Light Filter	Kenross LF	H.Douglas	3.0
125	6	Light Filter	Willandra LF	H.Douglas	3.0
126	6	Block Out	Baltic Plus B/O	H.Douglas	3.0
127	6	Block Out	Civic B/O FR (Replace Elements)	H.Douglas	3.0
128	6	Block Out	Kenross B/O	H.Douglas	3.0
129	6	Block Out	Seychelles Plus B/O	H.Douglas	2.8
130	7	Screen	EnviroTech (HD EcoPlanet)	H.Douglas	2.7
131	7	Screen	M-Screen Deco®	H.Douglas	2.5
132	7	Block Out	Willandra B/O	H.Douglas	3.0

# Roller Blinds

Group 1		WIDTH (mm)																
		610	760	910	1060	1210	1360	1510	1660	1810	1960	2110	2260	2410	2560	2710	2860	3010
D R O P	600	66	68	75	82	85	91	100	102	108	111	120	123	129	146	164	172	179
	900	68	72	79	85	88	95	108	110	112	117	127	130	135	157	173	181	189
	1200	70	75	83	88	93	99	116	119	121	126	133	138	146	167	182	192	199
	1500	73	79	85	92	98	103	125	127	130	135	137	150	158	176	197	205	212
	1800	76	83	90	95	103	112	128	131	133	138	153	161	166	192	209	217	225
	2100	81	94	96	103	119	130	138	140	145	149	164	170	176	205	223	235	243
	2400	83	96	101	108	128	132	141	148	156	164	172	178	188	216	237	245	256
	2700	86	101	108	116	130	135	153	157	163	176	180	189	198	231	249	260	272
	3000	93	111	117	126	136	139	167	171	176	184	199	209	215	252	277	287	299
	3300	100	122	128	137	145	149	182	189	196	208	216	219	227	268	292	303	317
	Tube	S45 L												S45 S		S45 HD		

Group 2		WIDTH (mm)																
		610	760	910	1060	1210	1360	1510	1660	1810	1960	2110	2260	2410	2560	2710	2860	3010
D R O P	600	68	76	86	90	96	98	113	119	122	126	132	133	138	154	182	188	203
	900	72	80	90	94	99	102	121	125	128	131	140	141	147	169	199	205	218
	1200	75	83	93	98	102	111	131	134	136	139	149	154	159	184	215	223	234
	1500	79	86	95	102	105	121	138	145	148	153	158	165	173	200	232	240	249
	1800	83	93	100	108	110	125	145	152	158	164	170	179	187	214	246	256	268
	2100	86	105	108	121	132	148	158	161	164	169	182	191	203	232	265	275	287
	2400	90	108	116	125	145	151	166	170	173	183	196	204	215	246	279	291	303
	2700	94	119	122	131	148	153	173	180	187	194	206	215	227	260	296	309	321
	3000	100	129	132	137	153	157	183	192	201	206	219	231	242	277	315	326	339
	3300	108	140	143	147	159	165	196	206	216	219	236	244	260	296	337	349	361
	Tube	S45 L												S45 S			S45 HD	

Group 3		WIDTH (mm)																
		610	760	910	1060	1210	1360	1510	1660	1810	1960	2110	2260	2410	2560	2710	2860	3010
D R O P	600	97	105	111	122	129	138	148	155	165	174	206	212	224	233	293	308	317
	900	101	110	116	127	132	148	154	161	173	180	212	222	234	244	308	321	332
	1200	105	115	121	132	138	154	161	168	181	187	220	231	241	253	316	329	342
	1500	109	118	132	144	151	165	173	184	193	206	239	249	264	274	334	349	368
	1800	118	128	138	151	161	176	187	199	209	220	254	268	282	292	356	371	390
	2100	121	132	148	161	173	187	199	212	223	239	275	286	304	318	382	401	415
	2400	125	138	154	168	184	193	209	223	236	250	287	304	318	334	401	419	437
	2700	132	148	165	181	199	209	227	242	260	275	312	326	344	363	434	452	474
	3000	135	154	166	184	202	217	232	250	269	284	323	341	359	374	446	467	485
	3300	138	157	176	190	209	227	245	265	278	302	339	356	377	396	467	488	510
	Tube	S45 L												S45 S			S45 HD	

Shaded Area - Spring Assist Recommended

Spring Boosters @ \$19

# Roller Blinds

Group 4		WIDTH (mm)																
		610	760	910	1060	1210	1360	1510	1660	1810	1960	2110	2260	2410	2560	2710	2860	3010
D R O P	600	108	116	126	130	135	152	158	165	178	184	219	229	241	253	318	332	345
	900	113	125	134	140	151	162	173	183	194	205	240	249	262	273	339	355	367
	1200	119	132	145	154	165	179	190	203	216	227	263	274	289	302	368	385	401
	1500	126	139	153	167	181	194	207	222	237	249	287	299	315	331	399	417	434
	1800	132	149	163	179	194	208	225	241	256	271	310	325	343	360	430	449	468
	2100	138	156	174	191	207	225	242	260	275	293	335	351	369	390	459	482	503
	2400	147	165	183	203	221	240	260	276	296	315	357	376	396	417	490	514	537
	2700	155	176	198	219	240	261	280	302	323	344	387	410	433	456	530	556	580
	3000	158	182	204	226	247	271	293	315	338	359	403	427	451	474	541	577	603
	3300	167	191	215	239	262	287	311	333	358	382	428	453	479	504	580	610	638
	Tube	S45 L												S45 S			S45 HD	

Group 5		WIDTH (mm)																
		610	760	910	1060	1210	1360	1510	1660	1810	1960	2110	2260	2410	2560	2710	2860	3010
D R O P	600	110	127	129	148	150	165	174	183	192	205	234	245	261	271	322	343	356
	900	118	134	140	158	165	182	192	206	216	229	262	274	291	303	357	378	385
	1200	128	143	155	171	183	199	210	227	239	255	290	305	322	337	392	412	428
	1500	135	152	167	183	199	215	231	245	262	278	317	332	352	369	428	449	468
	1800	143	163	179	199	215	251	251	269	287	306	346	364	383	404	463	487	507
	2100	152	171	190	210	231	253	269	290	310	330	371	392	415	435	500	522	546
	2400	159	183	204	227	245	269	290	313	333	353	402	424	449	472	535	562	587
	2700	171	194	218	242	269	293	317	341	365	387	436	463	487	516	583	611	639
	3000	174	204	227	255	278	306	330	357	381	405	456	484	510	540	594	639	666
	3300	183	210	239	265	293	323	349	378	405	432	485	510	543	571	642	674	705
	Tube	S45 L												S45 S			S45 HD	

Group 6		WIDTH (mm)																
		610	760	910	1060	1210	1360	1510	1660	1810	1960	2110	2260	2410	2560	2710	2860	3010
D R O P	600	118	134	140	146	159	172	180	187	208	227	246	269	287	297	362	383	417
	900	129	137	156	165	182	198	208	221	241	260	288	310	326	342	409	431	439
	1200	138	154	172	186	205	222	238	256	274	292	329	350	367	385	456	479	497
	1500	150	168	186	208	227	249	267	289	308	325	368	391	408	430	504	525	551
	1800	157	180	205	227	249	270	292	317	340	361	405	431	452	477	551	576	606
	2100	168	193	219	244	270	295	322	347	373	399	447	471	496	521	598	627	657
	2400	180	211	238	263	292	317	347	377	402	431	482	510	540	569	646	679	712
	2700	193	227	260	289	322	350	383	415	447	479	529	562	594	630	712	749	781
	3000	202	234	267	303	337	368	402	434	468	501	554	592	623	659	730	781	818
	3300	211	249	286	322	358	391	428	463	501	536	592	631	667	703	792	833	916
	Tube	S45 L												S45 S			S45 HD	

Shaded Area - Spring Assist Recommended

Spring Boosters @ \$19

## Roller Blinds

Group 7		WIDTH (mm)																
		610	760	910	1060	1210	1360	1510	1660	1810	1960	2110	2260	2410	2560	2710	2860	3010
D R O P	600	158	180	188	196	215	232	241	252	280	306	331	362	386	400	488	517	562
	900	173	184	210	221	244	265	280	297	325	350	387	417	439	461	551	581	592
	1200	186	207	232	250	276	298	321	345	369	393	444	472	496	520	615	645	669
	1500	202	226	250	280	306	334	359	388	415	437	497	526	550	579	680	709	742
	1800	211	241	276	306	334	363	393	428	457	486	546	580	610	644	742	777	817
	2100	226	260	294	329	363	398	433	468	502	538	603	635	668	702	807	845	886
	2400	241	285	321	355	393	428	468	507	542	580	649	688	729	767	872	915	960
	2700	260	306	350	388	433	472	517	559	603	645	714	758	801	850	960	1011	1053
	3000	272	314	359	408	453	497	542	585	631	675	747	799	840	889	984	1053	1103
	3300	285	334	384	433	482	526	576	624	675	722	799	851	900	949	1069	1123	1236
	Tube	S45 L												S45 S		S45 HD		

Shaded Area - Spring Assist Recommended

Spring Boosters @ \$19

# CASSETTE SYSTEM

## Pelmet-95

Width (mm)	1000	1500	2000	2500	3000	3500	4000	4500	4800
Price	\$51	\$73	\$91	\$111	\$130	\$154	\$172	\$197	\$223

## Cassette 90 (Fully Enclosed Headbox)

Width (mm)	1000	1500	2000	2500	3000	3500	4000	4500	4800
Price	\$73	\$96	\$125	\$154	\$186	\$214	\$242	\$274	\$292

~ Cassette 90 - Square or Round Cover

~ Available colors - Anodised, Black, White and Sandstone

## Cassette 90 Dim-Out (with Side Guides)

		Width [mm]						Drop [mm]	Side Guides (1x Pair)
		1000	1500	2000	2500	3000	3500		
D r o p	1200	\$152	\$182	\$211	\$241	\$270	\$315	1200	\$87
	1500	\$170	\$200	\$228	\$258	\$287	\$331	1500	\$104
	1800	\$185	\$215	\$244	\$274	\$303	\$348	1800	\$121
	2100	\$203	\$233	\$262	\$292	\$321	\$366	2100	\$139
	2400	\$220	\$250	\$278	\$308	\$337	\$381	2400	\$154
	2700	\$236	\$267	\$295	\$325	\$354	\$399	2700	\$172
	3000	\$253	\$283	\$312	\$342	\$371	\$416	3000	\$189

## Additional

~ Bottom Channel:

\$45 per LM

~ Available colors:

Anodised, Black, White and Sandstone

## FRS VALANCE

### FRS Valance Only

Width	610	760	910	1060	1210	1360	1510	1660	1810	1960	2110	2260	2410	2560	2710
\$	\$35	\$38	\$42	\$46	\$52	\$56	\$62	\$66	\$73	\$80	\$84	\$90	\$94	\$101	\$106

Width	2860	3000	3150	3300	3450	3600	3750	3900	4050	4200	4350	4500	4650	4800
\$	\$111	\$115	\$118	\$121	\$124	\$127	\$130	\$133	\$135	\$139	\$142	\$144	\$149	\$152

### FRS Valance + Fabric

Width	610	760	910	1060	1210	1360	1510	1660	1810	1960	2110	2260	2410	2560	2710
\$	\$45	\$49	\$53	\$59	\$67	\$73	\$80	\$86	\$95	\$103	\$108	\$116	\$122	\$131	\$139

Width	2860	3000	3150	3300	3450	3600	3750	3900	4050	4200	4350	4500	4650	4800
\$	\$144	\$150	\$153	\$157	\$161	\$164	\$169	\$172	\$176	\$180	\$183	\$187	\$193	\$196

FRS Valance size options:

100mm & 120mm

FRS Valance Color options:

Nat Anodised, Black, White & Sandstone

# Padded Pelmets

## Standard Features

- Fascias available – 150mm to 400mm
- Headboards 16mm chipboard (Also available 100mm to 220mm)
- Pelmets fully lined inside.
- Fabrics sent should be clearly marked FRONT & TOP in regards to the design & colour.
- Bay windows require degree of angle mitre and incur a \$12 surcharge per corner.
- Bonded pelmet prices are based on using wing joins where required.
- Wing joins on bonded pelmets will be overlapped not stitched
- Railroading is possible and it is P.O.A.

## Upholstered Pelmets – Customer's Own Fabric

Straight Pelmets	
Pelmet Type	\$/m
Plain Finish @	\$52
Piped Base @	\$57
Piped Top & Base @	\$61

Shaped Pelmets	
Pelmet Type	\$/m
Plain Finish @	\$57
Piped Base @	\$61
Piped Top & Base @	\$65

## Bonded Fabrics – Creative's Fabric

### Straight Pelmets (Blockout fabrics - Group 1 to 3 only)

Width (mm)	900	1200	1500	1800	2100	2400	2700	3000	3300	3600	3900	4200
Upto 150mm Drop	\$61	\$73	\$91	\$109	\$129	\$148	\$166	\$185	\$203	\$221	\$240	\$260
Over 150mm Drop	\$117	\$136	\$155	\$176	\$195	\$215	\$236	\$258	\$280	\$303	\$327	\$351

### Additional: Blockout fabric groups:

Group 4	Add 23%
Group 5	Add 28%
Group 6	Add 33%

All other fabrics - Price on Application (P.O.A.)

# ROMAN BLINDS

## Standard Features

Roman blinds come standard with cord, cleat, pulley and brackets ready for hanging. If the blind requires more than one width of fabric, the blind will be made with a full width centre panel and smaller pattern matched panels on either side. Heavy duty cord lock and Chain drive are optional.

If the romans are side by side with the same drop, the panels will be equal and lineup. If the side by side Romans have different drops, the panels will not be equal or line up. Line-up of side by side Romans have a maximum tolerance of +/- 5mm.

All roman blinds settle after installation. The type of fabric, its weight and size of the blind will affect the extent to which the blind settles out. As this is unpredictable, the final drop may vary by up to 20mm.

Roman blinds need an operation clearance around the sides and top of the blind. This will allow light to pass around the sides of the blind. To reduce this effect, consider making the blind wider than it needs to be when face fitting.

## Measurements

Please make sure that all measurements are finished sizes. We will not make any deductions. Batten spacing will vary depending on the drop of the blind. We manufacture blinds with Even panel spacing and do not cut corners by varying the bottom panel.

Please note that we do not recommend recess fit for Roman Blinds, due to the fact that the blinds drop by as much as 20mm.

## Fabrics

All care is taken to identify flaws in fabrics. However, we request that all customer supplied fabric is checked by your store before sending to Creative Wholesale Blinds. We will not take responsibility for faulty fabric that has been cut.

Customer supplied fabric must be clearly marked with face and direction. If the fabric has not been marked then it will be cut at our discretion and we will take no responsibility.

Check and Stripe fabrics can be off grain, please keep this in mind when ordering. We do not take any responsibility for fabric that is off grain. Horizontal stripes are not recommended.

## Swag Base Fabric Allowance – Extra 800mm To Drop

Heavy duty cord lock- \$20 each

Headboard – 42mm or 65mm MDF add \$12 per meter.

## Returns

Where a remake of the product is requested, it will be invoiced at the listed price. Upon return of the faulty product, a credit will be issued if established to be a Creative Wholesale Blinds error.

If for any reason the blind has to be returned to our factory, we ask that it be repacked and returned in the same way that it left our factory.

All warranty claims must be returned to our factory for inspection.



# ROMAN BLINDS

## Custom Made Romans

		Width (mm)								Specs
		900	1200	1500	1800	2100	2400	2700	3000	
D r o p	1200	235	262	274	287	381	398	413	428	Roman Back Batten
	1500	255	270	283	292	398	413	427	438	
	1800	264	282	294	303	413	428	442	460	3 Pass Ivory lining
	2100	273	294	306	314	423	441	463	494	
	2400	282	308	317	327	436	454	475	529	
	2700	290	319	328	341	448	465	489	566	Finish-Back
	3000	305	332	341	360	461	479	524	610	

## Chain Operated System

Width	900	1200	1500	1800	2100	2400	2700	3000
\$	98	105	108	114	125	141	161	173

### Additional:

- |                                  |                            |
|----------------------------------|----------------------------|
| 1 Heavy Duty Cord Lock           | \$22 each                  |
| 2 Trumpet Barrels Chrome & Brass | \$6 each                   |
| 3 Cleat -Chrome & Brass          | \$6 each                   |
| 4 Front Batten                   | add 25%                    |
| 5 Angled Soft Roman Blinds       | add 30%                    |
| 6 Roman Motorisation             | Price on Application (POA) |
| 7 Headboard – 42mm / 65mm MDF    | add \$15 per metre         |

# Roman Blinds - Fabric Grouping

No.	Group	Fabric Type	Fabric	Supplier	W (m)
1	1	Light Filter	Sanctuary LF	Texstyle	3.0
2	1	Block Out	Focus Roller	Texstyle	3.0
3	1	Block Out	Vibe Roller	Shaw	3.0
4	1	Light Filter	Balmoral LF	Texstyle	3.0
5	1	Light Filter	Chatsworth LF	Shaw	3.0
6	1	Light Filter	Metro Shade LF	Texstyle	3.0
7	1	Light Filter	Sirocco LF	Uniline	3.0
8	1	Light Filter	Tapestry LF	Uniline	3.0
9	1	Block Out	Cascata B/O	Texstyle	3.0
10	1	Block Out	Dawn	Uniline	3.0
11	1	Block Out	Duo B/O	Shaw	2.8
12	1	Block Out	Duo B/O (new)	Shaw	3.2
13	1	Block Out	Josh/ Banes B/O	CWSB	3.0
14	1	Block Out	Kew B/O	Texstyle	3.0
15	1	Block Out	Miami B/O Foam Backed	Uniline	3.0
16	1	Block Out	Modena/ Valdes B/O	CWSB	2.8
17	1	Block Out	One Block	Texstyle	3.0
18	1	Block Out	Pacific/ Samos B/O	CWSB	2.8
19	1	Block Out	Sanctuary B/O	Texstyle	3.0
20	1	Block Out	Solitaire B/O Roller	Texstyle	3.0
21	1	Block Out	Sunset	Uniline	3.0
22	1	Block Out	Vibe Roller Metallic	Shaw	3.0
23	1	Block Out	Zen Roller	H.Douglas	2.8
24	2	Sheer	Orora FR	Shaw	3.0
25	2	Sheer	Palermo Sheer	Uniline	3.0
26	2	Sheer	Spectre	Shaw	3.0
27	2	Sheer	Bella	CWSB	2.8
28	2	Sheer	Divine	CWSB	2.8
29	2	Sheer	Elegance	CWSB	2.8
30	2	Sheer	Finesse	CWSB	2.8
31	2	Light Filter	Belice LF	Uniline	3.0
32	2	Light Filter	Chester LF	Uniline	3.0
33	2	Light Filter	Elements LF	Uniline	2.8
34	2	Light Filter	Hampton LF	Uniline	3.0
35	2	Light Filter	Jersey LF	Texstyle	3.0

No.	Group	Fabric Type	Fabric	Supplier	W (m)
36	2	Light Filter	Le Reve LF	Shaw	3.0
37	2	Light Filter	Mantra LF	Shaw	3.0
38	2	Light Filter	New Palm Beach LF	Shaw	3.0
39	2	Light Filter	Skye LF	Shaw	3.0
40	2	Block Out	Balmoral B/O Roller	Texstyle	3.0
41	2	Block Out	Barbados B/O	Texstyle	2.8
42	2	Block Out	Dakota	Texstyle	3.0
43	2	Block Out	Evolution	Uniline	3.0
44	2	Block Out	Hampton Blockout	Uniline	3.0
45	2	Block Out	Jersey B/O	Texstyle	3.0
46	2	Block Out	Karma Roller	Shaw	3.0
47	2	Block Out	Le Reve B/O	Shaw	3.0
48	2	Block Out	Mandalay	Uniline	3.0
49	2	Block Out	Mantra B/O	Shaw	3.0
50	2	Block Out	Metro Shade B/O	Texstyle	3.0
51	2	Block Out	New Palm Beach B/O	Shaw	3.0
52	2	Block Out	Pearlised	Uniline	3.0
53	2	Block Out	Sierra B/O	Uniline	3.0
54	2	Block Out	Sirocco Blockout	Uniline	3.0
55	2	Block Out	Skye B/O	Shaw	3.0
56	2	Block Out	Tapestry B/O	Uniline	3.0
57	2	Block Out	Vivid Block	Texstyle	3.0
58	3	Sheer	Husk II Sheer Blind	Wilsons	2.9
59	3	Sheer	Sensory Sheer Blind	Wilsons	3.0
60	3	Sheer	Whitsundays Sheer Blind	Wilsons	2.9
61	3	Light Filter	Barrier Reef LF	Wilsons	2.9
62	3	Light Filter	Boston LF	Wilsons	2.9
63	3	Light Filter	Broome Blind LF	Wilsons	2.9
64	3	Light Filter	Concord LF	Wilsons	2.9
65	3	Light Filter	Daintree LF	Wilsons	2.9
66	3	Light Filter	Duo LF	Shaw	2.8
67	3	Light Filter	Linesque LF	Shaw	3.0
68	3	Light Filter	Longreach LF	Wilsons	2.9
69	3	Light Filter	Mercury II LF	Wilsons	3.0
70	3	Light Filter	Noosa LF	Wilsons	2.9
71	3	Light Filter	Serengetti LF	Texstyle	3.0
72	3	Light Filter	Sydney LF	Wilsons	2.9

No.	Group	Fabric Type	Fabric	Supplier	W (m)
73	3	Light Filter	Thredbo LF	Wilsons	2.9
74	3	Light Filter	Tuscany Blind LF	Wilsons	2.9
75	3	Light Filter	Uluru LF	Wilsons	2.9
76	3	Block Out	Avilla B/O	H.Douglas	3.0
77	3	Block Out	Barrier Reef B/O	Wilsons	2.9
78	3	Block Out	Belice B/O	Uniline	3.0
79	3	Block Out	Boston B/O	Wilsons	2.9
80	3	Block Out	Broome Blind B/O	Wilsons	2.9
81	3	Block Out	Buxton B/O	Wilsons	3.0
82	3	Block Out	Chatsworth B/O	Shaw	3.0
83	3	Block Out	Chester B/O	H.Douglas	3.0
84	3	Block Out	Concord B/O	Wilsons	2.9
85	3	Block Out	Daintree B/O	Wilsons	2.9
86	3	Block Out	Gala B/O	Texstyle	3.0
87	3	Block Out	Icon FR	Shaw	3.2
88	3	Block Out	Linesque B/O	Shaw	3.0
89	3	Block Out	Mercury II B/O	Wilsons	3.0
90	3	Block Out	Petra B/O	H.Douglas	3.0
91	3	Block Out	Plaza Plus Roller	H.Douglas	2.8
92	3	Block Out	Sydney B/O	Wilsons	2.9
93	3	Block Out	Thredbo B/O	Wilsons	2.9
94	3	Block Out	Tuscany Blind B/O	Wilsons	2.9
95	4	Light Filter	Baltic Plus LF	H.Douglas	3.0
96	4	Light Filter	Scarborough LF	H.Douglas	3.0
97	4	Block Out	Longreach B/O	Wilsons	2.9
98	4	Block Out	Noosa B/O	Wilsons	2.9
99	4	Block Out	Scarborough B/O	H.Douglas	3.0
100	4	Block Out	Serengetti B/O	Texstyle	3.0
101	4	Block Out	Uluru B/O	Wilsons	2.9

# ROMAN BLINDS

## Group-1

		Width [mm]							
		950	1250	1550	1850	2150	2450	2750	3050
D r o p	1200	196	211	220	255	286	301	332	342
	1400	208	220	235	269	296	314	343	357
	1600	213	227	246	285	309	329	358	375
	1800	224	242	255	291	322	342	373	389
	2000	236	248	265	301	336	354	389	408
	2200	240	252	273	312	354	375	414	432
	2400	247	260	280	323	368	388	429	453
	2600	256	272	293	335	381	403	445	467
	2800	264	280	302	346	391	417	463	485
	3000	274	287	310	358	409	432	480	504

## Group-2

		Width [mm]							
		950	1250	1550	1850	2150	2450	2750	3050
D r o p	1200	216	232	253	287	329	347	378	398
	1400	227	242	265	303	344	363	401	420
	1600	238	260	276	318	361	383	424	445
	1800	247	266	290	335	381	404	447	469
	2000	260	276	305	351	399	425	469	493
	2200	268	290	321	370	423	449	499	525
	2400	279	302	336	387	442	469	523	548
	2600	292	313	349	403	458	486	545	572
	2800	302	326	363	423	477	508	567	597
	3000	312	335	378	436	494	532	590	624

# ROMAN BLINDS

## Group-3

		Width [mm]							
		950	1250	1550	1850	2150	2450	2750	3050
D r o p	1200	233	252	276	318	362	387	428	445
	1400	247	265	293	337	387	410	456	477
	1600	254	280	309	357	409	435	484	512
	1800	268	295	328	376	435	458	512	538
	2000	280	312	344	398	455	483	542	572
	2200	295	322	363	423	483	512	574	605
	2400	308	337	378	443	504	542	602	636
	2600	321	351	398	462	528	561	630	664
	2800	332	363	416	486	549	588	657	697
	3000	344	378	429	502	572	610	685	724

## Group-4

		Width [mm]							
		950	1250	1550	1850	2150	2450	2750	3050
D r o p	1200	252	272	301	345	398	420	467	491
	1400	261	285	320	370	424	450	499	524
	1600	276	302	337	394	449	478	532	561
	1800	292	318	357	415	476	505	567	597
	2000	306	333	378	438	503	534	601	630
	2200	323	353	399	470	532	572	638	675
	2400	333	370	418	491	558	601	671	708
	2600	354	386	439	518	586	627	705	745
	2800	364	402	461	538	611	660	738	779
	3000	375	417	478	561	637	683	772	817

# BONDED BLINDS

## Plain Finish

		Width [mm]							
		950	1200	1400	1600	1850	2150	2450	2750
D r o p	1200	168	179	189	199	210	269	282	364
	1400	173	186	196	208	221	282	294	379
	1600	179	193	205	217	230	293	307	395
	1800	186	199	213	230	241	306	320	411
	2000	191	206	221	235	250	318	334	425
	2200	196	213	229	245	259	329	346	
	2400	203	220	237	252	270	342	360	
	2600	208	226	245	263	280	354		
	2800	214	233	251	270	291			
	3000	221	240	259	280				

## Fancy Finish

		Width [mm]							
		950	1200	1400	1600	1850	2150	2450	2750
D r o p	1200	265	280	295	311	326	409	424	540
	1400	275	290	306	323	339	425	442	563
	1600	282	299	318	335	354	440	461	583
	1800	290	308	329	348	367	458	479	604
	2000	299	320	341	360	381	474	495	625
	2200	306	329	350	372	395	491	516	
	2400	314	339	361	385	409	508	535	
	2600	321	348	372	397	424	525		
	2800	330	351	384	410	437			
	3000	339	367	395	424				

### Standard Features

- All prices include Chain Operation
- Bonded to ivory polyester
- Plain & Fancy Finishes available (refer to bonded blind notes)
- Chain Drive is recommended
- Reverse roll is not recommended and is not warranted by Creative Wholesale Blinds
- Creative Wholesale Blinds does not guarantee these fabrics for Bonding:
- Silks, Chintz, Rayon or Back Coated fabrics

### Options

- Bonded insert \$35 per metre
- Rouched insert \$40 per metre

### Fabric Requirements

- Finished drop plus 400mm to 700mm, plus pattern repeat.
- Fabric policy for Plasticised fabrics

### Creative Wholesale Blinds will not accept responsibility for:

- Incorrectly selected face and direction when fabrics are not marked by the client.
- Suitability of fabrics selected by the customer for the manufacturing of soft furnishings
- Goods manufactured in fabric incorrectly supplied by the fabric wholesaler.
- The quality and suitability remains the responsibility of the customer.
- **Shrinkage** - all care will be taken but no responsibility will be taken by Creative Wholesale blinds.

## Panel Glides - Fabric Grouping

No.	Group	Fabric Type	Fabric	Supplier	W (m)
1	1	Screen	Kleenscreen	Texstyle	3.0
2	1	Light Filter	Sanctuary LF	Texstyle	3.0
3	1	Block Out	Bancoora B/O	4-Families	3.0
4	1	Block Out	Focus B/O	Texstyle	3.0
5	1	Block Out	Vibe B/O	Shaw	3.0
6	2	Screen	Aventus 10%	Shaw	3.0
7	2	Screen	Aventus 5%	Shaw	3.0
8	2	Screen	Duo Screen	Shaw	3.2
9	2	Screen	GreenAir P05 5%	CWSB	3.0
10	2	Screen	GreenAir P10 10%	CWSB	3.0
11	2	Screen	One Screen	Texstyle	3.0
12	2	Screen	Uniview Screen 10%	Uniline	3.0
13	2	Screen	Uniview Screen 5%	Uniline	3.0
14	2	Light Filter	Balmoral LF	Texstyle	3.0
15	2	Light Filter	Metro Shade LF	Texstyle	3.0
16	2	Light Filter	Sirocco LF	Uniline	3.0
17	2	Light Filter	Tapestry LF	Uniline	3.0
18	2	Block Out	Cascata B/O	Texstyle	3.0
19	2	Block Out	Dawn B/O	Uniline	3.0
20	2	Block Out	Duo B/O (new)	Shaw	3.0
21	2	Block Out	Edge B/O (new)	Shaw	3.0
22	2	Block Out	Josh/ Banes B/O	CWSB	3.0
23	2	Block Out	Kew B/O	Texstyle	3.0
24	2	Block Out	Miami B/O	Uniline	3.0
25	2	Block Out	Modena/ Valdes B/O	CWSB	2.8
26	2	Block Out	One Block B/O	Texstyle	3.0
27	2	Block Out	Pacific/ Samos B/O	CWSB	2.8
28	2	Block Out	Resene B/O	4-Families	3.0
29	2	Block Out	Sanctuary B/O	Texstyle	3.0
30	2	Block Out	Solitaire B/O	Texstyle	3.0
31	2	Block Out	Sunset B/O	Uniline	3.0
32	2	Block Out	Vibe B/O Metallic	Shaw	3.0
33	2	Block Out	Zen B/O	H.Douglas	2.8



No.	Group	Fabric Type	Fabric	Supplier	W (m)
34	3	Sheer	Bella	CWSB	2.8
35	3	Sheer	Divine	CWSB	2.8
36	3	Sheer	Elegance	CWSB	2.8
37	3	Sheer	Finesse	CWSB	2.8
38	3	Sheer	Palermo Sheer	Uniline	3.0
39	3	Screen	Aventus 3%	Shaw	3.0
40	3	Screen	Solar View	Textstyle	3.0
41	3	Screen	Vivid Shade	Textstyle	3.0
42	3	Light Filter	Belice LF	Uniline	3.0
43	3	Light Filter	Hampton LF	Uniline	3.0
44	3	Light Filter	Jersey LF	Textstyle	3.0
45	3	Light Filter	Le Reve LF	Shaw	3.0
46	3	Light Filter	Mantra LF	Shaw	3.0
47	3	Light Filter	New Palm Beach LF	Shaw	3.0
48	3	Light Filter	Skye LF	Shaw	3.0
49	3	Block Out	Antigua B/O	4-Families	3.0
50	3	Block Out	Balmoral B/O	Textstyle	3.0
51	3	Block Out	Barbados B/O	Textstyle	2.8
52	3	Block Out	Bond B/O	4-Families	3.0
53	3	Block Out	Dakota	Textstyle	3.0
54	3	Block Out	Jersey B/O	Textstyle	3.0
55	3	Block Out	Karma B/O	Shaw	3.0
56	3	Block Out	Le Reve B/O	Shaw	3.0
57	3	Block Out	Mandalay B/O	Uniline	3.0
58	3	Block Out	Mantra B/O	Shaw	3.0
59	3	Block Out	Metro Shade B/O	Textstyle	3.0
60	3	Block Out	Nishi B/O	4-Families	3.0
61	3	Block Out	Palm Beach B/O	Shaw	3.0
62	3	Block Out	Sierra B/O	Uniline	3.0
63	3	Block Out	Sirocco B/O	Uniline	3.0
64	3	Block Out	Skye B/O	Shaw	3.0
65	3	Block Out	Tasman B/O	4-Families	3.0
66	3	Block Out	Vivid Block	Textstyle	3.0

No.	Group	Fabric Type	Fabric	Supplier	W (m)
67	4	Sheer	Husk II Sheer	Wilsons	2.9
68	4	Sheer	Sensory Sheer	Wilsons	3.0
69	4	Sheer	St Lucia Sheer	Wilsons	2.9
70	4	Sheer	Whitsundays Sheer	Wilsons	2.9
71	4	Screen	Envirovision	Shaw	3.0
72	4	Screen	Optima Screen Plus	H.Douglas	3.0
40	4	Screen	Uniview Screen 2%	Uniline	3.0
73	4	Light Filter	Barrier Reef LF	Wilsons	2.9
74	4	Light Filter	Boston LF	Wilsons	2.9
75	4	Light Filter	Broome Blind LF	Wilsons	2.9
76	4	Light Filter	Concord LF	Wilsons	2.9
77	4	Light Filter	Daintree LF	Wilsons	2.9
78	4	Light Filter	Duo LF	Shaw	2.8
79	4	Light Filter	Linesque LF	Shaw	3.0
80	4	Light Filter	Longreach LF	Wilsons	2.9
81	4	Light Filter	Mercury II LF	Wilsons	3.0
82	4	Light Filter	Noosa LF	Wilsons	2.9
83	4	Light Filter	Serengetti LF	Texstyle	3.0
84	4	Light Filter	Sydney LF	Wilsons	2.9
85	4	Light Filter	Thredbo LF	Wilsons	2.9
86	4	Light Filter	Tuscany Blind LF	Wilsons	2.9
87	4	Light Filter	Uluru LF	Wilsons	2.9
88	4	Block Out	Barrier Reef B/O	Wilsons	2.9
89	4	Block Out	Belice B/O	Uniline	3.0
90	4	Block Out	Boston B/O	Wilsons	2.9
91	4	Block Out	Broome Blind B/O	Wilsons	2.9
92	4	Block Out	Buxton B/O	Wilsons	3.0
93	4	Block Out	Chatsworth B/O	Shaw	3.0
94	4	Block Out	Chester B/O	H.Douglas	3.0
95	4	Block Out	Concord B/O	Wilsons	2.9
96	4	Block Out	Daintree B/O	Wilsons	2.9
97	4	Block Out	Evolution	Uniline	3.0
98	4	Block Out	Gala B/O	Texstyle	3.0
99	4	Block Out	Hampton B/O	Uniline	3.0
100	4	Block Out	Icon FR B/O	Shaw	3.2
101	4	Block Out	Kleenscreen B/O	Texstyle	3.0
102	4	Block Out	Linesque B/O	Shaw	3.0

No.	Group	Fabric Type	Fabric	Supplier	W (m)
103	4	Block Out	Mandalay B/O	Uniline	3.0
104	4	Block Out	Mercury II B/O	Wilsons	3.0
105	4	Block Out	Marley B/O	Wilsons	2.8
106	4	Block Out	Petra B/O	H.Douglas	3.0
107	4	Block Out	Plaza Plus B/O	H.Douglas	2.8
108	4	Block Out	Sydney B/O	Wilsons	2.9
109	4	Block Out	Tapestry B/O	Uniline	3.0
110	4	Block Out	Thredbo B/O	Wilsons	2.9
111	4	Block Out	Tuscany Blind B/O	Wilsons	2.9
112	5	Screen	E-Screen - 6% 2x2 (HD Ecoview)	H.Douglas	3.1
113	5	Screen	E-Screen 10% (HD Ecoview)	H.Douglas	3.1
114	5	Screen	M-Screen 1x2 (HD Extraview)	H.Douglas	3.1
115	5	Light Filter	Baltic Plus LF	H.Douglas	3.0
116	5	Light Filter	Scarborough LF	H.Douglas	3.0
117	5	Block Out	Civic B/O Non-FR (Replace Avila)	H.Douglas	3.0
118	5	Block Out	Longreach B/O	Wilsons	2.9
119	5	Block Out	Noosa B/O	Wilsons	2.9
120	5	Block Out	Scarborough B/O	H.Douglas	2.5
121	5	Block Out	Serengetti B/O	Texstyle	3.0
122	5	Block Out	Uluru B/O	Wilsons	2.9
123	6	Screen	Spectrum 3% Alu Screen	Uniline	2.5
124	6	Light Filter	Kenross LF	H.Douglas	3.0
125	6	Light Filter	Willandra LF	H.Douglas	3.0
126	6	Block Out	Baltic Plus B/O	H.Douglas	3.0
127	6	Block Out	Civic B/O FR (Replace Elements)	H.Douglas	3.0
128	6	Block Out	Kenross B/O	H.Douglas	3.0
129	6	Block Out	Seychelles Plus B/O	H.Douglas	2.8

# PANEL GLIDES

## Panel Track - Width

Width	1000	1500	2000	2500	3000	3500	4000	4500	5000
\$	169	215	240	264	272	312	335	359	384

### Group-1

		Panel Width [mm]						
		400	500	600	700	800	900	1000
D r o p	1200	60	64	67	71	74	77	80
	1500	62	65	71	74	77	80	87
	1800	64	68	73	77	83	87	91
	2100	65	71	76	80	87	91	97
	2400	68	74	79	85	91	97	102
	2700	71	76	83	88	96	102	108
	3000	73	79	87	94	100	107	113

### Group-2

		Panel Width [mm]						
		400	500	600	700	800	900	1000
D r o p	1200	64	67	71	76	79	85	88
	1500	65	71	76	80	87	91	97
	1800	68	74	80	87	91	97	103
	2100	73	77	85	91	99	103	111
	2400	74	80	90	97	103	111	119
	2700	77	87	94	102	110	119	125
	3000	80	90	99	108	117	125	134

### Group-3

		Panel Width [mm]						
		400	500	600	700	800	900	1000
D r o p	1200	65	71	76	80	87	91	97
	1500	71	76	83	88	94	100	107
	1800	74	80	88	96	102	110	117
	2100	77	85	94	100	110	119	125
	2400	80	90	99	108	117	125	134
	2700	85	96	103	114	125	134	145
	3000	88	99	111	122	133	143	154

# PANEL GLIDES

## Group-4

		Panel Width [mm]						
		400	500	600	700	800	900	1000
D r o p	1200	73	79	87	94	100	108	113
	1500	77	87	96	102	111	119	128
	1800	83	94	102	111	122	131	142
	2100	88	100	111	122	133	143	154
	2400	94	107	119	131	143	156	168
	2700	99	113	128	140	154	168	182
	3000	107	120	134	151	165	180	194

## Group-5

		Panel Width [mm]						
		400	500	600	700	800	900	1000
D r o p	1200	79	87	96	103	111	120	130
	1500	85	96	107	114	125	136	145
	1800	91	103	114	128	140	151	163
	2100	99	113	125	140	153	166	179
	2400	107	120	136	151	166	180	197
	2700	113	130	147	163	180	197	214
	3000	120	137	156	174	193	213	230

## Group-6

		Panel Width [mm]						
		400	500	600	700	800	900	1000
D r o p	1200	83	94	102	113	122	131	142
	1500	91	102	114	125	137	148	160
	1800	99	113	128	140	154	168	180
	2100	108	123	137	154	170	186	202
	2400	114	133	151	168	186	203	222
	2700	123	143	163	182	202	222	240
	3000	131	154	176	197	217	239	260