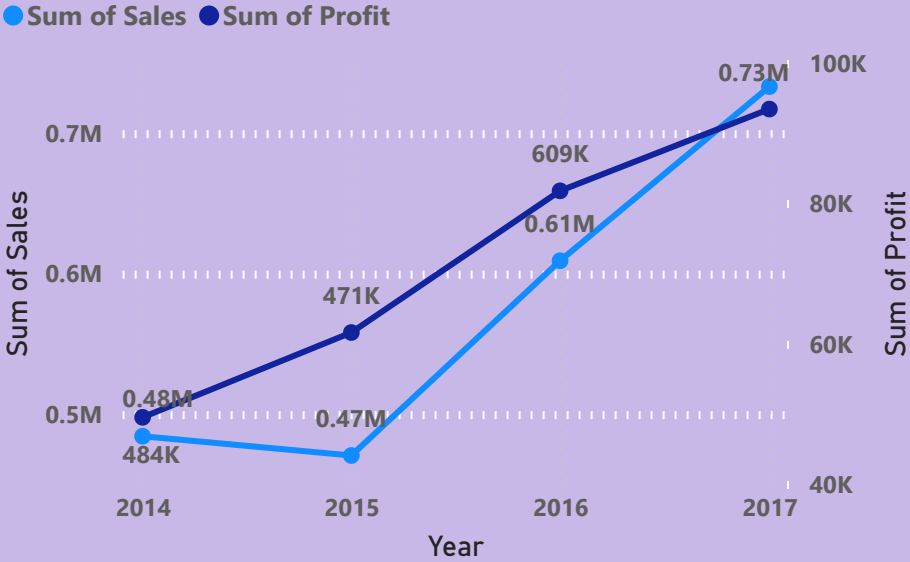
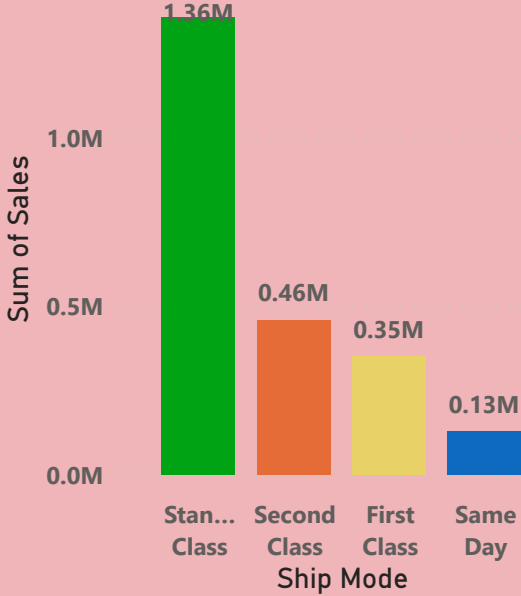




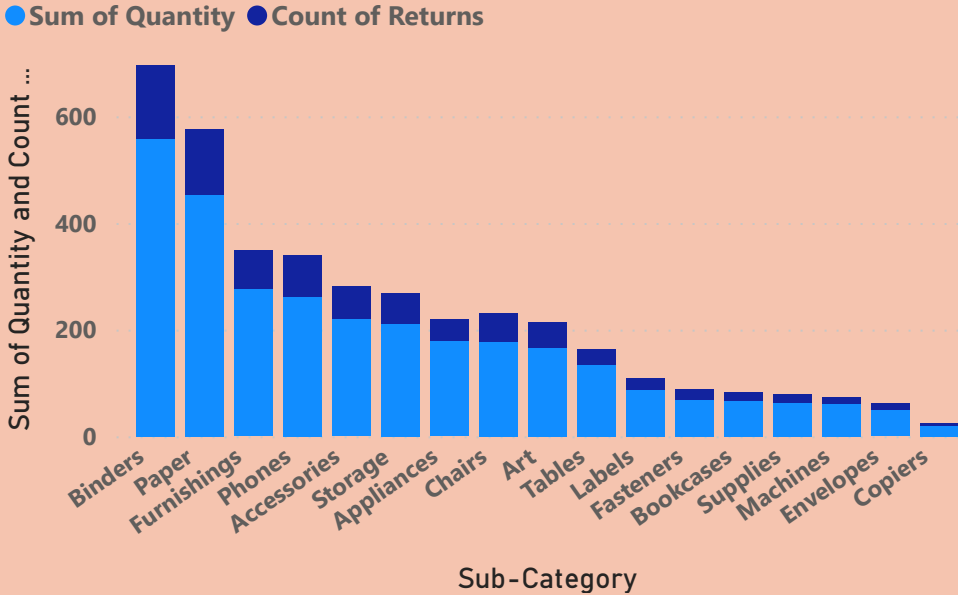
Total Sales and Profit in Years 2014-2017



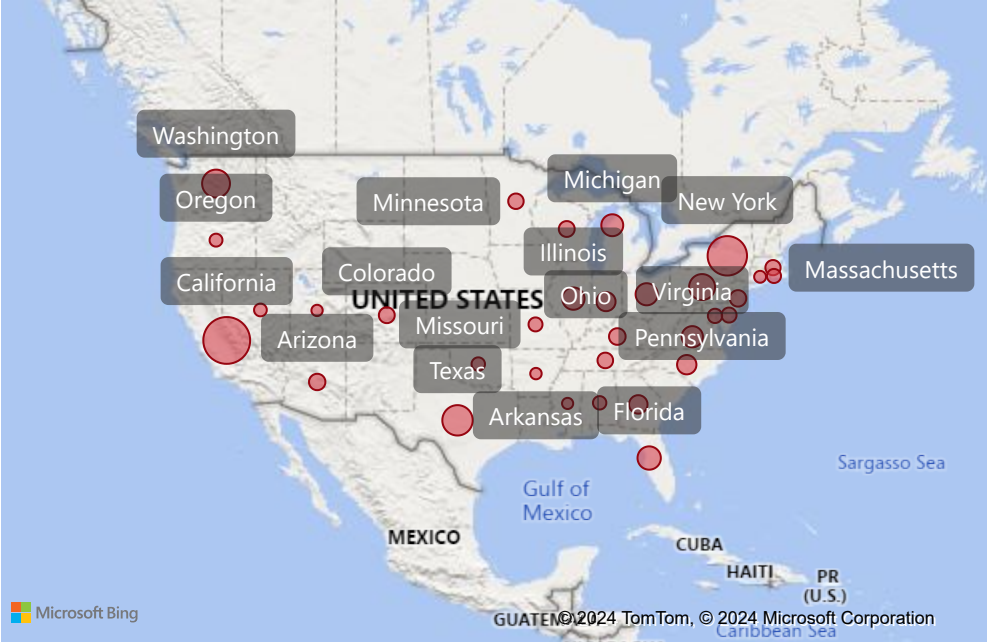
Total Sales by Ship Mode



Total Quantity and Returns under Sub-Categories



Total Sales by State



Total Sales  
2.30M

Total Profit  
286.40K

Quantity sold  
38K

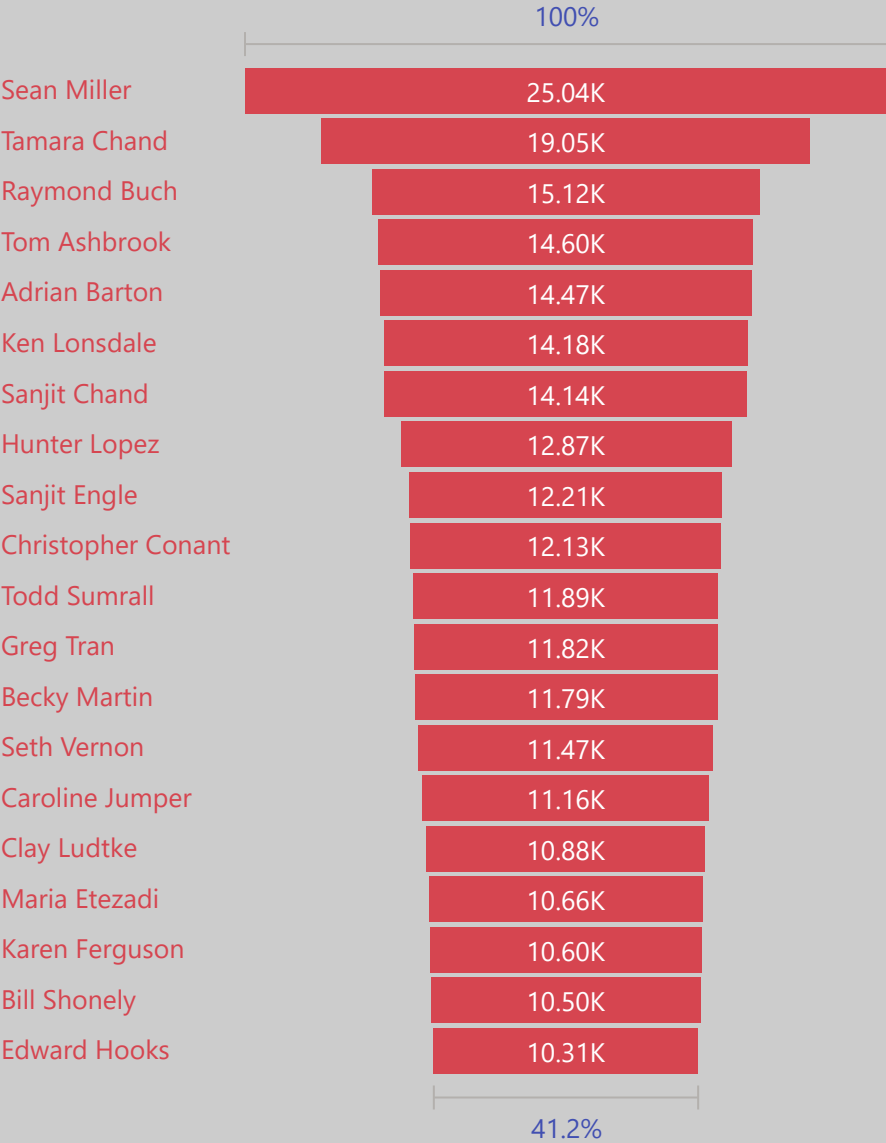
Return Count  
800

Segment	Region
Consumer	Central
Corporate	East
Home Office	South
	West

Category	Sub-Category	Sum of Profit	Sum of Sales	Sales to Profit
Technology	Machines	3,384.76	189,238.63	55.91
Furniture	Chairs	26,590.17	328,449.10	12.35
Office Supplies	Storage	21,278.83	223,843.61	10.52
Technology	Phones	44,515.73	330,007.05	7.41
Furniture	Furnishings	13,059.14	91,705.16	7.02
Office Supplies	Binders	30,221.76	203,412.73	6.73
Office Supplies	Appliances	18,138.01	107,532.16	5.93
Office Supplies	Art	6,527.79	27,118.79	4.15
Technology	Accessories	11,026.64	167,280.22	2.00
Total		286,397.02	2,297,200.86	8.02



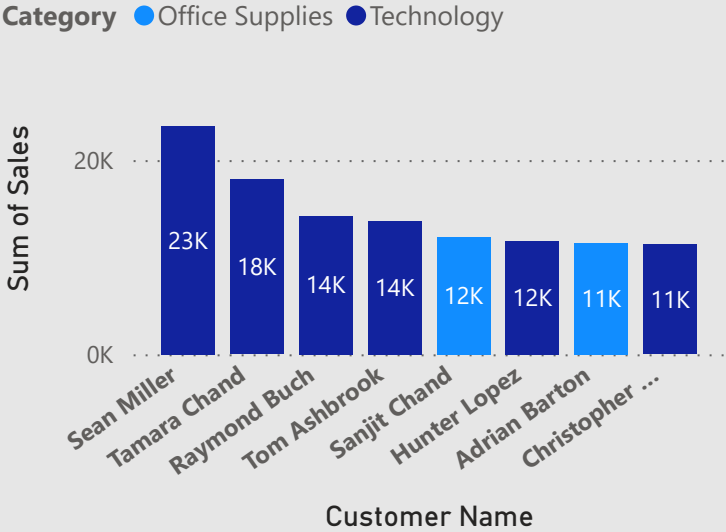
Top Customers with Sales > \$10,000



Top Customers and Products

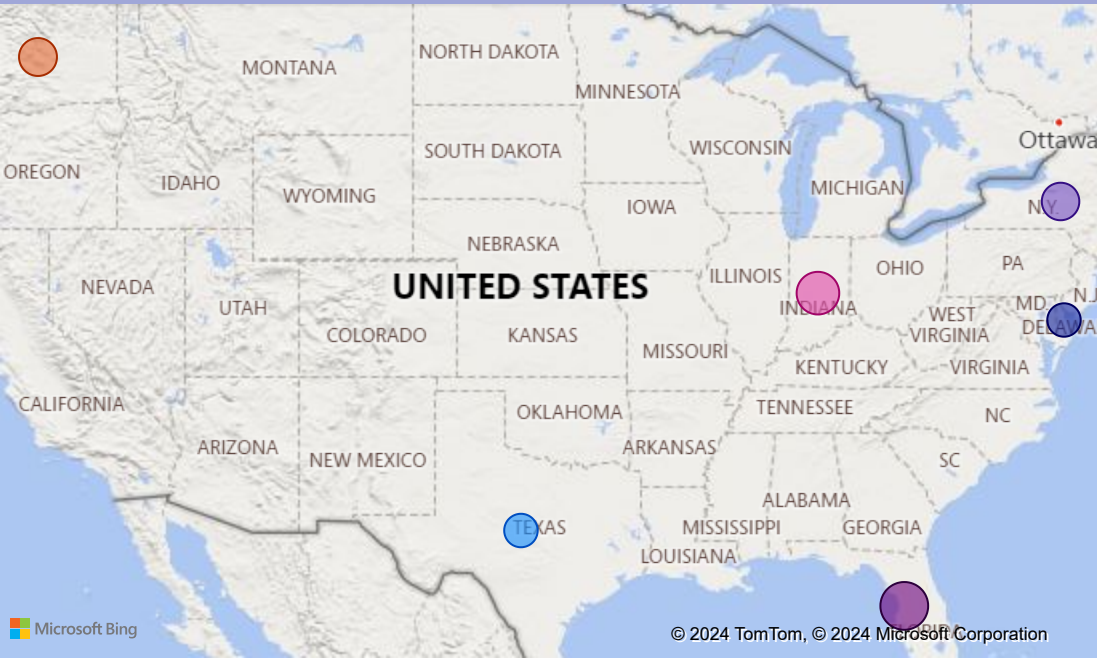
Customer ID	Customer Name	Sum of Sales	Product Name
AB-10105	Adrian Barton	9,892.74	GBC Ibimaster 5
BS-11365	Bill Shonely	9,099.93	3D Systems Cul
HL-15040	Hunter Lopez	10,499.97	Canon imageCL
RB-19360	Raymond Buch	13,999.96	Canon imageCL
SC-20095	Sanjit Chand	9,449.95	Ibico EPK-21 El
SM-20320	Sean Miller	22,638.48	Cisco TelePres
TA-21385	Tom Ashbrook	11,199.97	Canon imageCL
TC-20980	Tamara Chand	17,499.95	Canon imageCL
Total		104,280.95	

Top Customer Sales in Category



Top Customers Distribtuion

Customer Name ● Becky M... ● Hunter ... ● Raymon... ● Sean Mi... ● Tamara ... ● Tom As...



- Segment
- ☐ Consumer
  - ☐ Corporate
  - ☐ Home Office

Total Customers

9994

Total Sales

2.30M