

Introduction:

The dataset "sales_data.csv" is about the Sales data of a company which contains the data of a year(12 months) including details of :

- Order ID
- Product Name
- Category
- City
- Order Date
- Units Sold
- Unit Price
- Total Sales

To analyze data and to find useful insights we used **Pandas** library and **Matplotlib** library.

Analysis & Key findings:

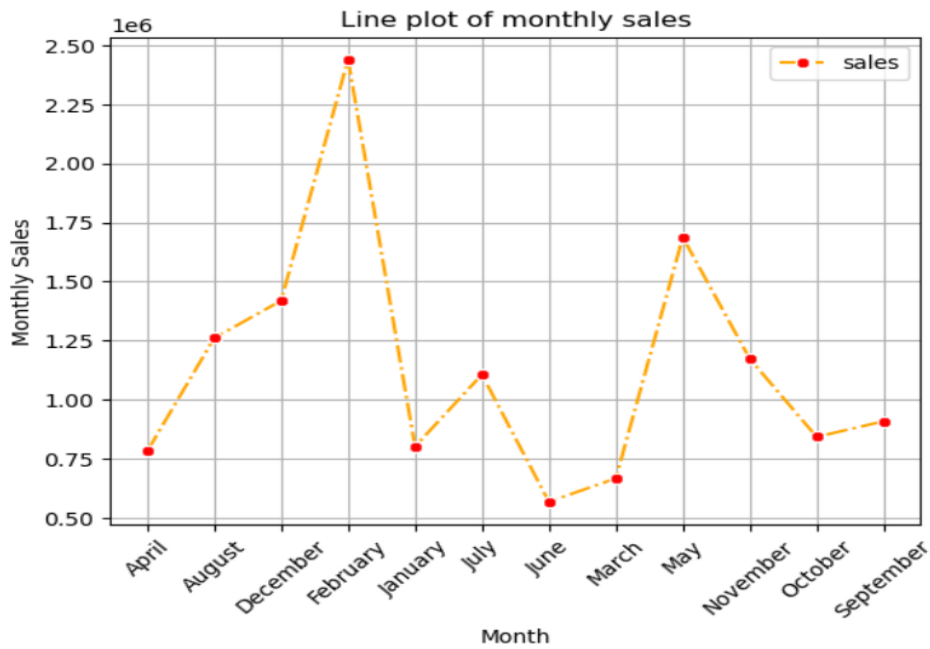
The analysis & key findings include the following:

- The highest sales were in "**April**" month.
- The lowest sales were in "**July , August**" month.
- The **top 3 cities** having highest sales are:
 - Lahore
 - Karachi
 - Faisalabad
- The top product sold is **Laptop**.
- The "**Electronics**" category has top category-wise sales.

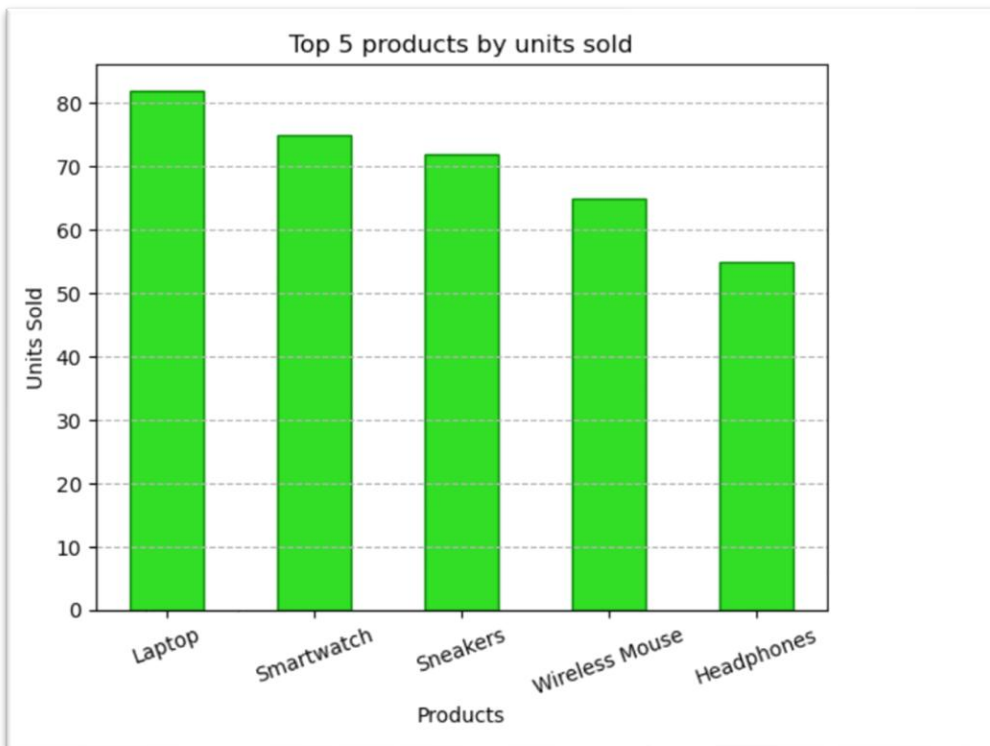
"ShopTrendz" Analysis Report

Visuals:

Line plot of monthly sales

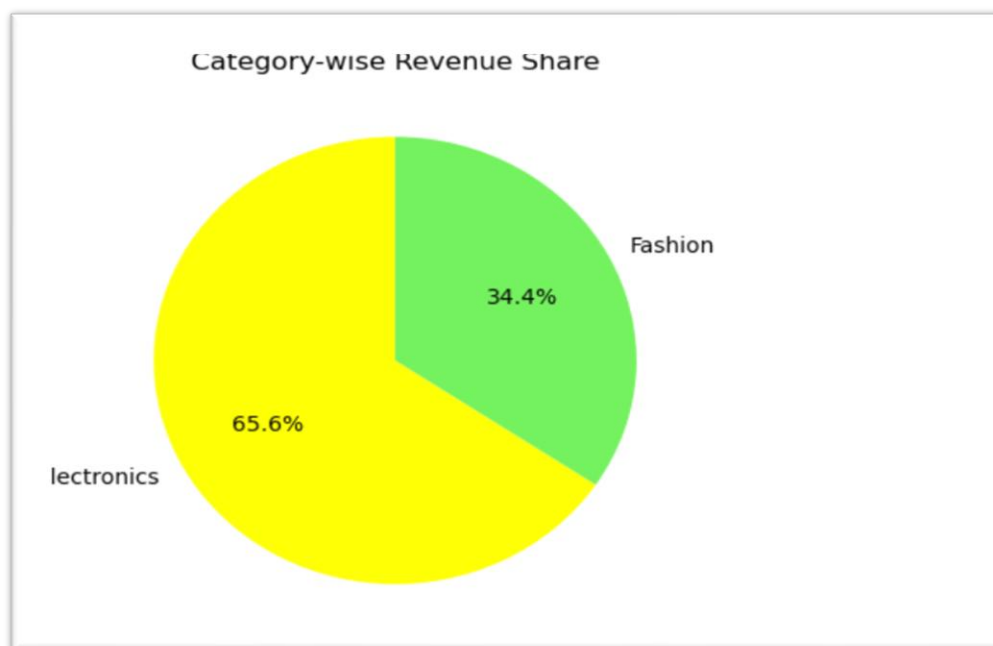


Top 5 products by monthly sales:

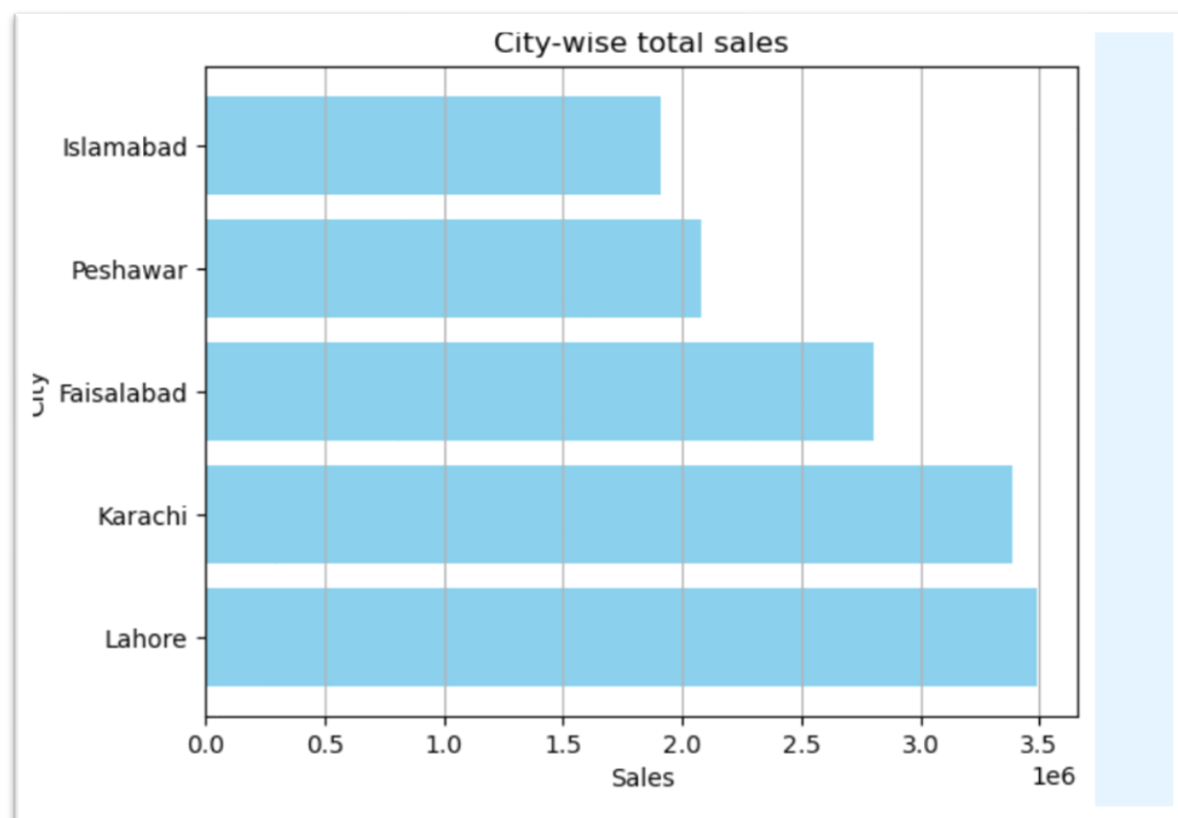


"ShopTrendz" Analysis Report

Category-wise revenue share:



City wise total sales:



Business Suggestions:

- The company should review the products of fashion category and the products with low performance should be either deal by improving quality or discontinue them.
- The company should try to build loyalty programs to retain loyal customers and to repeat purchases.
- It should invest in regions with high performance.
- It should introduce discounts, offers and bundles for:
 - Seasonal promotion
 - Sale in low performing Months
- In low performing regions it should consider following :
 - Introduce special deals
 - Pricing should be considered
 - Analyze customer feedback
 - Fix issues with customer support, service
 - Analyze the region product trends
- It should improve its marketing strategy.
- It should add variations or related products to top-performing categories.

Conclusion

The sales analysis of **Shop Trendz** provided valuable insights into product performance, seasonal trends, and regional contributions. The results highlight that **April was the strongest month for sales**, while **July and August showed weak performance**. Among products, **Laptops emerged as the best-seller**, with **Electronics leading overall category sales**.

Additionally, **Lahore, Karachi, and Faisalabad** contributed the most to revenue.

To sustain growth and improve performance, ShopTrendz should focus on **strengthening customer loyalty, expanding in high-performing regions, and addressing weaknesses in underperforming categories like Fashion**. By implementing **seasonal promotions, loyalty programs, and improved customer support**, the company can increase retention, maximize revenue during low months, and build a more resilient long-term sales strategy.