

Prevalence, associated factors, awareness, treatment and control of hypertension in Surkhet, Mid-we

	Name	Type	Width	Decimals
1	Sex	Numeric	3	0
2	Agecat	Numeric	8	0
3	Marrital	Numeric	3	0
4	Edu4	Numeric	8	0
5	Occupation4	Numeric	8	0
6	Poor	Numeric	8	0
7	Smoking	Numeric	3	0
8	DoseSmoking	Numeric	8	2
9	Tobacco	Numeric	1	0
10	DoseTobacco	Numeric	8	2
11	CurAlcohol	Numeric	1	0
12	Standerddrks	Numeric	2	0
13	ServingsFV	Numeric	8	2
14	InadequateFV	Numeric	8	0
15	SaltGm	Numeric	8	2
16	Highsalt	Numeric	8	0
17	METs	Numeric	8	2
18	PA	Numeric	8	0
19	BPAwareness	Numeric	1	0
20	AntiHTNdrug	Numeric	1	0
21	Sugarmeasure	Numeric	1	0
22	DMAwarness	Numeric	1	0
23	FamilyHxHT	Numeric	1	0
24	BMI	Numeric	8	2
25	BMIcat	Numeric	8	0
26	WC	Numeric	6	1
27	WClevel	Numeric	8	0
28	SBP	Numeric	8	2
29	DBP	Numeric	8	2
30	HTN	Numeric	8	0
31	ControlledBP	Numeric	8	0
32	WeightageA...	Numeric	8	2

































































Prevalence, associated factors, awareness, treatment and control of hypertension in Surkhet, Mid-we

	Label
1	Sex
2	Age category
3	Marriage status
4	Education category 4
5	Four category of occupation
6	Poor (Family income per person < Rs16355)
7	Do you smoke any tobacco products?
8	Total Smoking sticks per week
9	Do you currently use smokeless tobacco products?
10	Total packet/boxe of nonsmoking tobacco per week
11	Alcohol intake in last month
12	When you drink alcohol, how many drinks do you have?
13	Servings of fruit and vegetable intake per day in a week
14	InadequateFV
15	Average amount of salt intake per day (total teaspoon*5.69/2)
16	Salt intake more than or equal ≥ 5 gm per day
17	TotalMETs-minuts-week
18	Level of physical activities
19	Have you been told that you have elevated blood pressure?
20	History of drug intake since two weeks
21	Have you ever had your blood sugar measured?
22	Have you ever been told that you have diabetes?
23	Family history of Hypertension
24	Body Mass Index (Kg/m ²)
25	BMI Category
26	Waist circumference
27	Level of WC (raised or normal)
28	Mean SBP of two readings
29	Mean DBP of two readings
30	HTN either raised SBP or DBP or history of drug intake
31	Blood pressure status of participants
32	Weightage (Asian standard population) for age and sex

Prevalence, associated factors, awareness, treatment and control of hypertension in Surkhet, Mid-we

	Values	Missing	Columns	Align
1	{1, Male}...	None	4	Right
2	{1, 30-39 years}...	None	10	Right
3	{1, Unmarried}...	None	8	Right
4	{1, Illiterate/ Informal education}...	None	10	Right
5	{1, Job or Self employed}...	None	13	Right
6	{0, Above poverty line (16355)}...	None	10	Right
7	{1, Yes}...	None	9	Right
8	None	None	13	Right
9	{1, Yes}...	None	7	Right
10	None	None	13	Right
11	{1, Yes}...	None	8	Right
12	None	None	6	Right
13	None	None	12	Right
14	{0, >5 servings per day}...	None	14	Right
15	None	None	10	Right
16	None	None	10	Right
17	None	None	10	Right
18	{0, Low level of physical activities}...	None	10	Right
19	{0, No}...	None	7	Right
20	{0, No}...	None	7	Right
21	{1, Yes}...	None	7	Right
22	{1, Yes}...	None	6	Right
23	{1, Yes}...	None	6	Right
24	None	None	10	Right
25	None	None	10	Right
26	None	None	8	Right
27	{0, Normal}...	None	10	Right
28	None	None	7	Right
29	None	None	9	Right
30	{0, Normal}...	None	10	Right
31	{0, Not controlled (> or = 140/90 mm Hg)}...	None	7	Right
32	None	None	18	Right

Prevalence, associated factors, awareness, treatment and control of hypertension in Surkhet, Mid-we

	Measure	Role
1	 Nominal	 Input
2	 Nominal	 Input
3	 Nominal	 Input
4	 Nominal	 Input
5	 Nominal	 Input
6	 Nominal	 Input
7	 Nominal	 Input
8	 Nominal	 Input
9	 Nominal	 Input
10	 Nominal	 Input
11	 Nominal	 Input
12	 Nominal	 Input
13	 Scale	 Input
14	 Nominal	 Input
15	 Scale	 Input
16	 Nominal	 Input
17	 Scale	 Input
18	 Nominal	 Input
19	 Nominal	 Input
20	 Nominal	 Input
21	 Nominal	 Input
22	 Nominal	 Input
23	 Nominal	 Input
24	 Scale	 Input
25	 Nominal	 Input
26	 Scale	 Input
27	 Nominal	 Input
28	 Scale	 Input
29	 Scale	 Input
30	 Nominal	 Input
31	 Nominal	 Input
32	 Scale	 Input