

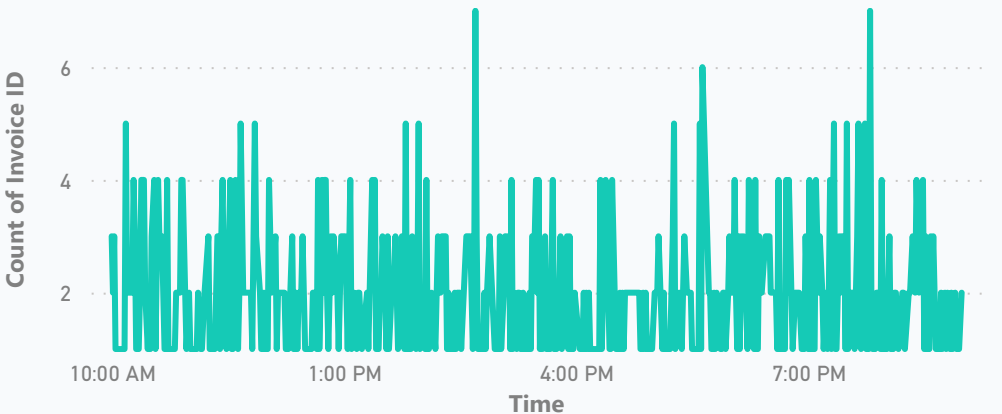
Supermarket Sales Dashboard

By: Ali Housein - 14/09/2022

Sales According to the Branches

Branch	City	Average of Rating	Number of Operations	Total Revenue	Gross Income
C	Naypyitaw	7.07	328	110,568.71	5,265.18
A	Yangon	7.03	340	106,200.37	5,057.16
B	Mandalay	6.82	332	106,197.67	5,057.03
Total		6.97	1000	322,966.75	15,379.37

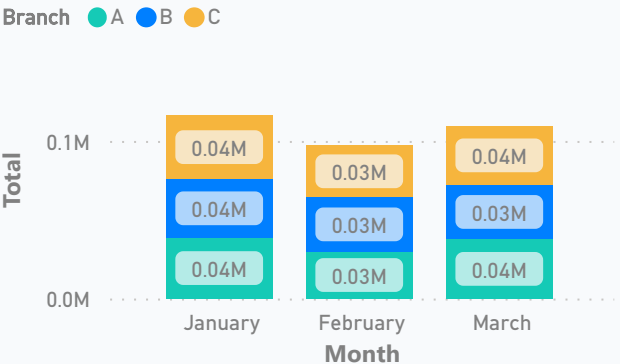
Number of Invoices During the Day




Sales According to the Product Categories

Product line	Number of Sold Product	Total Revenue	Gross Income
Electronic accessories	971	54,337.53	2,587.50
Fashion accessories	902	54,305.90	2,586.00
Food and beverages	952	56,144.84	2,673.56
Health and beauty	854	49,193.74	2,342.56
Home and lifestyle	911	53,861.91	2,564.85
Sports and travel	920	55,122.83	2,624.90
Total	5510	322,966.75	15,379.37

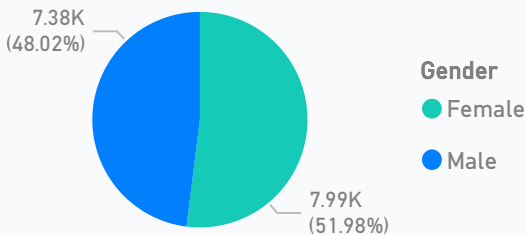
Branches' Total Revenue by Month



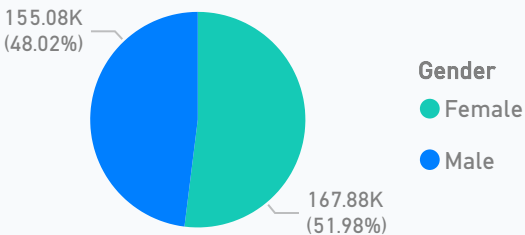
Branches' Gross Income by Month



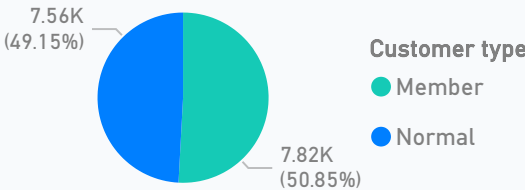
Gross Income by Gender



Total Revenues by Gender



Gross Income by Customer Type (Member & Normal)



Total Revenues by Customer Type (Member & Normal)

