






















































Ali Lab Alteryx 3 Report













































2023-11-13 19:42:47



company_ symbol	Last_ price	Avg_company_name price	sector_name	Num	Num_of_ share	0	447
1010	30	28Riyad Bank	Banks	448	15	30	
1020	17	18Bank Aljazira	Banks	448	26	17	
1030	16	16Saudi Investment Bank	Banks	448	28	16	
1050	36	36Banque Saudi Fransi	Banks	448	13	36	
1060	34	34Saudi British Bank	Banks	448	13	34	
1080	26	26Arab National Bank	Banks	448	17	26	
1111	142	150Saudi Tadawul Group Holding Co.	Diversified Financials	448	3	142	
1120	74	75Al Rajhi Bank	Banks	448	6	74	
1140	38	39Bank Albilad	Banks	448	12	38	
1150	30	30Alinma Bank	Banks	448	15	30	
1180	46	47The Saudi National Bank	Banks	448	10	46	
1182	15	15Amlak International Finance Co.	Banks	448	30	15	
1183	20	20Saudi Home Loans Co.	Banks	448	22	20	
1201	8	9Takween Advanced Industries Co.	Materials	448	57	8	
1202	31	31Middle East Paper Co.	Materials	448	14	31	
1210	35	35Basic Chemical Industries Co.	Materials	448	13	35	
1211	63	66Saudi Arabian Mining Co.	Materials	448	7	63	
1212	57	56Astra Industrial Group	Capital Goods	448	8	57	
1213	44	43Naseej International Trading Co.	Consumer Durables & Apparel	448	10	44	
1214	18	19Al Hassan Ghazi Ibrahim Shaker Co.	Retailing	448	25	18	
1301	24	25United Wire Factories Co.	Materials	448	18	24	
1302	27	29Bawan Co.	Capital Goods	448	17	27	
1303	32	29Electrical Industries Co.	Capital Goods	448	14	32	
1304	21	22Al Yamamah Steel Industries Co.	Materials	448	21	21	
1320	20	20Saudi Steel Pipe Co.	Materials	448	23	20	
1321	48	47East Pipes Integrated Company for Industry	Materials	448	9	48	
1322	72	73Almasane Alkobra Mining Co.	Materials	448	6	72	
1810	21	19Seera Group Holding	Consumer Services	448	21	21	
1820	25	24Abdulmohsen Alhokair Group for Tourism and Development	Consumer Services	448	18	25	
1830	97	92Leejam Sports Co.	Consumer Services	448	5	97	
1831	57	56Maharah Human Resources Co.	Commercial & Professional Svc	448	8	57	
1832	34	33Sadr Logistics Co.	Commercial & Professional Svc	448	13	34	
2001	24	25Methanol Chemicals Co.	Materials	448	19	24	
2010	90	91Saudi Basic Industries Corp.	Materials	448	5	90	
2020	137	131SABIC Agri-Nutrients Co.	Materials	448	3	137	
2030	78	79Saudi Arabia Refineries Co.	Energy	448	6	78	
2040	30	30Saudi Ceramic Co.	Capital Goods	448	15	30	
2050	27	28Savola Group	Food & Beverages	448	17	27	
2060	12	12National Industrialization Co.	Materials	448	39	12	
2070	24	23Saudi Pharmaceutical Industries and Medical Appliances Corp.	Pharma, Biotech & Life Science	448	18	24	
2080	56	53National Gas and Industrialization Co.	Utilities	448	8	56	
2081	132	138Alkhorayef Water and Power Technologies Co.	Utilities	448	3	132	
2082	139	141ACWA POWER Co.	Utilities	448	3	139	
2083	49	50The Power and Water Utility Company for Jubail and Yanbu	Utilities	448	9	49	
2090	22	22National Gypsum Co.	Materials	448	21	22	
2100	32	31Wafrah for Industry and Development Co.	Food & Beverages	448	14	32	
2110	57	57Saudi Cable Co.	Capital Goods	448	8	57	
2120	24	24Saudi Advanced Industries Co.	Diversified Financials	448	19	24	
2130	10	11Saudi Industrial Development Co.	Consumer Durables & Apparel	448	43	10	

company_ symbol	Last_ price	Avg_company_name price	sector_name	Num	Num_of_ share ⁰	447
2140	16	15AYYAN Investment Co.	Health Care Equipment & Svc	448	29 	
2150	32	33The National Company for Glass Industries	Materials	448	14 	
2160	39	39Saudi Arabian Amiantit Co.	Capital Goods	448	11 	
2170	36	37Alujain Corp.	Materials	448	12 	
2180	38	37Filing and Packing Materials Manufacturing Co.	Materials	448	12 	
2190	27	25Saudi Industrial Services Co.	Transportation	448	17 	
2200	39	40Arabian Pipes Co.	Materials	448	11 	
2210	32	32Nama Chemicals Co.	Materials	448	14 	
2220	17	18National Metal Manufacturing and Casting Co.	Materials	448	26 	
2222	32	32Saudi Arabian Oil Co.	Energy	448	14 	
2223	104	104Saudi Aramco Base Oil Co.	Materials	448	4 	
2230	29	28Saudi Chemical Co.	Health Care Equipment & Svc	448	15 	
2240	16	16Zamil Industrial Investment Co.	Materials	448	28 	
2250	23	23Saudi Industrial Investment Group	Materials	448	19 	
2270	240	239Saudia Dairy and Foodstuff Co.	Food & Beverages	448	2 	
2280	54	54Almarai Co.	Food & Beverages	448	8 	
2281	121	121Tammiah Food Co.	Food & Beverages	448	4 	
2282	64	64Naqi Water Co.	Food & Beverages	448	7 	
2290	42	42Yanbu National Petrochemical Co.	Materials	448	11 	
2300	27	26Saudi Paper Manufacturing Co.	Materials	448	17 	
2310	36	35Sahara International Petrochemical Co.	Materials	448	13 	
2320	22	22Al-Babtain Power and Telecommunication Co.	Capital Goods	448	21 	
2330	48	47Advanced Petrochemical Co.	Materials	448	9 	
2340	17	17Al Abdullatif Industrial Investment Co.	Consumer Durables & Apparel	448	26 	
2350	12	12Saudi Kayan Petrochemical Co.	Materials	448	38 	
2360	39	40Saudi Vitrified Clay Pipes Co.	Capital Goods	448	12 	
2370	10	10Middle East Specialized Cables Co.	Capital Goods	448	45 	
2380	10	11Rabigh Refining and Petrochemical Co.	Energy	448	46 	
2381	141	140Arabian Drilling Co.	Energy	448	3 	
3001	11	11Hail Cement Co.	Materials	448	40 	
3002	13	13Najran Cement Co.	Materials	448	35 	
3003	21	21City Cement Co.	Materials	448	21 	
3004	11	11Northern Region Cement Co.	Materials	448	41 	
3005	16	16Umm Al-Qura Cement Co.	Materials	448	29 	
3007	32	33Zahrat Al Waha for Trading Co.	Materials	448	14 	
3008	45	51Al Kathiri Holding Co.	Materials	448	10 	
3010	35	35Arabian Cement Co.	Materials	448	13 	
3020	30	30Yamama Cement Co.	Materials	448	15 	
3030	54	53Saudi Cement Co.	Materials	448	8 	
3040	66	67Qassim Cement Co.	Materials	448	7 	
3050	50	50Southern Province Cement Co.	Materials	448	9 	
3060	34	35Yanbu Cement Co.	Materials	448	13 	
3080	40	42Eastern Province Cement Co.	Materials	448	11 	
3090	15	15Tabuk Cement Co.	Materials	448	30 	
3091	13	13Al Jouf Cement Co.	Materials	448	35 	
4001	118	111Abdullah Al Othaim Markets Co.	Food & Staples Retailing	448	4 	
4002	200	193Mouwasat Medical Services Co.	Health Care Equipment & Svc	448	2 	
4003	74	77United Electronics Co.	Retailing	448	6 	
4004	144	144Dallah Healthcare Co.	Health Care Equipment & Svc	448	3 	
4005	80	78National Medical Care Co.	Health Care Equipment & Svc	448	6 	
4006	22	21Saudi Marketing Co.	Food & Staples Retailing	448	20 	
4007	47	48Al Hammadi Holding	Health Care Equipment & Svc	448	10	
4008	28	29Saudi Company for Hardware	Retailing	448	16	

company_ symbol	Last_ price	Avg_company_name price	sector_name	Num	Num_of_ share ⁰	447
4009	35	31Middle East Healthcare Co.	Health Care Equipment & Svc	448	13 	35
4010	23	23Dur Hospitality Co.	Consumer Services	448	19 	23
4011	12	13Lazurde Company for Jewelry	Consumer Durables & Apparel	448	36 	12
4012	36	36Thob Al Aseel Co.	Consumer Durables & Apparel	448	12 	36
4013	264	239Dr. Sulaiman Al Habib Medical Services Group	Health Care Equipment & Svc	448	2 	264
4014	67	65Scientific and Medical Equipment House Co.	Health Care Equipment & Svc	448	7 	67
4020	12	12Saudi Real Estate Co.	Real Estate Mgmt & Dev't	448	37 	12
4030	32	28National Shipping Company of Saudi Arabia	Energy	448	14 	32
4031	22	22Saudi Ground Services Co.	Transportation	448	21 	22
4040	18	17Saudi Public Transport Co.	Transportation	448	25 	18
4050	34	35Saudi Automotive Services Co.	Retailing	448	13 	34
4051	60	60Baazeem Trading Co.	Retailing	448	7 	60
4061	20	21Anaam International Holding Group	Food & Staples Retailing	448	22 	20
4070	70	76Tihama Advertising and Public Relations Co.	Media and Entertainment	448	6 	70
4071	116	111Arabian Contracting Services Co.	Media and Entertainment	448	4 	116
4080	10	10Sinad Holding Co.	Diversified Financials	448	45 	10
4081	18	18Nayifat Finance Co.	Diversified Financials	448	25 	18
4090	28	27Taiba Investments Co.	Real Estate Mgmt & Dev't	448	16 	28
4100	70	66Makkah Construction and Development Co.	Real Estate Mgmt & Dev't	448	6 	70
4110	21	23Batic Investments and Logistics Co.	Transportation	448	21 	21
4130	13	13Al-Baha Investment and Development Co.	Diversified Financials	448	36 	13
4140	32	31Saudi Industrial Export Co.	Capital Goods	448	14 	32
4141	72	72Al-Omran Industrial Trading Co.	Capital Goods	448	6 	72
4142	50	46Riyadh Cables Group Co.	Capital Goods	448	9 	50
4150	19	19Arriyadh Development Co.	Real Estate Mgmt & Dev't	448	24 	19
4160	49	14Thimar Development Holding Co.	Food & Staples Retailing	448	9 	49
4161	55	57BinDawood Holding Co.	Food & Staples Retailing	448	8 	55
4162	58	59Almunajem Foods Co.	Food & Staples Retailing	448	8 	58
4163	74	75Aldawaa Medical Services Co.	Food & Staples Retailing	448	6 	74
4164	182	182Nahdi Medical Co.	Food & Staples Retailing	448	2 	182
4170	15	15Tourism Enterprise Co.	Consumer Services	448	30 	15
4180	29	30Fitaihi Holding Group	Consumer Durables & Apparel	448	16 	29
4190	151	147Jarir Marketing Co.	Retailing	448	3 	151
4191	28	27Abdullah Saad Mohammed Abo Moati for Bookstores Co.	Retailing	448	16 	28
4192	83	92AlSaif Stores for Development and Investment Co.	Retailing	448	5 	83
4200	88	85Aldrees Petroleum and Transport Services Co.	Energy	448	5 	88
4210	187	188Saudi Research and Media Group	Media and Entertainment	448	2 	187
4220	7	8Emaar The Economic City	Real Estate Mgmt & Dev't	448	60 	7
4230	26	26Red Sea International Co.	Real Estate Mgmt & Dev't	448	17 	26
4240	15	16Fawaz Abdulaziz Alhokair Co.	Retailing	448	30 	15
4250	20	19Jabal Omar Development Co.	Real Estate Mgmt & Dev't	448	22 	20
4260	57	54United International Transportation Co.	Transportation	448	8 	57
4261	78	74Theeb Rent a Car Co.	Transportation	448	6 	78
4270	17	17Saudi Printing and Packaging Co.	Commercial & Professional Svc	448	27 	17
4280	8	8Kingdom Holding Co.	Diversified Financials	448	57 	8
4290	17	16Alkhaleej Training and Education Co.	Consumer Services	448	27 	17
4291	94	90National Company for Learning and Education	Consumer Services	448	5 	94
4292	62	55Ataa Educational Co.	Consumer Services	448	7 	62
4300	15	14Dar Alarkan Real Estate Development Co.	Real Estate Mgmt & Dev't	448	30 	15
4310	14	12Knowledge Economic City	Real Estate Mgmt & Dev't	448	32	14
4320	17	17Alandalus Property Co.	Real Estate Mgmt & Dev't	448	27	17
4321	20	20Arabian Centres Co.	Real Estate Mgmt & Dev't	448	23	20

company_ symbol	Last_ price	Avg_company_name price	sector_name	Num	Num_of ⁰ share	447
4322	119	124Retal Urban Development Co.	Real Estate Mgmt & Dev't	448	4	 119
4330	9	9Riyad REIT Fund	REITs	448	49	 9
4331	15	16AlJazira REIT	REITs	448	29	 15
4332	6	7Jadwa REIT Al Haramain Fund	REITs	448	69	 6
4333	10	11Taleem REIT Fund	REITs	448	43	 10
4334	8	9AL Maather REIT Fund	REITs	448	53	 8
4335	8	8Musharaka REIT Fund	REITs	448	59	 8
4336	7	7Mulkia Gulf Real Estate REIT	REITs	448	61	 7
4337	5	6SICO Saudi REIT Fund	REITs	448	82	 5
4338	9	10AlAhli REIT Fund 1	REITs	448	48	 9
4339	10	10Derayah REIT Fund	REITs	448	45	 10
4340	10	10Al Rajhi REIT Fund	REITs	448	47	 10
4342	12	12Jadwa REIT Saudi Fund	REITs	448	36	 12
4344	10	10SEDCO Capital REIT Fund	REITs	448	44	 10
4345	5	5Alinma Retail REIT Fund	REITs	448	93	 5
4346	5	5MEFIC REIT Fund	REITs	448	93	 5
4347	9	9Bonyan REIT Fund	REITs	448	49	 9
4348	7	7Alkhabeer REIT Fund	REITs	448	66	 7
5110	23	22Saudi Electricity Co.	Utilities	448	20	 23
6001	52	54Halwani Bros. Co.	Food & Beverages	448	9	 52
6002	32	35Herfy Food Services Co.	Consumer Services	448	14	 32
6004	82	80Saudi Airlines Catering Co.	Commercial & Professional Svc	448	5	 82
6010	26	24National Agricultural Development Co.	Food & Beverages	448	17	 26
6012	26	24Raydan Food Co.	Consumer Services	448	18	 26
6013	152	158Development Works Food Co.	Consumer Services	448	3	 152
6014	151	152Alamar Foods Co.	Consumer Services	448	3	 151
6015	4	4Americana Restaurants International PLC	Consumer Services	448	120	 4
6020	24	24Al Gassim Investment Holding Co.	Food & Beverages	448	19	 24
6040	17	17Tabuk Agricultural Development Co.	Food & Beverages	448	27	 17
6050	26	27Saudi Fisheries Co.	Food & Beverages	448	17	 26
6060	56	57Ash-Sharqiyah Development Co.	Food & Beverages	448	8	 56
6070	49	50Al-Jouf Agricultural Development Co.	Food & Beverages	448	9	 49
6090	13	13Jazan Energy and Development Co.	Food & Beverages	448	34	 13
7010	38	36Saudi Telecom Co.	Telecommunication Services	448	12	 38
7020	40	37Etihad Etisalat Co.	Telecommunication Services	448	11	 40
7030	11	11Mobile Telecommunication Company Saudi Arabia	Telecommunication Services	448	42	 11
7040	59	62Etihad Atheeb Telecommunication Co.	Telecommunication Services	448	8	 59
7200	112	100Al Moammar Information Systems Co.	Software & Services	448	4	 112
7201	71	68Arab Sea Information System Co.	Software & Services	448	6	 71
7202	243	245Arabian Internet and Communications Services Co.	Software & Services	448	2	 243
7203	426	386Elm Co.	Software & Services	448	1	 426
7204	192	172Perfect Presentation for Commercial Services Co.	Software & Services	448	2	 192
8010	95	93The Company for Cooperative Insurance	Insurance	448	5	 95
8012	16	17Aljazira Takaful Taawuni Co.	Insurance	448	28	 16
8020	13	13Malath Cooperative Insurance Co.	Insurance	448	35	 13
8030	8	9The Mediterranean and Gulf Insurance and Reinsurance Co.	Insurance	448	57	 8
8040	14	15Allianz Saudi Fransi Cooperative Insurance Co.	Insurance	448	32	 14
8050	15	15Salama Cooperative Insurance Co.	Insurance	448	30	 15
8060	13	14Walaa Cooperative Insurance Co.	Insurance	448	34	 13
8070	16	16Arabian Shield Cooperative Insurance Co.	Insurance	448	29	 16
8100	12	12Saudi Arabian Cooperative Insurance Co.	Insurance	448	39	 12
8120	9	9Gulf Union Alahlia Cooperative Insurance Co.	Insurance	448	52	 9
8150	11	11Allied Cooperative Insurance Group	Insurance	448	42	 11

company_ symbol	Last_ price	Avg_company_name price	sector_name	Num	Num_of_ share	0	447
8160	11	11Arabia Insurance Cooperative Co.	Insurance	448	41	11	
8170	17	17Al-Etihad Cooperative Insurance Co.	Insurance	448	26	17	
8180	15	16Al Sagr Cooperative Insurance Co.	Insurance	448	31	15	
8190	8	8United Cooperative Assurance Co.	Insurance	448	58	8	
8200	15	16Saudi Reinsurance Co.	Insurance	448	31	15	
8210	154	156Bupa Arabia for Cooperative Insurance Co.	Insurance	448	3	154	
8230	97	100Al-Rajhi Company for Cooperative Insurance	Insurance	448	5	97	
8240	16	17CHUBB Arabia Cooperative Insurance Co.	Insurance	448	27	16	
8250	29	28Gulf Insurance Group	Insurance	448	16	29	
8260	8	8Gulf General Cooperative Insurance Co.	Insurance	448	58	8	
8270	17	18Buruj Cooperative Insurance Co.	Insurance	448	27	17	
8280	12	13Al Alamiya for Cooperative Insurance Co.	Insurance	448	37	12	
8300	16	16Wataniya Insurance Co.	Insurance	448	28	16	
8310	9	10Amana Cooperative Insurance Co.	Insurance	448	47	9	
8311	9	10Saudi Enaya Cooperative Insurance Co.	Insurance	448	48	9	
8312	15	15Alinma Tokio Marine Co.	Insurance	448	31	15	