

Welcome to the AUSTINTEL Real Estate Insights Tool!

In this tool, you will find a variety of views to help you evaluate current listings in the Austin, Texas area. Please use the buttons to the right to navigate these views and have fun exploring!



Summary View: An overview of current properties available in Austin, Texas, including metrics around pricing, living area size, and lot size.



Location View: An interactive map to help you find the right properties for your search. Hover on any property to learn more and filter to discover more.



School View: Evaluate Austin, Texas properties based on nearby schools and find communities in the area that fit your family's education preferences.



Summary View: An overview of current properties available in Austin, Texas, including metrics around pricing, living area size, and lot size.

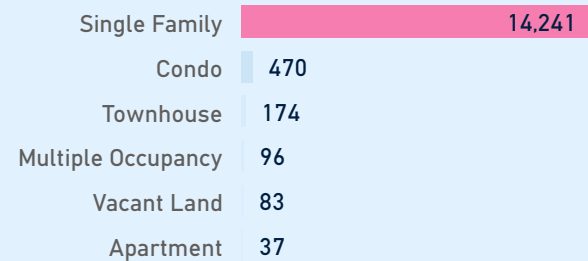
Views

Asustin Housing Data Insights : Summary

Property Count	Median Home Price	Median Living Area (SqFT)	Median Lot Area (SqFT)
15,171	\$405,000	1,975	8,276
	Avg. Home Price: \$512,768 Most Expensive Home: \$13,500,000 Least Expensive Home: \$5,500	Avg. Living Area(SqFt): 2.21K Largest Living Area: 109K Smallest Living Area: 300	Avg. Lot Size(SqFt): 119K Largest Lot: 2bn Smallest Lot: 100

of Properties Available by Home Type

Count of homeType 0.01K 2.97K 5.94K

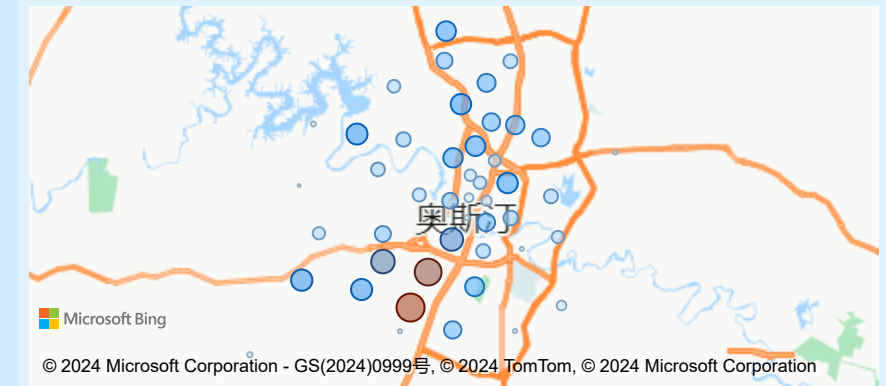


Differences Between Median & AVG Home Price by Type

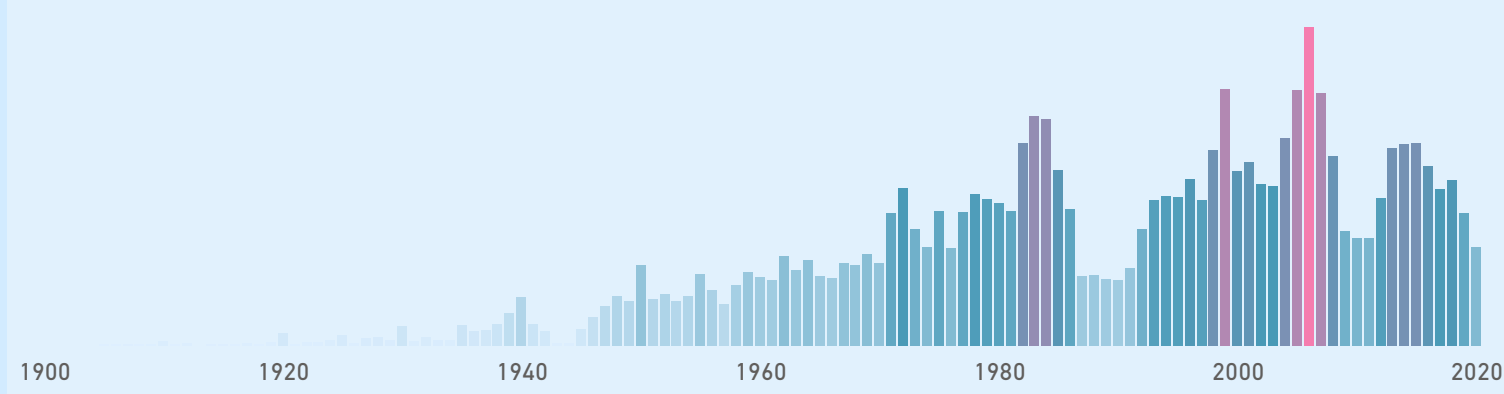
Median Home Price Average House Price



of Properties by Zipcode

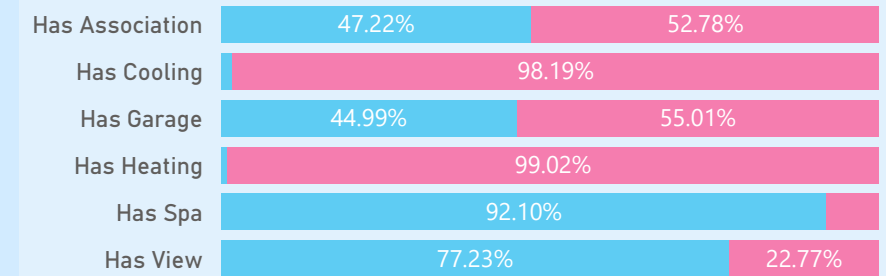


of Properties Available by Built Year



% of Properties Available by Features

Value No Yes



Filter Panel

