

[← View all templates](#)

Simple Cloud Foundry toolchain (v2)

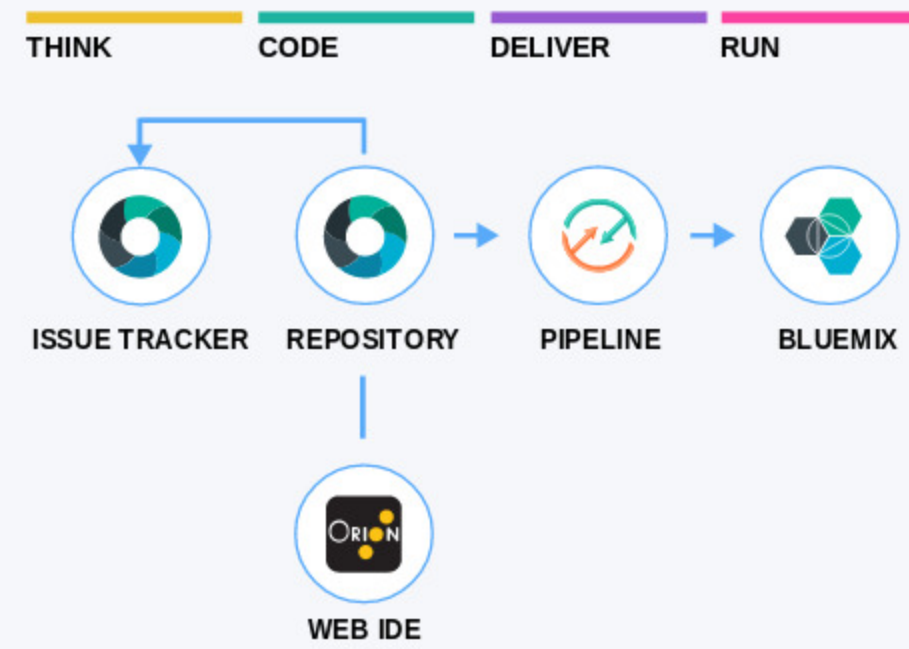
With this toolchain, you can develop and deploy a Cloud Foundry application. By default, the toolchain clones a sample Node.js "Hello World" app into an IBM hosted Git repo, which you can then modify. This toolchain is preconfigured for continuous delivery, source control, issue tracking, and online editing.

The toolchain uses tools that are part of the Continuous Delivery service. If an instance of that service isn't already in your organization, when you click **Create**, it is automatically added at no cost to you. For more information and terms, see the [Bluemix catalog](#).

To get started, click **Create**.

TEMPLATE INFO

GIT URL <https://github.com/open-toolchain>
GIT BRANCH [master](#)




Organization


Abschlussarbeit


Toolchain Name

GenAppBackend

Tool Integrations


Git Repos and
Issue Tracking


Eclipse Orion Web
IDE


Delivery Pipeline

Git repos and issue tracking hosted by IBM and built on GitLab Community Edition.

Repository type:

New

Create an empty repository.

New repository name:

GenAppBackend

- ☒ Make this repository private
- ☒ Enable issues
- ☒ Track deployment of code changes

[Create](#)