



# Inventory Management Analysis

Data Updated as on : 31-Dec-24

Stock Overview

Supplier Performance

Geographic Insights

Year

2024

Country

All

Stock\_Level

All

Category

All

Product\_Name

All

Warehouse\_Loc...

All



Total Stock Quantity

1.3M



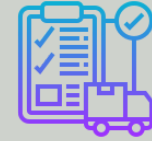
Restock Min\_Order

3092



Total Costs

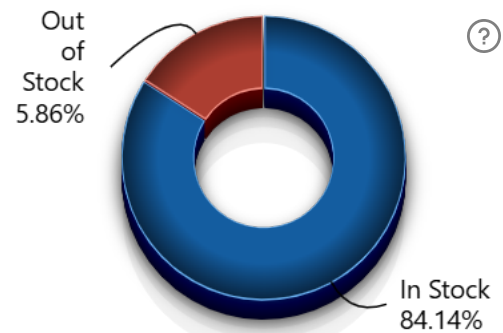
631.27M



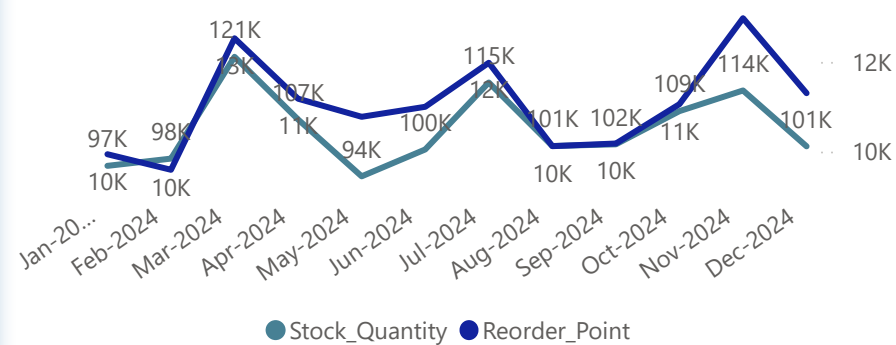
Total Min\_Order

67K

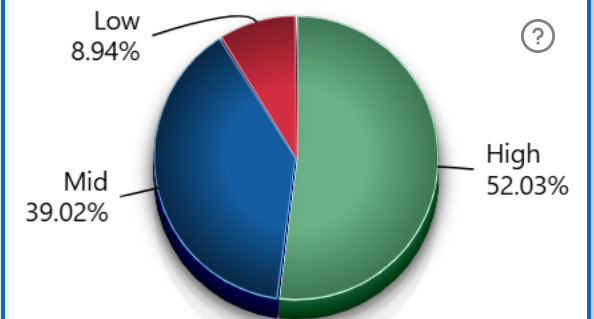
% Stock by Status



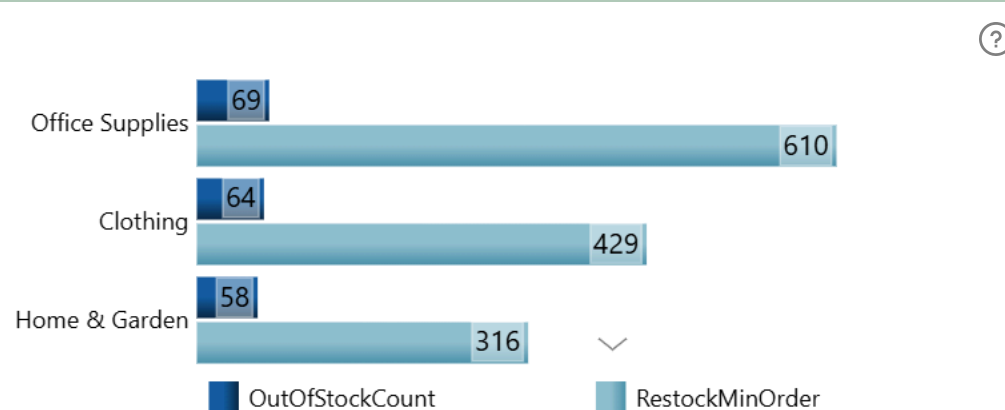
Stock\_Quantity vs Reorder\_Points



Total Stock\_Quantity by Stock\_Level



OutOfStockCount vs RestockMinOrder by Category



AvgDaysSinceRestock \_OutOfStock by Category





# Supplier Performance & Geographic Insights

Data Updated as on : 18-Mar-25

Stock Overview

Supplier Performance

Geographic Insights

Year

All

Country

All

Stock\_Level

All

Category

All

Product\_Name

All

Warehouse\_Location

All



Total Warehouse

989



Total Products

5000



Out of Stock Products

774



Low Stock Products

1491

## No. of Products Supplied by Supplier

Back Zoom-out Lin ?

SUP045 120

SUP025 117

SUP032 116

SUP023 115

## Total Suppliers by Category

Back Zoom-out Lin ?

Home & Garden 760

Office Supplies 757

Books 754

Toys 697

## No. of Suppliers by Country

Back Zoom-out Lin ?

Austria 496

Belgium 516

France 470

Germany 533

## Average Turnover by Category

Back Zoom-out Lin ?

Home & Garden 25.3K

Books 25.0K

Sports 24.6K

Office Supplies 24.1K

## Average Lead Time by Suppliers

### Top 10 Fastest

Supplier_ID	AvgLeadTime
SUP002	15.9
SUP006	15.8
SUP016	15.7
SUP018	15.7
SUP020	16.8
SUP022	15.9
SUP027	15.8
SUP030	15.7
SUP032	16.6
SUP038	15.9
SUP041	17.3

### Top 10 Lowest

Supplier_ID	AvgLeadTime
SUP003	13.6
SUP009	13.9
SUP025	13.9
SUP031	14.0
SUP042	14.0
SUP044	14.1
SUP045	13.7
SUP046	13.9
SUP049	14.0
SUP050	12.1



View All Product Details via Drill Through



# Supplier Performance & Geographic Insights

Data Updated as on : 18-Mar-25

Stock Overview

Supplier Performance

Geographic Insights

Year

All

Country

All

Stock\_Level

All

Category

All

Product\_Name

All

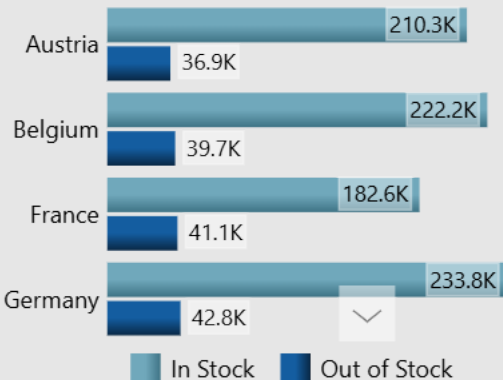
Warehouse\_Lo...

All

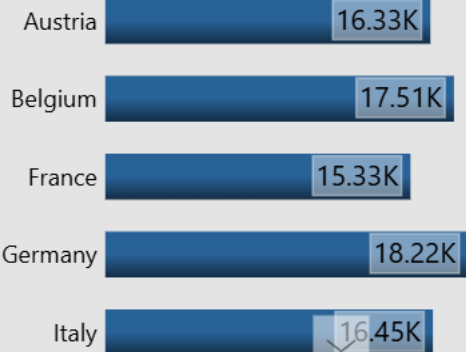
## Avg Lead Time Days by Country



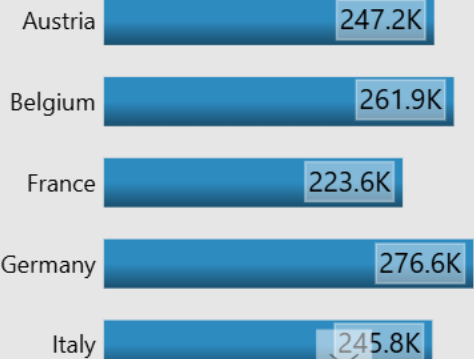
## Stock Status by Country




## Average Turnover by Country



## Total Stock Quantity by Country



## Warehouse Stock Comparison



## Stock by Product Category

